

www.cya.unam.mx/index.php/cya



Contaduría y Administración 63 (4), 2018, 1-19

# Impact of gender on the acceptance of electronic word-of-mouth (eWOM) information in Spain

Impacto del género en la aceptación de la información electrónica de boca en boca (eWOM) en España

Javier A. Sánchez Torres<sup>1\*</sup>, Francisco-Javier Arroyo-Cañada<sup>2</sup>, Maria-Luisa Solé-Moro<sup>2</sup>, Ana Argila-Irurita<sup>2</sup>

> <sup>1</sup>Universidad de Medellín, Colombia <sup>2</sup>Universidad de Barcelona, España

Received 20 February 2017; accepted 04 September 2017 Available online 20 September 2018

# Abstract

The aim of this paper is to analyze the differences between males and females in the acceptance of eWOM information. For this purpose, the Information Acceptance Model (IACM), which addresses the characteristics that are evaluated in the use and attitude towards the use of information and play a role in the purchase decision-making process, as demonstrated in the literature, has been used as a reference. An empirical model, which is expected to be validated from the information collected through an online questionnaire completed by 271 users of social networking sites in Spain, has been used. A structural equation model (SEM) is introduced to calculate the measurement structure of the variables and the relationships between them. This paper provides useful insights into the understanding of the differences in the behaviour of males and females regarding online eWOM, and therefore could imply differentiated online marketing and reputation management activities.

JEL classification: M31, M38, M39.

Keywords: eWOM; Purchase decision; Gender; Information acceptance; Social Networking Sites.

\*Corresponding author.

E-mail address: jasanchez@udem.edu.co (J. A. Sánchez Torres)

http://dx.doi.org/10.22201/fca.24488410e.2018.1428

0186-1042/©2018 Universidad Nacional Autónoma de México, Facultad de Contaduría y Administración. This is an open access article under the CC BY-NC-SA. (https://creativecommons.org/licenses/by-nc-sa/4.0/)

Peer Review under the responsibility of Universidad Nacional Autónoma de México.

#### Resumen

El objetivo de este trabajo es analizar las diferencias entre hombres y mujeres en la aceptación de la información eWOM. Para ello se ha utilizado el Modelo de Aceptación de la Información (IACM), que aborda las características que se evalúan en el uso y actitud hacia el uso de la información y que desempeñan un papel en el proceso de toma de decisiones de compra, como se evidenció en la revisión de la literatura realizada. Se ha utilizado un modelo empírico, que se espera sea validado a partir de la información recogida a través de un cuestionario en línea completado por 271 usuarios de redes sociales en España. Se introduce un modelo de ecuaciones estructurales (SEM) para calcular la estructura de medición de las variables y las relaciones entre ellas. Este documento proporciona información útil sobre la comprensión de las diferencias en el comportamiento de los hombres y las mujeres en relación con eWOM en línea, por lo tanto, podría implicar diferenciado de marketing en línea y las actividades de gestión de la reputación.

#### Códigos JEL: M31, M38, M39.

Palabras clave: EWOM; decisión de compra; género; aceptación de la información; redes sociales.

# Introduction

Internet has allowed consumers to participate in the creation of brand value, since it is a channel where customers can share their opinions about the characteristics of products and services, and about their experiences with the purchase or use of products, information directly related to perceptions about satisfaction and brand loyalty that affects positively or negatively the image and positioning of companies in the market (Oviedo García, Muñoz Expósito, & Castellanos-Verdugo, 2015). This way, the change in the role of customers is oriented towards cooperation, coproduction and co-creation of value, a fact that has generated a high degree of connection among people, allowing them to be permanently informed about the best alternatives for the products and services they want to buy.

In recent years, electronic Word of Mouth (eWOM) has been researched in different areas related to digital marketing (Ba, 2002; Bailey, 2004; C. M. K. Cheung & Thadani, 2012; Cheung, Lee, & Rabjohn, 2008; Hennig-Thurau & Walsh, 2003; Ward & Ostrom, 2006). Hennig-Thurau, Gwinner, Walsh, & Gremler (2004) defined eWOM as 'any positive or negative statement made by potential, actual, or former customers about a product or company, which is made available to a multitude of people and institutions via the Internet'. These interactions are expressed through different mechanisms provided by Social Media, with the following being the most widely researched and developed ones according to Rejón-Guardia, fernandez & Leiva (2013): discussion forums, boycott websites (Hennig-Thurau et al., 2004), news groups, chat rooms, user groups, personal and corporate blogs, general social networking sites, specialist travel and tourism networks, specialist music networks and microblogging sites (Goldsmith & Horowitz, 2006). Social networking sites, such as Facebook, Twitter or Instagram, have become an efficient and popular channel to share consumer-generated content, thus allowing them to interact with each other in a convenient and instantaneous manner (Sánchez-Torres &

3

Arroyo-Cañada, 2016). In this context, eWOM is enhanced with the exchange of information about products and services via the internet, which is considered credible and reliable by consumers (Rejón-Guardia et al., 2013). Additionally, certain differences can be seen in the use made of those opinions by males and females (Chan, Cheung, Shi, & Lee, 2015), and therefore gender is a variable to be considered in the development of online marketing and reputation management strategies.

The aim of this research is to examine the influence of eWOM in the purchase intention of users of social networking sites in Spain and to determine if there is a moderating effect of the variable gender. From the Information Acceptance Model (IACM) proposed by Erkan & Evans (2016), the determining factors of eWOM usefulness and its relationship with purchase intention are examined, taking into account possible differences between males and females.

## **Theoretical background**

## eWOM

The first studies on eWOM were presented by (Wu, Mahajan, & Balasubramanian, 2003) about the motivations of people to participate in the internet with reviews or ratings on products, services or companies and proposed three motivating factors (focus-related utility, consumption utility and approval utility). Hennig-Thurau et al. (2004) extended the motives behind eWOM to eight: venting negative feelings, concern for other consumers, selfenhancement, seeking advice, social benefits, economic incentives, platform assistance and helping the company. In this same line, Goldsmith & Horowitz (2006) posit that eWOM is more relevant than advertising since it is free of the social prejudices inherent to convenience answers, and define eight motives for consumers to use this information (to reduce their risk, because others do it, to secure lower prices, to get information easily, by accident/unplanned, because it is cool, because they are stimulated by off-line inputs such as TV and to get prepurchase). In the last years, the rapid advance of social networking sites, as the leaders within the Social Media environment, has lead to a reorientation of the studies on eWOM information towards the study of its dynamics in this type of networks. Authors such as Chu & Kim (2011) have proposed a set of variables based on the social theory that can have a positive effect on the development of eWOM (homophily, trust, normative influence and informational influence), such as the notion that those individuals with a higher number of social ties can establish contact with a higher number of people, which increases the possibilities of influencing others and, therefore, the strength of ties makes eWOM become a far-reaching tool (Rejón-Guardia et al., 2013). Specifically in social networking sites, eWOM information has proven to have direct effects on brand satisfaction, brand loyalty and brand image (Balaji, Khong, & Chong, 2016). Finally, studies on eWOM emphasize the influence on the final purchase decision for a product, with this having a direct effect on questions such as the perceived value of the product (Gruen, Osmonbekov, & Czaplewski, 2006) and purchase intention (Matute Vallejo, Polo Redondo, & Utrillas Acerete, 2015; Salo & Frank, 2015; Wang, Yu, & Wei, 2012), Nevertheless, the most recent studies examine how the acceptance of eWOM information affects both the attitude and the purchase decision (Matute-Vallejo et al., 2015; Erkan & Evans, 2016).

#### J. A. Sánchez Torres et al. / Contaduría y Administración 63(4), 2018, 1-19 http://dx.doi.org/10.22201/fca.24488410e.2018.1428

# eWOM Information Acceptation Model (IACM) for the purchase

Erkan & Evans (2016) posit that the influence of eWOM on the purchase or repurchase decision requires the sum of two variables: the characteristics of the information and the attitude of consumers that adopt such information. Information from eWOM is found in different formal and informal virtual channels (blogs, social networking sites, forums or virtual communities), and is shared in different ways (reviews on brands, comments, messages between users or simple thoughts) where consumers can provide information to other consumers by means of online consumer reviews of products which can affect the buying decision (Matute-Vallejo et al., 2015). Consumers assess this information to determine its usefulness in the purchase decisionmaking process, repurchase decision-making or to strengthen the loyalty bonds with a brand (Erkan & Evans, 2016). Previous studies have used several models and theories to examine consumers' information acceptance. Regarding eWOM, the firs studies analysed the transfer of basic information between senders and receivers (Bansal & Voyer, 2000). Cheung et al. (2008) pointed out that the influence of the information might change from person to person and that the same content can evoke different notions among receivers. Based on these preliminary studies, and adopting behavioural theories, authors such as Sussman & Siegal (2003) or Shen, Cheung, & Lee (2013), propose to integrate this knowledge with the Dual Process Theory, which posits that people can be affected by a message in two routes, which are central and peripheral. The central route refers to the essence of arguments within the message, while the peripheral route refers to issues which are indirectly related to the essence of the message (Petty & Cacioppo, 1988; Cheung et al., 2008; Shu & Scott, 2014). From these contributions, the Information Acceptance Model (IAM), which is based on the theory of Technology Acceptation Model (TAM) proposed by Davis (1989), was developed. Therefore the model includes four components: argument quality (which represents the central route), source credibility (which represents the peripheral route), information usefulness and information acceptance (Sussman & Siegal, 2003), as illustrated in Figure 1. With this integration, the IAM offers an explanation as to how people are affected by the information on computer mediated communication platforms. IAM models applied to the eWOM are made of three variables (quality of the information, credibility and usefulness of the information), which have direct effects on consumers' information acceptance (Cheung et al., 2008; Chu & Kim, 2011; Shu & Scott, 2014). In particular, Cheung et al. (2008) has applied this model within the online discussion forums context, while it was applied by Chu & Kim (2011) within the social media context.

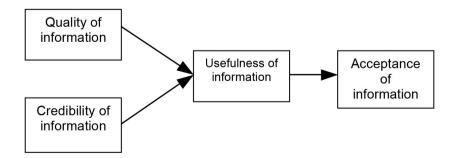


Figure 1. Information acceptance model. Source: Sussman & Siegal (2003).

Nonetheless, although IAM is a commonly used model in eWOM, it only focuses on the characteristics of information. The influence of information, however, should not be limited to the characteristics of information, consumer behaviour towards information should be evaluated together with them, according to the model developed by Erkan & Evans (2016) and to the theoretical framework proposed by Knoll (2016), who add consumers' attitude towards information, as illustrated in Figure 2.

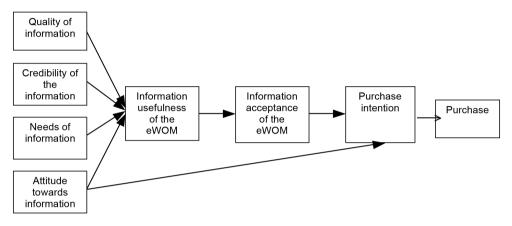


Figure 2. Information aceptance model of the eWOM (IACM). Source: Adapted of Erkan & Evans (2016).

# Information acceptance and purchase intention

Recent studies have shown that there is a significant relationship between the acceptance of eWOM information and the use of such information for the purchase and repurchase of products and services, in social networking sites (Wang et al., 2012), vendor's websites (Matute Vallejo et al., 2015) or social media in general (Erkan & Evans, 2016). This relationship is basically supported by all the technological adoption models applied to electronic purchases therefore (Davis, 1989; Fishbein & Ajzen, 1975; Venkatesh, Morris, Davis, & Davis, 2003; Venkatesh, Thong, Xu, 2012) the following hypothesis is proposed:

H1: Acceptance of eWOM information is positively related to consumers' purchase intention.

# Usefulness and information acceptance

The technology acceptance model (TAM), proposed by Davis (1989), Davis, Bagozzi & Warshaw (1992), and the empirical applications of the model (Cheung et al., 2009; Venkatesh et al., 2003; Venkatesh et al., 2012) posit a positive relationship between the perception of technology usefulness and technology use, which has been validated by Erkan & Evans (2016) and Sussman & Siegal, (2003) for eWOM information from social media and others. Therefore, the following hypothesis is proposed:

H2: Perception of eWOM information usefulness is positively related to acceptance of eWOM information.

# Quality and credibility of eWOM information

Research works such as those carried out by Petty & Cacioppo, (1988), Park et al. (2007) and Lee & Shin (2014) postulate that the quality of online reviews has a positive influence on purchase intention, and consequently the quality of eWOM information can be one of the determinant factors of consumers' purchase intentions as it is proposed by Erkan & Evans (2016). Therefore, the following hypothesis is introduced:

H3: Quality of eWOM information is positively related to usefulness of eWOM information.

According to (Wathen & Burkell, 2002), information credibility is the initial factor in the individuals' persuasion process, and it is a previous factor of the perceived usefulness according to the IAM. Therefore, the following hypothesis is proposed:

H4: Credibility of eWOM information is positively related to usefulness of eWOM information

## Needs of information and attitude towards information

Needs of information is another pillar of information acceptance, with this being the main motivator for eWOM engagement (Sundaram & Hills, 1998). Subsequent studies have used this same notion as "advice seeking" (Hennig-Thurau et al., 2004) and "opinion seeking" (Chu, 2010). The study carried out by Erkan & Evans (2016) added that people who search for information on social media, are more likely to find such information more useful in their purchase decision-making process.

## H5: Needs of eWOM information is positively related to usefulness of eWOM information

Finally, the model proposed integrates the variable attitude towards the use of eWOM information, similarly to studies on purchasing behaviours: theory of reasoned action (Fishbein & Ajzen, 1975), theory of planned behaviour (Ajzen, 1991) and TAM (Davis, et al., 1992). Based on these relationships with intention and purchase, Erkan & Evans (2016) postulate and validate the relationship between attitude towards information and purchase intention for eWOM. Therefore, the attitude of social media users towards eWOM information can have a positive effect on the usefulness of such information and on consumers' purchase intentions (Figure 3). Thus, the following hypotheses are proposed:

H6: Attitude towards eWOM information is positively related to usefulness of eWOM information.

H7: Attitude towards eWOM information is positively related to consumers' purchase intention.

H8: Purchase intention from eWOM information acceptation is positively related to purchase.

## Differences between males and females in the use of internet

The differences by gender in internet usage are based in the online information seeking behaviour of males and females in relation to usefulness. Several studies have shown that males tend to use internet in an utilitarian way, while females are more emotional towards shopping, for example (Alreck & Settle, 2002; Çelik & Yilmaz, 2011; Venkatesh et al., 2012; Arroyo-Cañada & Gil-Lafuente, 2014). For the case of online information, the study conducted by Chiu et al. (2009) concludes that males tend to consider more valuable those activities that provide an enjoyable experience online, such the use of games or videos, while females consider more valuable those activities that allow them to have better personal relationships, such as chat rooms or instant messaging. Therefore, it can be assumed that in the acceptance of eWOM information for the purchase decision-making process, females will tend to attach higher importance to this type of information than males, and therefore the following hypothesis is proposed:

H9: Gender has a moderating effect on the relationships proposed in the integrated model of eWOM information acceptance.

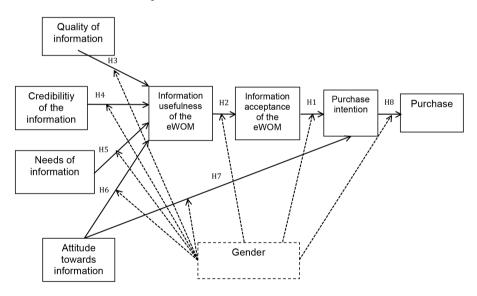


Figure 3. Information Acceptance Model of eWOM in the purchase intention. Source: by authors

## Methodology

#### Measurement tool

In order to contribute to the study into the adaptation of eWOM information in Spain, this research intends to adapt the measurement scales used in the literature. Taking as a reference the scales used in the IACM, a total of 24 items to measure the 8 constructs have been adopted.

Specifically, three items were used for each one of the following constructs: attitude towards information (Park et al., 2007; Erkan & Evans, 2016), quality, need, information usefulness and information acceptance (Prendergast et al., 2010; Chu & Kim, 2011; Erkan & Evans, 2016). For credibility of information, four measurement items were used (Prendergast et al., 2010; Erkan & Evans, 2016), three items for purchase intention and two for purchase, based on the scales used by Park et al. (2007) and Erkan & Evans (2016). The complete measurement scales can be found in Appendix 1.

The information was collected through an online questionnaire with seven-point Likert scale, ranging from 1 (strongly disagree) to 7 (strongly agree), following the guidelines recommended by Churchill & Iacobucci (2004) to effectively measure variables that are not directly observable.

## Sample and data collection

Due to the fact that this is a study on users of social networking sites, the following target population was chosen: males and females from 20 to 40 years old, users of internet and social networking sites in Spain, at least 3 times a week. The data collection method chosen was online survey, for this being an information collection tool that has already been validated in other studies for this type of research (Escobar-Rodríguez & Carvajal-Trujillo, 2014; Agudo-Peregrina, 2014). A total of 279 questionnaires were collected; eight of them contained consistency problems in the answers, and therefore the final sample was made of 271 valid questionnaires collected in the period April-May 2016 (Appendix 2).

## Analysis of the data and results

In order to estimate the structural equation model proposed, a regression analysis of latent variables was carried through the technique of Partial Least Squares (PLS), using the Smartplus PLS program. This multivariate technique to test structural models is recommended in models of novel character and for small samples (Escobar-Rodríguez & Carvajal-Trujillo, 2014; Matute Vallejo et al., 2015).

The data analysis was carried out in three phases: in the first phase the measurement model was tested, in the second phase the validation of the structural model was examined, while the third one analysed, by using a multi-group test, whether there are differences between males and females in the relationships included in the model.

## Validation of the measurement model

The first step is to determine the convergent and discriminant validity of the constructs and the reliability of each item. The convergent validity of each construct is acceptable, since all them have loadings above 0.5 in the convergent validity test (Hair et al., 2014). The individual reliability of each item is measured by the correlations of the loadings of each item versus each variable. In Table 1, it can be verified that the loadings for each indicator are significant (t >1.96), with all them being validated (Table 1). Additionally, in order to test the internal measurement coherence of all the indicators in relation to their corresponding variables, the Dillon-Goldstein's test, known as the composite reliability coefficient, is applied, where all the values are above the minimum acceptable of 0.7 (Gefen et al., 2000). Then the Cronbach's alpha test is applied and all the values above 0.7 are obtained, complying with the minimum values (Churchill & Iacobucci, 2004). Finally, the convergent validity is tested again, taking

into account the variance, that is to say, that there is a similar variance between the indicators and its construct, which implies that the average variance extracted must exceed the cut off-point of 0.5 explained by the indicators (Fornell & Larcker, 1981), as can be seen in Table 2.

The discriminant validity is tested through the comparison between the average variance extracted (AVE) of each variable with the squared correlation between the variables, with all the values obtained for the main diagonal (AVE) exceeding the squared correlations. The matrix shows that each variable relates more intensely to its own items than to the items of the other variables since, the values below the diagonal are smaller than the AVE (Fornell & Larcker, 1981), as shown in Table 3.

Therefore, it can be considered that each variable relates more intensely to its own items than to the items of the other variables (Fornell & Larcker, 1981), as shown in Table 3.

Items loadings and t-values				
Items	Loadings	t-value		
ATI1	0.871	37.869		
ATI2	0.914	77.783		
ATI3	0.858	45.673		
IA1	0.936	104.894		
IA2	0.944	106.877		
IA3	0.946	137.074		
IC1	0.770	23.177		
IC2	0.842	30.205		
IC3	0.890	65.209		
IC4	0.839	34.436		
IQ1	0.849	27.917		
IQ2	0.885	38.673		
IQ3	0.821	32.229		
IU1	0.918	88.468		
IU2	0.938	106.224		
IU3	0.905	62.762		
NOI1	0.848	28.113		
NOI2	0.903	66.973		
NOI3	0.734	14.966		
P1	0.902	66.320		
P2	0.902	56.856		
P3	0.848	37.702		
PI1	0.875	45.891		
PI2	0.852	36.158		
PI3	0.857	43.276		

Table 1 Items loadings and t-values

Source: by author

Table 2
Convergent validity of the variables

Variables	Cronbach's Alpha	Composite reliability	Average Variance Extracted (AVE)
ATI	0.856	0.912	0.776
IA	0.937	0.959	0.887
IC	0.856	0.903	0.699
IQ	0.812	0.888	0.726
IU	0.910	0.943	0.847
NOI	0.775	0.870	0.692
Р	0.861	0.915	0.782
PI	0.826	0.896	0.742

Source: by authors

Table 3 Discriminant validity of the variables

Discriminant	valuaty of the	e variables						
	ATI	IA	IC	IQ	IU	NOI	Р	PI
ATI	0.881							
IA	0.617	0.942						
IC	0.421	0.485	0.836					
IQ	0.375	0.383	0.670	0.852				
IU	0.594	0.836	0.479	0.415	0.921			
NOI	0.639	0.525	0.477	0.392	0.558	0.832		
Р	0.536	0.616	0.440	0.406	0.564	0.455	0.884	
PI	0.558	0.643	0.527	0.492	0.634	0.553	0.749	0.861

Source: by authors

# Validation of the structural model

Following with the structural model, a resampling is carried out by the bootstrapping technique, using 1,000 sub-samples extracted from the same research data in order to perform a significance contrast of the parameters included in the model, on the basis that the model has fulfilled its predictive power since the R-square values exceed 0.1 (Hair et al., 2014). The results from the bootstrapping test support the relationships proposed, with all hypotheses being significant, except for the relationship between the variable quality of information and usefulness of information. Therefore all hypotheses are supported, except for hypothesis H3, which is not significant, as can be seen in table 4 and figure 4.

Hipotheses	Effect	Original Sample	R square	Standard Deviation	T Statistics	P Values
H3	IQ -> IU	0.083 (N.S.)		0.064	1.292	0.197
H4	IC -> IU	0.171*	IU=0,447	0.063	2.714	0.007
H5	NOI -> IU	0.220*	IA=0.70	0.059	3.702	0.000
H6	ATI -> IU	0.350*	,	0.059	5.929	0.000
H2	$IU \rightarrow IA$	0.836*	PI=0,456	0.021	40.656	0.000
H1	IA -> PI	0.482*	P=0,661	0.071	6.744	0.000
H7	ATI -> PI	0.261*		0.084	3.094	0.002
H8	PI -> P	0.749*		0.033	22.371	0.000

 Table 4

 Summary of the structural validity of the model

\*p<0.05; N.S. = no significant Source: by Author

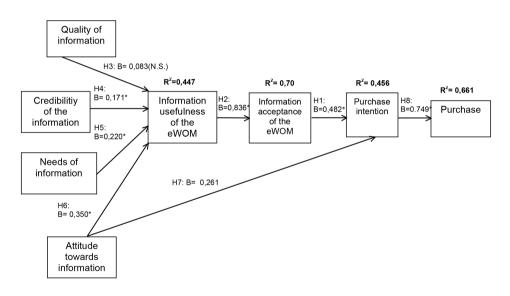


Figure 4. Validated model without the moderator effect of gender \*p<0.05; N.S.= No significant Source: by authors

# Multigroup Analysis of the moderating effect of the variable gender

Finally, in order to confirm hypothesis H9, a multigroup analysis (EMG) is conducted by examining the possible differences in the eWOM information acceptance model between males and females. The results demonstrate that there are significant differences in three of the relationships. The first one, in the relationship between need of information and information usefulness, based based on hypothesis H5, with B=0.260 for females and B=0.155 for females. The second one, in the relationship between credibility of information and information usefulness, based based on hypothesis H4, with B=0.140 for females and B=0.227 for males (Figure 6). In the third relationship with significant differences, between attitude towards information and purchase intention, based on hypothesis H7, the level of affectation for males is higher, with B=0.303 versus B=0.221 for females (Figure 5-6). In the light of these results, the moderating effect can be supported for at least these three relationships of the model proposed (Table 5-6).

Hypotheses	Effect	Original Sample	R square	Standard Deviation	T Statistics	P Values
H6	ATI -> IU	0.369*		0.073	5.080	0.000
H7	ATI -> PI	0.231*		0.108	2.143	0.032
H1	IA -> PI	0.493*	PI=0,421	0.085	5.770	0.000
H4	IC -> IU	0.140*	IA= 0.72	0.079	1.983	0.075
H3	IQ -> IU	0.100 *	IA= 0,72	0.078	1.903	0.096
H2	$IU \rightarrow IA$	0.826*	IU= 0,44	0.031	26.939	0.000
H5	NOI -> IU	0.260*	P=0,651	0.070	3.714	0.000
H8	PI -> P	0.762*		0.041	18.612	0.000

Table 5 Summary of the structural validity of the model (Women).

\*p<0.05

Source: by authors

Table 6
Summary of the structural validity of the model (Men).

Hypotheses	Effect	Original Sample	R square	Standard Deviation	T Statistics	P Values
H6	ATI -> IU	0.338*		0.117	2.878	0.004
H7	ATI -> PI	0.303*		0.117	2.584	0.010
H1	IA -> PI	0.468*	PI= 0,391	0.119	3.951	0.000
H4	IC -> IU	0.227*	IA=0.69	0.100	2.257	0.024
H3	$IQ \rightarrow IU$	0.055 (N.S.)	IA= 0,09	0.104	0.529	0.597
H2	$IU \rightarrow IA$	0.852*	IU= 0,48	0.031	27.858	0.000
H5	NOI -> IU	0.155 (N.S.)	P=0,64	0.123	1.262	0.207
H8	PI -> P	0.727*		0.059	12.230	0.000

\*p<0,05; N.S. = no significant.

Source: by authors

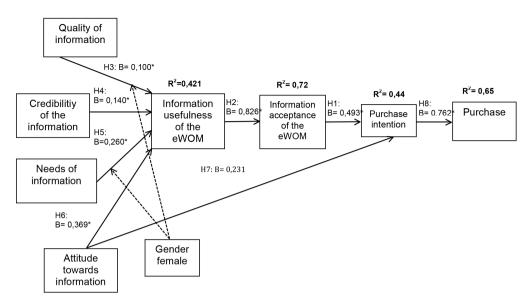


Figure 5. Validated model with the moderator effect of gender (Women). p<0.05

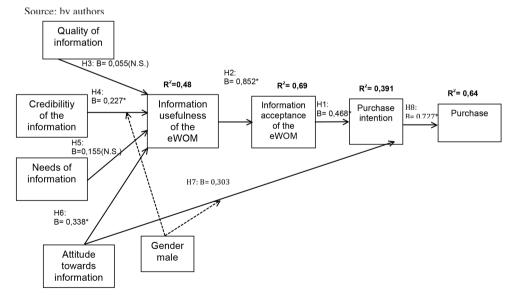


Figure 6. Validated model with the moderator effect of gender (Men). \*p<0.05; N.S.= No significant Source: by authors

## Discussion

The results obtained in the validation process for the structural model over the total sample reveal that the acceptance of eWOM information is positively related to the consumers' purchase intention, thus demonstrating that eWOM has an impact on consumers' decisions in the purchase decision-making process. The positive impact of purchase intention on the final purchase, based on the acceptance of eWOM information, makes the marketing strategies become relevant on the precedents of purchase intention related to the eWOM present in social networking sites. In that same sense, the positive direct impact of the attitude towards the information on the purchase intention stands out, as well as indirectly through the usefulness of the information, the main precedent of information acceptance. Regarding the remaining precedents of the perception of information usefulness, positive influences of the credibility and need of information have been observed.

Contrary to the results obtained by Erkan & Evans (2016), no empirical evidence of the impact of quality of information on the perceived usefulness has been observed, since the information from social networking sites has been treated as generic in this research. Nevertheless, it is possible that a study where users are asked to assess more specific information, or with a more specific purpose of the use of the information, can obtain different results in that relationship. In general terms, users adopt eWOM information from social networking sites to use it in the purchase decision-making process.

Regarding the moderating effect of the variable gender, significant differences were found between males and females in the acceptance of eWOM information and purchase behaviour. In the light of the results, the moderating effect of gender can be supported, particularly in factors preceding the perception of information usefulness. Thus, for instance, females give more value to quality and need of eWOM information, in line with previous studies on the use of social networking sites (Chiu et al., 2009; Chiu et al., 2014). For males, credibility of the information is more relevant in their perception of the eWOM information usefulness. This way, the inclusion of actions aimed at improving the information credibility through the use of sources that are close to the users or opinion leaders in the online marketing strategy would be advisable. On the other hand, the impact of the attitude towards information on the purchase intention is also higher, and therefore the marketing strategies developed by e-commerce managers should be aimed at stimulating a positive predisposition towards the information coming from social networking sites, through the development of actions aimed at adding extra reliability and usefulness to the information and leading to use habits among users.

## **Conclusions and future research lines**

The aim of this research is to examine, through the use of the Information Acceptance Model (IACM), the impact of eWOM information on the purchase intention of users of social networking sites in Spain, and to differentiate the results between males and females in order to measure the moderating effect of the variable gender on the relationship structure included in the model proposed. The model has been validated through an empirical study with a sample of 271 users of social networking sites in Spain, which supports the integral model proposed by Erkan & Evans (2016) for the Spanish market, taking as a reference social networking sites only and not social media as a whole. Therefore, the joint use of the characteristics of

information and of the attitude towards information in an integrated model is useful for the study of information acceptance and purchase intention.

The results have revealed different theoretical and managerial implications, with the main contribution of this research being the differences provoked by gender in the incidence relationships of the characteristics of information and the attitude towards it on both information acceptance and purchase intention. Spanish buyers with a predisposition towards the use of eWOM information from social networking sites, that they consider necessary and credible, will have a perception of usefulness that will make them adopt such information to be used in their purchase decision-making process. These results are consistent with other studies on eWOM: for social media (Erkan & Evans, 2016) and for online review sites (Matute Vallejo et al., 2015). Likewise, users consider valuable the information about products they can get through social networking sites in the way of opinions, recommendations, reviews or advices. Companies must make the recommendations and / or comments that are published in all the formal and informal communication mechanisms on the internet to which their clients access; since the positive and negative evaluations can help them to solve the possible problems that can be generated by these, especially when their influence public are women.

Finally, we propose to continue the research line of eWOM information acceptance and use in the purchase behaviour by introducing new variables in the analysis, such as the precedents of users' attitude towards information or the determinants of the perceived information quality. Additionally, a study about the impact of extrinsic elements, related to online marketing strategies, on the acceptance of information could be considered. Thus, for instance, a study to examine the potential effects of incentives for recommendations on the credibility of the information provided by social networking sites could be considered. Therefore, we think that it is interesting to develop new models that integrate more variables which could explain the process of information acceptance better in the future.

# Appendix 1

Questionnaire

Measurement scales for the variables in the model

#### **Quality of information**

The information about products which are shared by my friends in social networking sites...

IQ1- I think they are understandable.

IQ2- I think they are clear.

IQ3- In general, I think the quality of them is high.

## **Credibility of information**

The information about products which are shared by my friends in social networking sites...

IC1- I think they are convincing.

IC2- I think they are strong.

IC3- I think they are credible.

IC4- I think they are accurate.

## Needs of information

The information about products which are shared by my friends in social networking sites... NOI1- I like to apply them when I consider new products.

NOI2- to assess them, if I have little experience with a product, and they have already tried it. NOI3- to consult them when I need to know more about a product they have already used.

#### Attitude towards information

The information about products which are shared by my friends in social networking sites...

ATI1- I always read them when I buy a product.

ATI2- They are helpful for my decision making when I buy a product.

ATI3- They make me confident in purchasing product.

#### **Usefulness of information**

The information about products which are shared by my friends in social networking sites...

IU1- I think they are generally useful.

IU2- I think they provide valuable information.

IU3- I can use them for my own benefit.

#### Acceptance of information

The information about products which are shared by my friends in social networking sites...

IA1- make easier for me to make purchase decision.

IA2- enhance my effectiveness in making purchase decision.

IA3- allow me to make more informed decisions about the product purchase.

Purchase intention

After considering information about a product of interest to me, which are shared by my friends in social networking sites...

PI1- It is very likely that I will buy any of those products.

PI2- I will buy any of those products the next time I need a product.

PI3- I will recommend those products to my friends in the same way.

#### Purchase

- C1- I have ever bought a product recommended by my friends in social networking sites.
- C2- I take into account for my purchases the comments made by my friends in social networking sites.

Source: Own production from Erkan & Evans (2016).

# Appendix 2

Demographic profile	
Gender: Men 48% Women 52%	Age: 18-34 years 90% 35-44 years 5% 45-55 years 5%

Sample characteristics

## References

- Agudo Peregrina, Á. F. (2014). Análisis de los factores de adopción de comercio electrónico en segmentos de consumidores finales. aplicación al caso español. Universidad Politecnica de Madrid. España. https://doi.org/10.20868/upm.thesis.29489
- Ajzen, I. (1991). The theory of planned behavior. Organizational Behavior and Human Decision Processes, 50(2), 179–211. https://doi.org/10.1016/0749-5978(91)90020-t
- Alreck, P., & Settle, R. (2002). The hurried consumer: Time-saving perceptions of Internet and catalogue shopping. *Journal of Database Marketing*, 10, 25–35. https://doi.org/10.1057/palgrave.jdm.3240091
- Arroyo-Cañada, F.-J., & Gil-lafuente, J. (2014). Análisis de la incidencia del género en la actitud hacia el uso del t-commerce mediante la comparación de modelos estructurales. *Revista Electrónica de Comunicaciones Y Trabajos de ASEPUMA*, 24, 39–51. https://doi.org/10.24309/recta
- Ba, S. P. A. (2002). Evidence of the effect of trust building technology in electronic ... MIS Quarterly, 26(3), 243–268. https://doi.org/10.2307/4132332
- Bailey, A. A. (2004). Thiscompanysucks.com: the use of the Internet in negative consumer to consumer articulations. *Journal of Marketing Communications*, 10(3), 169–182. https://doi.org/10.1080/1352726042000186634
- Balaji, M. S., Khong, K. W., & Chong, A. Y. L. (2016). Determinants of negative word-of-mouth communication using social networking sites. *Information & Management*, 53(4), 528–540. https://doi.org/10.1016/j.im.2015.12.002
- Bansal, H. S., & Voyer, P. a. (2000). Word-of-Mouth Processes within a Services Purchase Decision Context. Journal of Service Research, 3(2), 166–177. https://doi.org/10.1177/109467050032005
- Çelik, H. E., & Yilmaz, V., (2011). Extending The Technology Acceptance Model For Acceptance Of E-Shopping By Consumers In Turkey. *Journal of Electronic Commerce Research*, 12(2), 152–164. Disponible en: http:// search.proquest.com/docview/872187200?accountid=27292%5Cnhttp://www.scopus.com/inward/record.url?eid=2-s2.0-84884329240&partnerID=tZOtx3y1. consultado en: 01/06/2016
- Chan, T. K. H., Cheung, C. M. K., Shi, N., & Lee, M. K. O. (2015). Gender differences in satisfaction with Facebook users. *Industrial Management & Data Systems*, 115(1), 182. https://doi.org/10.1108/imds-08-2014-0234
- Cheung, C. M. K., & Thadani, D. R. (2012). The impact of electronic word-of-mouth communication: A literature analysis and integrative model. *Decision Support Systems*, 54(1), 461–470. https://doi.org/10.1016/j.dss.2012.06.008
- Cheung, C. M., Lee, M. K., & Rabjohn, N. (2008). The impact of electronic word-of-mouth The acceptance of online opinions in online customer communities. *Internet Research*, 18(3), 229–247. https://doi.org/10.1108/10662240810883290
- Chiu, C.-M., Chang, C.-C., Cheng, H.-L., & Fang, Y.-H. (2009). Determinants of customer repurchase intention in online shopping. *Online Information Review*, 33(4), 761–784. https://doi.org/10.1108/14684520910985710
- Chiu, C. M., Wang, E. T. G., Fang, Y. H., & Huang, H. Y. (2014). Understanding customers' repeat purchase intentions in B2C e-commerce: The roles of utilitarian value, hedonic value and perceived risk. *Information Systems Journal*, 24(1), 85–114. https://doi.org/10.1111/j.1365-2575.2012.00407.x
- Chu, S.-C. (2010). Determinants of consumer engagement in electronic word-of-mouth in social networking sites. Dissertation Abstracts International Section A: Humanities and Social Sciences. https://doi.org/10.2501/ija-30-1-047-075

- Chu, S. C., & Kim, Y. (2011). Determinants of consumer engagement in electronic Word-Of-Mouth (eWOM) in social networking sites. *International Journal of Advertising*, 30(1). http://doi.org/10.2501/IJA-30-1-047-075
- Churchill, G. A., & Iacobucci, D. (2004). Marketing Research: Methodological Foundations. Structural Equation Modeling (Vol. 4. Aufl.). Disponible en: http://books.google.com/books?id=AESy0VZNv98C&pgis=1. Consultado: 01/06/2016
- Davis, F. D. (1989). Perceived Usefulness, Perceived Ease of Use, and User Acceptance of Information Technology. MIS Quarterly, 13(3), 319. https://doi.org/10.2307/249008
- Davis, F. D., Bagozzi, R. P., & Warshaw, P. R. (1992). Extrinsic and Intrinsic Motivation to Use Computers in the Workplace' FRED D. DAVIS. *Business*, 22, 1111–1132. https://doi.org/10.1111/j.1559-1816.1992.tb00945.x
- Erkan, I., & Evans, C. (2016). The influence of eWOM in social media on consumers' purchase intentions: An extended approach to information acceptance. *Computers in Human Behavior*, 61, 47–55. https://doi.org/10.1016/j. chb.2016.03.003
- Escobar-Rodríguez, T., & Carvajal-Trujillo, E. (2014). Online purchasing tickets for low cost carriers: An application of the unified theory of acceptance and use of technology (UTAUT) model. *Tourism Management*, 43, 70–88. https://doi.org/10.1016/j.tourman.2014.01.017
- Fishbein, M., & Ajzen, I. (1975). Belief, Attitude, Intention, and Behavior: An Introduction to Theory and Research. *Reading*, MA: Addison-Wesley.
- Fornell, C., & Larcker, D. F. (1981). Evaluating Structural Equation Models with Unobservable Variables and Measurement Error. *Journal of Marketing Research*, 18(1), 39. https://doi.org/10.2307/3151312
- Gefen, D., Straub, D. W., & Boudreau, M.-C. (2000). Structural Equation Modeling and Regression : Guidelines for Research Practice. *Communications of the Association for Information Systems*, 4(October), 7. https://doi. org/10.4018/978-1-59140-144-5.ch002
- Goldsmith, R. R. E., & Horowitz, D. (2006). Measuring Motivations for Online Opinion Seeking. Journal of Interactive Advertising, 6(2), 2–14. https://doi.org/10.1080/15252019.2006.10722114
- Gruen, T. W., Osmonbekov, T., & Czaplewski, A. J. (2006). eWOM: The impact of customer-to-customer online know-how exchange on customer value and loyalty. *Journal of Business Research*, 59(4), 449–456. https://doi. org/10.1016/j.jbusres.2005.10.004
- Hair, J. F. J., Hult, G. T. M., Ringle, C., & Sarstedt, M. (2014). A Primer on Partial Least Squares Structural Equation Modeling (PLS-SEM). Long Range Planning (Vol. 46).
- Hennig-Thurau, T., Gwinner, K. P., Walsh, G., & Gremler, D. D. (2004). Electronic word-of-mouth via consumer-opinion platforms: What motivates consumers to articulate themselves on the Internet? *Journal of Interactive Marketing*, 18(1), 38–52. https://doi.org/10.1002/dir.10073
- Hennig-Thurau, T., & Walsh, G. (2003). Electronic Word-of-Mouth: Motives for and Consequences of Reading Customer Articulations on the Internet. *Journal of Electronic Commerce*, 8(2), 51–74. https://doi.org/10.1080/10864 415.2003.11044293
- Knoll, J. (2015). Advertising in social media: a review of empirical evidence. International Journal of Advertising, 0(0), 1–35. https://doi.org/10.1080/02650487.2015.1021898
- Matute Vallejo, J., Polo Redondo, Y., & Utrillas Acerete, A. (2015). Las características del boca-oído electrónico y su influencia en la intención de recompra online. *Revista Europea de Direccion Y Economia de La Empresa*, 24(2), 61–75. https://doi.org/10.1016/j.redee.2015.03.002
- Melorose, J., Perroy, R., & Careas, S. (2013). Estratégias de distribución y comportamiento de compra multicanal: Tendencias y oportunidades para que fabricante y distribuidor rentabilicen sus decisiones de marketing. (Kr. Ediciones, Ed.)Statewide Agricultural Land Use Baseline 2015 (Universida, Vol. 1). Oviedo, España.
- Oviedo García, M. de los Á., Muñoz Expósito, M., & Castellanos-Verdugo, M. (2015). La expansión de las redes sociales. Un reto para la gestión de marketing. *Contabilidad Y Negocios: Revista Del Departamento Académico de Ciencias Administrativas*, 10(20), 59–69. Retrieved from https://dialnet.unirioja.es/descarga/articulo/5399422. pdf%5Cnhttps://dialnet.unirioja.es/servlet/extart?codigo=5399422
- Park, D.-H., Lee, J., & Han, I. (2007). The Effect of On-Line Consumer Reviews on Consumer Purchasing Intention: The Moderating Role of Involvement. *International Journal of Electronic Commerce*, 11(4), 125–148. https://doi. org/10.2753/jec1086-4415110405

- Petty, R. E., & Cacioppo, J. T. (1988). Communication and Persuasion: Central and Peripheral Routes to Persuasion. *The Public Opinion Quarterly*, 52(2), 262–265. https://doi.org/10.2307/1422805
- Prendergast, G., Ko, D., & Yuen, S. Y. V. (2010). Online word of mouth and consumer purchase intentions. *Internatio-nal Journal of Advertising*, 29(5), 2. https://doi.org/10.2501/s0265048710201427
- Salo, M., & Frank, L. (2015). User behaviours after critical mobile application incidents: the relationship with situational context. *Information Systems Journal*, 25, n/a-n/a. https://doi.org/10.1111/isj.12081
- Sánchez-Torres, J. A., & Arroyo-Cañada, F. X. (2016). Diferencias de la adopción del comercio electrónico entre países. Suma de Negocios, 7(16), 141–150. https://doi.org/10.1016/j.sumneg.2016.02.008
- Shen, X. L., Cheung, C. M. K., & Lee, M. K. O. (2013). What leads students to adopt information from Wikipedia? An empirical investigation into the role of trust and information usefulness. *British Journal of Educational Technolo*gy, 44(3), 502–517. https://doi.org/10.1111/j.1467-8535.2012.01335.x
- Shu, M. (Lavender), & Scott, N. (2014). Influence of Social Media on Chinese Students' Choice of an Overseas Study Destination: An Information Acceptance Model Perspective. *Journal of Travel & Tourism Marketing*, 31(2), 286–302. https://doi.org/10.1080/10548408.2014.873318
- Sundaram, D. S., & Hills, B. (1998). Word-of-Mouth Communications : A Motivational Analysis. Advances in Consumer Research, 25 (1), 527–531. Disponible en: http://acrwebsite.org/volumes/8208/volumes/v25/NA-25. Consultado: 01/30/2106
- Sussman, S. W., & Siegal, W. S. (2003). Informational influence in organizations: An integrated approach to knowledge acceptance. *Information Systems Research*, 14(1), 47–65. https://doi.org/10.1287/isre.14.1.47.14767
- Venkatesh, V., Thong, James. Y., Xu, X. (2012). Consumer Acceptance and Use of Information Technology: Extending the Unified Theory of Acceptance and Use of Technology. *MIS Quarterly*, 36 (1), 157-178. Disponible en: http:// hdl.handle.net/10397/12341. Consultado: 01/06/2016
- Venkatesh, V., Morris, M., Davis, G., & Davis, F. (2003). User Acceptance of information Technology: Toward a Unified View. MIS Quarterly, 27(3), 425–478. https://doi.org/10.2307/30036540
- Wang, X., Yu, C., & Wei, Y. (2012). Social Media Peer Communication and Impacts on Purchase Intentions: A Consumer Socialization Framework. *Journal of Interactive Marketing*, 26(4), 198–208. https://doi.org/10.1016/j.intmar.2011.11.004
- War, J. C., & Ostrom, A. L. (2006). Complaining to the Masses: The Role of Protest Framing in Customer-Created Complaint Web Sites. *Journal of Consumer Research*, 33(2), 220–230. https://doi.org/10.1086/506303
- Wathen, C. N., & Burkell, J. (2002). Believe it or not: Factors influencing credibility on the Web. Journal of the American Society for Information Science and Technology, 53(2), 134–144. https://doi.org/10.1002/asi.10016
- Wu, F., Mahajan, V., & Balasubramanian, S. (2003). An Analysis of E-Business Acceptance and its Impact on Business Performance. *Journal of the Academy of Marketing Science*, 31(April), 425–447. https://doi. org/10.1177/0092070303255379