

Study of the $D_{sJ}^*(2317)^+$ and $D_{sJ}(2460)^+$ mesons in inclusive $c\bar{c}$ production near $\sqrt{s} = 10.6$ GeV

B. Aubert,¹ R. Barate,¹ M. Bona,¹ D. Boutigny,¹ F. Couderc,¹ Y. Karyotakis,¹ J. P. Lees,¹ V. Poireau,¹ V. Tisserand,¹ A. Zghiche,¹ E. Grauges,² A. Palano,³ M. Pappagallo,³ J. C. Chen,⁴ N. D. Qi,⁴ G. Rong,⁴ P. Wang,⁴ Y. S. Zhu,⁴ G. Eigen,⁵ I. Ofte,⁵ B. Stugu,⁵ G. S. Abrams,⁶ M. Battaglia,⁶ D. N. Brown,⁶ J. Button-Shafer,⁶ R. N. Cahn,⁶ E. Charles,⁶ C. T. Day,⁶ M. S. Gill,⁶ Y. Groyzman,⁶ R. G. Jacobsen,⁶ J. A. Kadyk,⁶ L. T. Kerth,⁶ Yu. G. Kolomensky,⁶ G. Kukartsev,⁶ G. Lynch,⁶ L. M. Mir,⁶ P. J. Oddone,⁶ T. J. Orimoto,⁶ M. Pripstein,⁶ N. A. Roe,⁶ M. T. Ronan,⁶ W. A. Wenzel,⁶ M. Barrett,⁷ K. E. Ford,⁷ T. J. Harrison,⁷ A. J. Hart,⁷ C. M. Hawkes,⁷ S. E. Morgan,⁷ A. T. Watson,⁷ K. Goetzen,⁸ T. Held,⁸ H. Koch,⁸ B. Lewandowski,⁸ M. Pelizaeus,⁸ K. Peters,⁸ T. Schroeder,⁸ M. Steinke,⁸ J. T. Boyd,⁹ J. P. Burke,⁹ W. N. Cottingham,⁹ D. Walker,⁹ T. Cuhadar-Donszelmann,¹⁰ B. G. Fulsom,¹⁰ C. Hearty,¹⁰ N. S. Knecht,¹⁰ T. S. Mattison,¹⁰ J. A. McKenna,¹⁰ A. Khan,¹¹ P. Kyberd,¹¹ M. Saleem,¹¹ L. Teodorescu,¹¹ V. E. Blinov,¹² A. D. Bukin,¹² V. P. Druzhinin,¹² V. B. Golubev,¹² A. P. Onuchin,¹² S. I. Serednyakov,¹² Yu. I. Skovpen,¹² E. P. Solodov,¹² K. Yu. Todyshev,¹² D. S. Best,¹³ M. Bondioli,¹³ M. Bruinsma,¹³ M. Chao,¹³ S. Curry,¹³ I. Eschrich,¹³ D. Kirkby,¹³ A. J. Lankford,¹³ P. Lund,¹³ M. Mandelkern,¹³ R. K. Mommsen,¹³ W. Roethel,¹³ D. P. Stoker,¹³ S. Abachi,¹⁴ C. Buchanan,¹⁴ S. D. Foulkes,¹⁵ J. W. Gary,¹⁵ O. Long,¹⁵ B. C. Shen,¹⁵ K. Wang,¹⁵ L. Zhang,¹⁵ H. K. Hadavand,¹⁶ E. J. Hill,¹⁶ H. P. Paar,¹⁶ S. Rahatlou,¹⁶ V. Sharma,¹⁶ J. W. Berryhill,¹⁷ C. Campagnari,¹⁷ A. Cunha,¹⁷ B. Dahmes,¹⁷ T. M. Hong,¹⁷ D. Kovalskyi,¹⁷ J. D. Richman,¹⁷ T. W. Beck,¹⁸ A. M. Eisner,¹⁸ C. J. Flacco,¹⁸ C. A. Heusch,¹⁸ J. Kroseberg,¹⁸ W. S. Lockman,¹⁸ G. Nesom,¹⁸ T. Schalk,¹⁸ B. A. Schumm,¹⁸ A. Seiden,¹⁸ P. Spradlin,¹⁸ D. C. Williams,¹⁸ M. G. Wilson,¹⁸ J. Albert,¹⁹ E. Chen,¹⁹ A. Dvoretiskii,¹⁹ D. G. Hitlin,¹⁹ I. Narsky,¹⁹ T. Piatenko,¹⁹ F. C. Porter,¹⁹ A. Ryd,¹⁹ A. Samuel,¹⁹ R. Andreassen,²⁰ G. Mancinelli,²⁰ B. T. Meadows,²⁰ M. D. Sokoloff,²⁰ F. Blanc,²¹ P. C. Bloom,²¹ S. Chen,²¹ W. T. Ford,²¹ J. F. Hirschauer,²¹ A. Kreisel,²¹ U. Nauenberg,²¹ A. Olivas,²¹ W. O. Ruddick,²¹ J. G. Smith,²¹ K. A. Ulmer,²¹ S. R. Wagner,²¹ J. Zhang,²¹ A. Chen,²² E. A. Eckhart,²² A. Soffer,²² W. H. Toki,²² R. J. Wilson,²² F. Winklmeier,²² Q. Zeng,²² D. D. Altenburg,²³ E. Feltresi,²³ A. Hauke,²³ H. Jasper,²³ B. Spaan,²³ T. Brandt,²⁴ V. Klose,²⁴ H. M. Lacker,²⁴ W. F. Mader,²⁴ R. Nogowski,²⁴ A. Petzold,²⁴ J. Schubert,²⁴ K. R. Schubert,²⁴ R. Schwierz,²⁴ J. E. Sundermann,²⁴ A. Volk,²⁴ D. Bernard,²⁵ G. R. Bonneaud,²⁵ P. Grenier,^{25,*} E. Latour,²⁵ Ch. Thiebaux,²⁵ M. Verderi,²⁵ D. J. Bard,²⁶ P. J. Clark,²⁶ W. Gradl,²⁶ F. Muheim,²⁶ S. Playfer,²⁶ A. I. Robertson,²⁶ Y. Xie,²⁶ M. Andreotti,²⁷ D. Bettoni,²⁷ C. Bozzi,²⁷ R. Calabrese,²⁷ G. Cibinetto,²⁷ E. Luppi,²⁷ M. Negrini,²⁷ A. Petrella,²⁷ L. Piemontese,²⁷ E. Prencipe,²⁷ F. Anulli,²⁸ R. Baldini-Feroli,²⁸ A. Calcaterra,²⁸ R. de Sangro,²⁸ G. Finocchiaro,²⁸ S. Pacetti,²⁸ P. Patteri,²⁸ I. M. Peruzzi,^{28,†} M. Piccolo,²⁸ M. Rama,²⁸ A. Zallo,²⁸ A. Buzzo,²⁹ R. Capra,²⁹ R. Contri,²⁹ M. Lo Vetere,²⁹ M. M. Macri,²⁹ M. R. Monge,²⁹ S. Passaggio,²⁹ C. Patrignani,²⁹ E. Robutti,²⁹ A. Santroni,²⁹ S. Tosi,²⁹ G. Brandenburg,³⁰ K. S. Chaisanguanthum,³⁰ M. Morii,³⁰ J. Wu,³⁰ R. S. Dubitzky,³¹ J. Marks,³¹ S. Schenk,³¹ U. Uwer,³¹ W. Bhimji,³² D. A. Bowerman,³² P. D. Dauncey,³² U. Egede,³² R. L. Flack,³² J. R. Gaillard,³² J. A. Nash,³² M. B. Nikolich,³² W. Panduro Vazquez,³² X. Chai,³³ M. J. Charles,³³ U. Mallik,³³ N. T. Meyer,³³ V. Ziegler,³³ J. Cochran,³⁴ H. B. Crawley,³⁴ L. Dong,³⁴ V. Eyges,³⁴ W. T. Meyer,³⁴ S. Prell,³⁴ E. I. Rosenberg,³⁴ A. E. Rubin,³⁴ A. V. Gritsan,³⁵ M. Fritsch,³⁶ G. Schott,³⁶ N. Arnaud,³⁷ M. Davier,³⁷ G. Grosdidier,³⁷ A. Höcker,³⁷ F. Le Diberder,³⁷ V. Lepeltier,³⁷ A. M. Lutz,³⁷ A. Oyanguren,³⁷ S. Pruvot,³⁷ S. Rodier,³⁷ P. Roudeau,³⁷ M. H. Schune,³⁷ A. Stocchi,³⁷ W. F. Wang,³⁷ G. Wormser,³⁷ C. H. Cheng,³⁸ D. J. Lange,³⁸ D. M. Wright,³⁸ C. A. Chavez,³⁹ I. J. Forster,³⁹ J. R. Fry,³⁹ E. Gabathuler,³⁹ R. Gamet,³⁹ K. A. George,³⁹ D. E. Hutchcroft,³⁹ D. J. Payne,³⁹ K. C. Schofield,³⁹ C. Touramanis,³⁹ A. J. Bevan,⁴⁰ F. Di Lodovico,⁴⁰ W. Menges,⁴⁰ R. Sacco,⁴⁰ C. L. Brown,⁴¹ G. Cowan,⁴¹ H. U. Flaecher,⁴¹ D. A. Hopkins,⁴¹ P. S. Jackson,⁴¹ T. R. McMahon,⁴¹ S. Ricciardi,⁴¹ F. Salvatore,⁴¹ D. N. Brown,⁴² C. L. Davis,⁴² J. Allison,⁴³ N. R. Barlow,⁴³ R. J. Barlow,⁴³ Y. M. Chia,⁴³ C. L. Edgar,⁴³ M. P. Kelly,⁴³ G. D. Lafferty,⁴³ M. T. Naisbit,⁴³ J. C. Williams,⁴³ J. I. Yi,⁴³ C. Chen,⁴⁴ W. D. Hulsbergen,⁴⁴ A. Jawahery,⁴⁴ C. K. Lae,⁴⁴ D. A. Roberts,⁴⁴ G. Simi,⁴⁴ G. Blaylock,⁴⁵ C. Dallapiccola,⁴⁵ S. S. Hertzbach,⁴⁵ X. Li,⁴⁵ T. B. Moore,⁴⁵ S. Saremi,⁴⁵ H. Staengle,⁴⁵ S. Y. Willocq,⁴⁵ R. Cowan,⁴⁶ K. Koeneke,⁴⁶ G. Sciolla,⁴⁶ S. J. Sekula,⁴⁶ M. Spitznagel,⁴⁶ F. Taylor,⁴⁶ R. K. Yamamoto,⁴⁶ H. Kim,⁴⁷ P. M. Patel,⁴⁷ C. T. Potter,⁴⁷ S. H. Robertson,⁴⁷ A. Lazzaro,⁴⁸ V. Lombardo,⁴⁸ F. Palombo,⁴⁸ J. M. Bauer,⁴⁹ L. Cremaldi,⁴⁹ V. Eschenburg,⁴⁹ R. Godang,⁴⁹ R. Kroeger,⁴⁹ J. Reidy,⁴⁹ D. A. Sanders,⁴⁹ D. J. Summers,⁴⁹ H. W. Zhao,⁴⁹ S. Brunet,⁵⁰ D. Côté,⁵⁰ M. Simard,⁵⁰ P. Taras,⁵⁰ F. B. Viaud,⁵⁰ H. Nicholson,⁵¹ N. Cavallo,^{52,‡} G. De Nardo,⁵² D. del Re,⁵² F. Fabozzi,^{52,‡} C. Gatto,⁵² L. Lista,⁵² D. Monorchio,⁵² P. Paolucci,⁵² D. Piccolo,⁵² C. Sciacca,⁵² M. Baak,⁵³ H. Bulten,⁵³ G. Raven,⁵³ H. L. Snoek,⁵³ C. P. Jessop,⁵⁴ J. M. LoSecco,⁵⁴ T. Allmendinger,⁵⁵ G. Benelli,⁵⁵ K. K. Gan,⁵⁵ K. Honscheid,⁵⁵ D. Hufnagel,⁵⁵ P. D. Jackson,⁵⁵ H. Kagan,⁵⁵ R. Kass,⁵⁵ T. Pulliam,⁵⁵ A. M. Rahimi,⁵⁵ R. Ter-Antonyan,⁵⁵ Q. K. Wong,⁵⁵ N. L. Blount,⁵⁶ J. Brau,⁵⁶ R. Frey,⁵⁶ O. Igonkina,⁵⁶ M. Lu,⁵⁶ R. Rahmat,⁵⁶ N. B. Sinev,⁵⁶ D. Strom,⁵⁶ J. Strube,⁵⁶ E. Torrence,⁵⁶ F. Galeazzi,⁵⁷ A. Gaz,⁵⁷ M. Margoni,⁵⁷ M. Morandin,⁵⁷ A. Pompili,⁵⁷ M. Posocco,⁵⁷ M. Rotondo,⁵⁷

F. Simonetto,⁵⁷ R. Stroili,⁵⁷ C. Voci,⁵⁷ M. Benayoun,⁵⁸ J. Chauveau,⁵⁸ P. David,⁵⁸ L. Del Buono,⁵⁸ Ch. de la Vaissière,⁵⁸ O. Hamon,⁵⁸ B. L. Hartfiel,⁵⁸ M. J. J. John,⁵⁸ Ph. Leruste,⁵⁸ J. Malcèlès,⁵⁸ J. Ocariz,⁵⁸ L. Roos,⁵⁸ G. Therin,⁵⁸ P. K. Behera,⁵⁹ L. Gladney,⁵⁹ J. Panetta,⁵⁹ M. Biasini,⁶⁰ R. Covarelli,⁶⁰ M. Pioppi,⁶⁰ C. Angelini,⁶¹ G. Batignani,⁶¹ S. Bettarini,⁶¹ F. Bucci,⁶¹ G. Calderini,⁶¹ M. Carpinelli,⁶¹ R. Cenci,⁶¹ F. Forti,⁶¹ M. A. Giorgi,⁶¹ A. Lusiani,⁶¹ G. Marchiori,⁶¹ M. A. Mazur,⁶¹ M. Morganti,⁶¹ N. Neri,⁶¹ E. Paoloni,⁶¹ G. Rizzo,⁶¹ J. Walsh,⁶¹ M. Haire,⁶² D. Judd,⁶² D. E. Wagoner,⁶² J. Biesiada,⁶³ N. Danielson,⁶³ P. Elmer,⁶³ Y. P. Lau,⁶³ C. Lu,⁶³ J. Olsen,⁶³ A. J. S. Smith,⁶³ A. V. Telnov,⁶³ F. Bellini,⁶⁴ G. Cavoto,⁶⁴ A. D'Orazio,⁶⁴ E. Di Marco,⁶⁴ R. Faccini,⁶⁴ F. Ferrarotto,⁶⁴ F. Ferroni,⁶⁴ M. Gaspero,⁶⁴ L. Li Gioi,⁶⁴ M. A. Mazzoni,⁶⁴ S. Morganti,⁶⁴ G. Piredda,⁶⁴ F. Polci,⁶⁴ F. Safai Tehrani,⁶⁴ C. Voena,⁶⁴ M. Ebert,⁶⁵ H. Schröder,⁶⁵ R. Waldi,⁶⁵ T. Adye,⁶⁶ N. De Groot,⁶⁶ B. Franek,⁶⁶ E. O. Olaiya,⁶⁶ F. F. Wilson,⁶⁶ S. Emery,⁶⁷ A. Gaidot,⁶⁷ S. F. Ganzhur,⁶⁷ G. Hamel de Monchenault,⁶⁷ W. Kozanecki,⁶⁷ M. Legendre,⁶⁷ B. Mayer,⁶⁷ G. Vasseur,⁶⁷ Ch. Yèche,⁶⁷ M. Zito,⁶⁷ W. Park,⁶⁸ M. V. Purohit,⁶⁸ A. W. Weidemann,⁶⁸ J. R. Wilson,⁶⁸ M. T. Allen,⁶⁹ D. Aston,⁶⁹ R. Bartoldus,⁶⁹ P. Bechtel,⁶⁹ N. Berger,⁶⁹ A. M. Boyarski,⁶⁹ R. Claus,⁶⁹ J. P. Coleman,⁶⁹ M. R. Convery,⁶⁹ M. Cristinziani,⁶⁹ J. C. Dingfelder,⁶⁹ D. Dong,⁶⁹ J. Dorfan,⁶⁹ G. P. Dubois-Felsmann,⁶⁹ D. Dujmic,⁶⁹ W. Dunwoodie,⁶⁹ R. C. Field,⁶⁹ T. Glanzman,⁶⁹ S. J. Gowdy,⁶⁹ M. T. Graham,⁶⁹ V. Halyo,⁶⁹ C. Hast,⁶⁹ T. Hryn'ova,⁶⁹ W. R. Innes,⁶⁹ M. H. Kelsey,⁶⁹ P. Kim,⁶⁹ M. L. Kocian,⁶⁹ D. W. G. S. Leith,⁶⁹ S. Li,⁶⁹ J. Libby,⁶⁹ S. Luitz,⁶⁹ V. Luth,⁶⁹ H. L. Lynch,⁶⁹ D. B. MacFarlane,⁶⁹ H. Marsiske,⁶⁹ R. Messner,⁶⁹ D. R. Muller,⁶⁹ C. P. O'Grady,⁶⁹ V. E. Ozcan,⁶⁹ A. Perazzo,⁶⁹ M. Perl,⁶⁹ B. N. Ratcliff,⁶⁹ A. Roodman,⁶⁹ A. A. Salnikov,⁶⁹ R. H. Schindler,⁶⁹ J. Schwiening,⁶⁹ A. Snyder,⁶⁹ J. Stelzer,⁶⁹ D. Su,⁶⁹ M. K. Sullivan,⁶⁹ K. Suzuki,⁶⁹ S. K. Swain,⁶⁹ J. M. Thompson,⁶⁹ J. Va'vra,⁶⁹ N. van Bakel,⁶⁹ M. Weaver,⁶⁹ A. J. R. Weinstein,⁶⁹ W. J. Wisniewski,⁶⁹ M. Wittgen,⁶⁹ D. H. Wright,⁶⁹ A. K. Yarritu,⁶⁹ K. Yi,⁶⁹ C. C. Young,⁶⁹ P. R. Burchat,⁷⁰ A. J. Edwards,⁷⁰ S. A. Majewski,⁷⁰ B. A. Petersen,⁷⁰ C. Roat,⁷⁰ L. Wilden,⁷⁰ S. Ahmed,⁷¹ M. S. Alam,⁷¹ R. Bula,⁷¹ J. A. Ernst,⁷¹ V. Jain,⁷¹ B. Pan,⁷¹ M. A. Saeed,⁷¹ F. R. Wappler,⁷¹ S. B. Zain,⁷¹ W. Bugg,⁷² M. Krishnamurthy,⁷² S. M. Spanier,⁷² R. Eckmann,⁷³ J. L. Ritchie,⁷³ A. Satpathy,⁷³ C. J. Schilling,⁷³ R. F. Schwitters,⁷³ J. M. Izen,⁷⁴ I. Kitayama,⁷⁴ X. C. Lou,⁷⁴ S. Ye,⁷⁴ F. Bianchi,⁷⁵ F. Gallo,⁷⁵ D. Gamba,⁷⁵ M. Bomben,⁷⁶ L. Bosio,⁷⁶ C. Cartaro,⁷⁶ F. Cossutti,⁷⁶ G. Della Ricca,⁷⁶ S. Dittongo,⁷⁶ S. Grancagnolo,⁷⁶ L. Lanceri,⁷⁶ L. Vitale,⁷⁶ V. Azzolini,⁷⁷ F. Martinez-Vidal,⁷⁷ Sw. Banerjee,⁷⁸ B. Bhuyan,⁷⁸ C. M. Brown,⁷⁸ D. Fortin,⁷⁸ K. Hamano,⁷⁸ R. Kowalewski,⁷⁸ I. M. Nugent,⁷⁸ J. M. Roney,⁷⁸ R. J. Sobie,⁷⁸ J. J. Back,⁷⁹ P. F. Harrison,⁷⁹ T. E. Latham,⁷⁹ G. B. Mohanty,⁷⁹ H. R. Band,⁸⁰ X. Chen,⁸⁰ B. Cheng,⁸⁰ S. Dasu,⁸⁰ M. Datta,⁸⁰ A. M. Eichenbaum,⁸⁰ K. T. Flood,⁸⁰ J. J. Hollar,⁸⁰ J. R. Johnson,⁸⁰ P. E. Kutter,⁸⁰ H. Li,⁸⁰ R. Liu,⁸⁰ B. Mellado,⁸⁰ A. Mihalyi,⁸⁰ A. K. Mohapatra,⁸⁰ Y. Pan,⁸⁰ M. Pierini,⁸⁰ R. Prepost,⁸⁰ P. Tan,⁸⁰ S. L. Wu,⁸⁰ Z. Yu,⁸⁰ and H. Neal⁸¹

(BABAR Collaboration)

¹Laboratoire de Physique des Particules, F-74941 Annecy-le-Vieux, France

²Universitat de Barcelona, Facultat de Física Dept. ECM, E-08028 Barcelona, Spain

³Dipartimento di Fisica and INFN, Università di Bari, I-70126 Bari, Italy

⁴Institute of High Energy Physics, Beijing 100039, China

⁵University of Bergen, Institute of Physics, N-5007 Bergen, Norway

⁶Lawrence Berkeley National Laboratory, Berkeley, California 94720, USA
and University of California, Berkeley, California 94720, USA

⁷University of Birmingham, Birmingham, B15 2TT, United Kingdom

⁸Ruhr Universität Bochum, Institut für Experimentalphysik 1, D-44780 Bochum, Germany

⁹University of Bristol, Bristol BS8 1TL, United Kingdom

¹⁰University of British Columbia, Vancouver, British Columbia, Canada V6T 1Z1

¹¹Brunel University, Uxbridge, Middlesex UB8 3PH, United Kingdom

¹²Budker Institute of Nuclear Physics, Novosibirsk 630090, Russia

¹³University of California at Irvine, Irvine, California 92697, USA

¹⁴University of California at Los Angeles, Los Angeles, California 90024, USA

¹⁵University of California at Riverside, Riverside, California 92521, USA

¹⁶University of California at San Diego, La Jolla, California 92093, USA

¹⁷University of California at Santa Barbara, Santa Barbara, California 93106, USA

¹⁸University of California at Santa Cruz, Institute for Particle Physics, Santa Cruz, California 95064, USA

¹⁹California Institute of Technology, Pasadena, California 91125, USA

²⁰University of Cincinnati, Cincinnati, Ohio 45221, USA

²¹University of Colorado, Boulder, Colorado 80309, USA

²²Colorado State University, Fort Collins, Colorado 80523, USA

²³Universität Dortmund, Institut für Physik, D-44221 Dortmund, Germany

- ²⁴Technische Universität Dresden, Institut für Kern- und Teilchenphysik, D-01062 Dresden, Germany
- ²⁵Ecole Polytechnique, LLR, F-91128 Palaiseau, France
- ²⁶University of Edinburgh, Edinburgh EH9 3JZ, United Kingdom
- ²⁷Dipartimento di Fisica and INFN, Università di Ferrara, I-44100 Ferrara, Italy
- ²⁸Laboratori Nazionali di Frascati dell'INFN, I-00044 Frascati, Italy
- ²⁹Dipartimento di Fisica and INFN, Università di Genova, I-16146 Genova, Italy
- ³⁰Harvard University, Cambridge, Massachusetts 02138, USA
- ³¹Universität Heidelberg, Physikalisches Institut, Philosophenweg 12, D-69120 Heidelberg, Germany
- ³²Imperial College London, London, SW7 2AZ, United Kingdom
- ³³University of Iowa, Iowa City, Iowa 52242, USA
- ³⁴Iowa State University, Ames, Iowa 50011-3160, USA
- ³⁵Johns Hopkins University, Baltimore, Maryland 21218, USA
- ³⁶Universität Karlsruhe, Institut für Experimentelle Kernphysik, D-76021 Karlsruhe, Germany
- ³⁷Laboratoire de l'Accélérateur Linéaire, IN2P3-CNRS et Université Paris-Sud 11, Centre Scientifique d'Orsay, B.P. 34, F-91898 ORSAY Cedex, France
- ³⁸Lawrence Livermore National Laboratory, Livermore, California 94550, USA
- ³⁹University of Liverpool, Liverpool L69 7ZE, United Kingdom
- ⁴⁰Queen Mary, University of London, E1 4NS, United Kingdom
- ⁴¹University of London, Royal Holloway and Bedford New College, Egham, Surrey TW20 0EX, United Kingdom
- ⁴²University of Louisville, Louisville, Kentucky 40292, USA
- ⁴³University of Manchester, Manchester M13 9PL, United Kingdom
- ⁴⁴University of Maryland, College Park, Maryland 20742, USA
- ⁴⁵University of Massachusetts, Amherst, Massachusetts 01003, USA
- ⁴⁶Massachusetts Institute of Technology, Laboratory for Nuclear Science, Cambridge, Massachusetts 02139, USA
- ⁴⁷McGill University, Montréal, Québec, Canada H3A 2T8
- ⁴⁸Dipartimento di Fisica and INFN, Università di Milano, I-20133 Milano, Italy
- ⁴⁹University of Mississippi, University, Mississippi 38677, USA
- ⁵⁰Université de Montréal, Physique des Particules, Montréal, Québec, Canada H3C 3J7
- ⁵¹Mount Holyoke College, South Hadley, Massachusetts 01075, USA
- ⁵²Dipartimento di Scienze Fisiche and INFN, Università di Napoli Federico II, I-80126, Napoli, Italy
- ⁵³NIKHEF, National Institute for Nuclear Physics and High Energy Physics, NL-1009 DB Amsterdam, The Netherlands
- ⁵⁴University of Notre Dame, Notre Dame, Indiana 46556, USA
- ⁵⁵Ohio State University, Columbus, Ohio 43210, USA
- ⁵⁶University of Oregon, Eugene, Oregon 97403, USA
- ⁵⁷Dipartimento di Fisica and INFN, Università di Padova, I-35131 Padova, Italy
- ⁵⁸Universités Paris VI et VII, Laboratoire de Physique Nucléaire et de Hautes Energies, F-75252 Paris, France
- ⁵⁹University of Pennsylvania, Philadelphia, Pennsylvania 19104, USA
- ⁶⁰Dipartimento di Fisica and INFN, Università di Perugia, I-06100 Perugia, Italy
- ⁶¹Dipartimento di Fisica, Scuola Normale Superiore and INFN, Università di Pisa, I-56127 Pisa, Italy
- ⁶²Prairie View A&M University, Prairie View, Texas 77446, USA
- ⁶³Princeton University, Princeton, New Jersey 08544, USA
- ⁶⁴Dipartimento di Fisica and INFN, Università di Roma La Sapienza, I-00185 Roma, Italy
- ⁶⁵Universität Rostock, D-18051 Rostock, Germany
- ⁶⁶Rutherford Appleton Laboratory, Chilton, Didcot, Oxon, OX11 0QX, United Kingdom
- ⁶⁷DSM/Dapnia, CEA/Saclay, F-91191 Gif-sur-Yvette, France
- ⁶⁸University of South Carolina, Columbia, South Carolina 29208, USA
- ⁶⁹Stanford Linear Accelerator Center, Stanford, California 94309, USA
- ⁷⁰Stanford University, Stanford, California 94305-4060, USA
- ⁷¹State University of New York, Albany, New York 12222, USA
- ⁷²University of Tennessee, Knoxville, Tennessee 37996, USA
- ⁷³University of Texas at Austin, Austin, Texas 78712, USA
- ⁷⁴University of Texas at Dallas, Richardson, Texas 75083, USA
- ⁷⁵, Dipartimento di Fisica Sperimentale and INFN, Università di Torino I-10125 Torino, Italy
- ⁷⁶Dipartimento di Fisica and INFN, Università di Trieste, I-34127 Trieste, Italy
- ⁷⁷IFIC, Universitat de Valencia-CSIC, E-46071 Valencia, Spain
- ⁷⁸University of Victoria, Victoria, British Columbia, Canada V8W 3P6

* Also at Laboratoire de Physique Corpusculaire, Clermont-Ferrand, France.

† Also with Università di Perugia, Dipartimento di Fisica, Perugia, Italy.

‡ Also with Università della Basilicata, Potenza, Italy.

⁷⁹*Department of Physics, University of Warwick, Coventry CV4 7AL, United Kingdom*⁸⁰*University of Wisconsin, Madison, Wisconsin 53706, USA*⁸¹*Yale University, New Haven, Connecticut 06511, USA*

(Received 14 April 2006; published 17 August 2006)

A study of the $D_{sJ}^*(2317)^+$ and $D_{sJ}(2460)^+$ mesons in inclusive $c\bar{c}$ production is presented using 232 fb^{-1} of data collected by the *BABAR* experiment near $\sqrt{s} = 10.6 \text{ GeV}$. Final states consisting of a D_s^+ meson along with one or more π^0 , π^\pm , or γ particles are considered. Estimates of the mass and limits on the width are provided for both mesons and for the $D_{s1}(2536)^+$ meson. A search is also performed for neutral and doubly charged partners of the $D_{sJ}^*(2317)^+$ meson.

DOI: 10.1103/PhysRevD.74.032007

PACS numbers: 14.40.Lb, 13.20.Fc, 13.25.Ft

I. INTRODUCTION

The $D_{sJ}^*(2317)^+$ meson, discovered by this collaboration [1] and confirmed by others [2,3], does not conform to conventional models of $c\bar{s}$ meson spectroscopy. Included with this discovery were suggestions of a second state, the $D_{sJ}(2460)^+$ meson. This meson, observed by CLEO [2] and confirmed by this collaboration [4] and Belle [3], has a mass that is also lower than expectations [5–8]. Because the masses of these two states are so unusual, there has been speculation [9,10] that both possess an exotic, four-quark component. The possibility that the $D_{sJ}^*(2317)^+$ and $D_{sJ}(2460)^+$ are exotic has attracted considerable experimental and theoretical interest and has focused renewed attention on the subject of charmed-meson spectroscopy in general.

Presented in this paper is an updated analysis of these two states using 232 fb^{-1} of $e^+e^- \rightarrow c\bar{c}$ data collected by the *BABAR* experiment. From this analysis new estimates of the $D_{sJ}^*(2317)^+$ and $D_{sJ}(2460)^+$ masses, limits on their intrinsic widths, calculations on their production cross sections, and the branching ratios of $D_{sJ}(2460)^+$ decays to $D_s^+\gamma$ and $D_s^+\pi^+\pi^-$ with respect to its decay to $D_s^+\pi^0\gamma$ are presented.

These measurements are performed by fitting the invariant mass spectra of combinations [11] of $D_s^+\pi^0$, $D_s^+\gamma$, $D_s^+\pi^0\gamma$, $D_s^+\pi^0\pi^0$, $D_s^+\gamma\gamma$, and $D_s^+\pi^+\pi^-$ particles. Combinations of $D_s^+\pi^+$ and $D_s^+\pi^-$ are also studied to search for new states. The mass spectrum of each final-state combination is studied in detail. In particular, features in the spectra that arise from reflections of other $c\bar{s}$ meson decays are individually identified and modeled. The analysis of the $D_s^+\pi^0\gamma$ final state includes an explicit search for the two most likely subresonant decay channels for $D_{sJ}(2460)^+$ meson decay.

This paper is organized as follows. First, the current status of the $D_{sJ}^*(2317)^+$ and $D_{sJ}(2460)^+$ mesons is reviewed. The reconstruction of D_s^+ , π^0 , γ , and π^\pm candidates is then described, including an estimate of D_s^+ yield in terms of the $D_s^+ \rightarrow \phi\pi^+$ branching fraction. Each combination of final-state particle species is then discussed individually. We finish the paper with a summary of results and conclusions.

II. REVIEW OF THE $D_{sJ}^*(2317)^+$ AND $D_{sJ}(2460)^+$

Much of the theoretical work on the $c\bar{s}$ system has been performed in the limit of heavy c quark mass using potential models [5–8] that treat the $c\bar{s}$ system much like a hydrogen atom. Prior to the discovery of the $D_{sJ}^*(2317)^+$ meson, such models were successful at explaining the masses of all known D and D_s states and even predicting, to good accuracy, the masses of many D mesons [including the $D_{s1}(2536)^+$ and $D_{s2}(2573)^+$] before they were observed (see Fig. 1). Several of the predicted D_s states were not confirmed experimentally, notably the lowest mass $J^P = 0^+$ state (at around $2.48 \text{ GeV}/c^2$) and the second lowest mass $J^P = 1^+$ state (at around $2.58 \text{ GeV}/c^2$). Since the predicted widths of these two states were large, they would be hard to observe, and thus the lack of experimental evidence was not a concern.

The $D_{sJ}^*(2317)^+$ meson has been observed in the decay $D_{sJ}^*(2317)^+ \rightarrow D_s^+\pi^0$ [1–3,12,13]. The mass is measured to be around $2.32 \text{ GeV}/c^2$, which is below the DK threshold. Thus, this particle is forced to decay either electro-

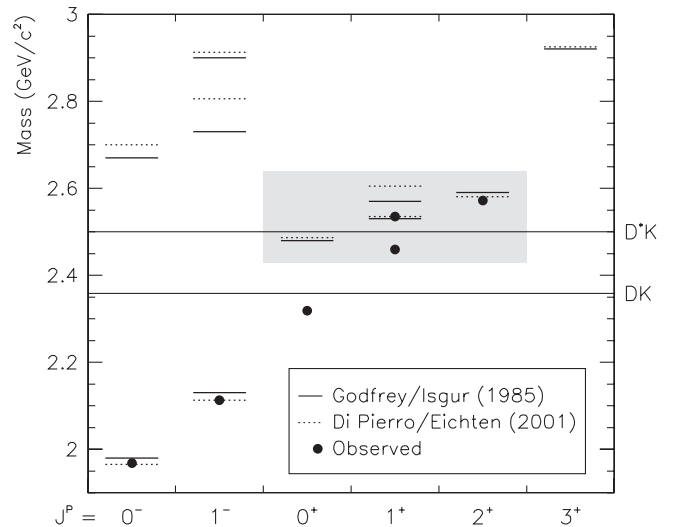


FIG. 1. The $c\bar{s}$ meson spectrum, as predicted by Godfrey and Isgur [5] (solid lines) and Di Piero and Eichten [8] (dashed lines) and as observed by experiment (points). The DK and D^*K mass thresholds are indicated by the horizontal lines spanning the width of the plot.

magnetically, of which there is no experimental evidence, or through the observed isospin-violating $D_s^+ \pi^0$ strong decay. The intrinsic width is small enough that only upper limits have been measured (the best limit previous to this paper being $\Gamma < 4.6$ MeV at 95% C.L. as established by Belle [3]). If the $D_{sJ}^*(2317)^+$ is the missing $0^+ c\bar{s}$ meson state, the narrow width could be explained by the lack of an isospin-conserving strong decay channel. The low mass (160 MeV/ c^2 below expectations) is more surprising and has led to the speculation that the $D_{sJ}^*(2317)^+$ does not belong to the D_s^+ meson family at all but is instead some type of exotic particle, such as a four-quark state [9].

The $D_{sJ}(2460)^+$ meson has been observed decaying to $D_s^+ \pi^0 \gamma$ [2–4,12,13], $D_s^+ \pi^+ \pi^-$ [3], and $D_s^+ \gamma$ [3,12,13]. The intrinsic width is small enough that only upper limits have been measured (the best limit previous to this paper being $\Gamma < 5.5$ MeV at 95% C.L. as established by Belle [3]). The $D_s^+ \gamma$ decay implies a spin of at least one, and so it is natural to assume that the $D_{sJ}(2460)^+$ is the missing $1^+ c\bar{s}$ meson state. Like the $D_{sJ}^*(2317)^+$, the $D_{sJ}(2460)^+$ is substantially lower in mass than predicted for the normal $c\bar{s}$ meson. This suggests that a similar mechanism is deflating the masses of both mesons, or that both the states belong to the same family of exotic particles.

The spin-parity of the $D_{sJ}^*(2317)^+$ and $D_{sJ}(2460)^+$ mesons has not been firmly established. The decay mode of the $D_{sJ}^*(2317)^+$ alone implies a spin-parity assignment from the natural J^P series $\{0^+, 1^-, 2^+, \dots\}$, assuming parity conservation. Because of the low mass, the assignment $J^P = 0^+$ seems most reasonable, although experimental data have not ruled out higher spin. It is not clear whether electromagnetic decays such as $D_s^*(2112)^+ \gamma$ can compete with the strong decay to $D_s^+ \pi^0$, even with isospin violation. Thus, the absence of experimental evidence for radiative decays such as $D_{sJ}^*(2317)^+ \rightarrow D_s^*(2112)^+ \gamma$ is not conclusive.

Experimental evidence for the spin-parity of the $D_{sJ}(2460)^+$ meson is somewhat stronger. The observation of the decay to $D_s^+ \gamma$ alone rules out $J = 0$. Decay distribution studies in $B \rightarrow D_{sJ}(2460)^+ D_s^{(*)-}$ [12,13] favor the assignment $J = 1$. Decays to either $D_s^+ \pi^0$, $D^0 K^+$, or $D^+ K^0$ would be favored if they were allowed. Since these decay channels are not observed, this suggests, when combined with the other observations, the assignment $J^P = 1^+$. In this case, the decay to $D_{sJ}^*(2317)^+ \gamma$ is allowed, but it may be small in comparison to the $D_s^+ \gamma$ decay mode.

Table I lists various possible decay channels for the $D_{sJ}^*(2317)^+$ and $D_{sJ}(2460)^+$ mesons. Several of these decays are forbidden assuming the spin-parity assignments discussed above.

III. THE BABAR DETECTOR AND DATA SET

The data used in this analysis were recorded with the BABAR detector at the PEP-II asymmetric-energy storage

TABLE I. A list of various decay channels and whether they have been seen, are allowed, or are forbidden in the decay of the $D_{sJ}^*(2317)^+$ and $D_{sJ}(2460)^+$ mesons. The predictions assume a spin-parity assignment of $J^P = 0^+$ and 1^+ , respectively.

Decay channel	$D_{sJ}^*(2317)^+$	$D_{sJ}(2460)^+$
$D_s^+ \pi^0$	Seen	Forbidden
$D_s^+ \gamma$	Forbidden	Seen
$D_s^+ \pi^0 \gamma^a$	Allowed	Allowed
$D_s^*(2112)^+ \pi^0$	Forbidden	Seen
$D_{sJ}^*(2317)^+ \gamma$...	Allowed
$D_s^+ \pi^0 \pi^0$	Forbidden	Allowed
$D_s^+ \gamma \gamma^a$	Allowed	Allowed
$D_s^*(2112)^+ \gamma$	Allowed	Allowed
$D_s^+ \pi^+ \pi^-$	Forbidden	Seen

^aNonresonant only

rings and correspond to an integrated luminosity of 232 fb^{-1} collected on or just below the $Y(4S)$ resonance.

A detailed description of the BABAR detector is presented elsewhere [14]. Charged particles are detected with a five-layer, double-sided silicon vertex tracker (SVT) and a 40-layer drift chamber (DCH) using a helium-isobutane gas mixture, placed in a 1.5-T solenoidal field produced by a superconducting magnet. The charged-particle momentum resolution is approximately $(\delta p_T/p_T)^2 = (0.0013 p_T)^2 + (0.0045)^2$, where p_T is the transverse momentum in GeV/ c . The SVT, with a typical single-hit resolution of $10 \mu\text{m}$, measures the impact parameters of charged-particle tracks in both the plane transverse to the beam direction and along the beam. Charged-particle types are identified from the ionization energy loss (dE/dx) measured in the DCH and SVT, and from the Cherenkov radiation detected in a ring-imaging Cherenkov device (DIRC). Photons are detected by a CsI(Tl) electromagnetic calorimeter (EMC) with an energy resolution $\sigma(E)/E = 0.023 \cdot (E/\text{GeV})^{-1/4} \oplus 0.019$. The return yoke of the superconducting coil is instrumented with resistive plate chambers (instrumented flux return, or IFR) for the identification of muons and the detection of neutral hadrons.

IV. CANDIDATE RECONSTRUCTION

The goal of this analysis is to study the possible decay of the $D_{sJ}^*(2317)^+$ and $D_{sJ}(2460)^+$ mesons into the final states listed in Table I. These decay channels consist of one D_s^+ meson combined with up to two additional particles selected from π^0 , π^\pm , and γ . The first step in this analysis is to identify D_s^+ mesons in the BABAR data. For each resulting D_s^+ candidate a search is performed for associated π^0 , γ , and π^\pm particles. Signals from $D_{sJ}^*(2317)^+$ and $D_{sJ}(2460)^+$ decay are isolated using the invariant mass of the desired combination of particle species.

The $D_s^+ \rightarrow K^+ K^- \pi^+$ decay mode is used to select a high-statistics sample of D_s^+ meson candidates. Each K^\pm

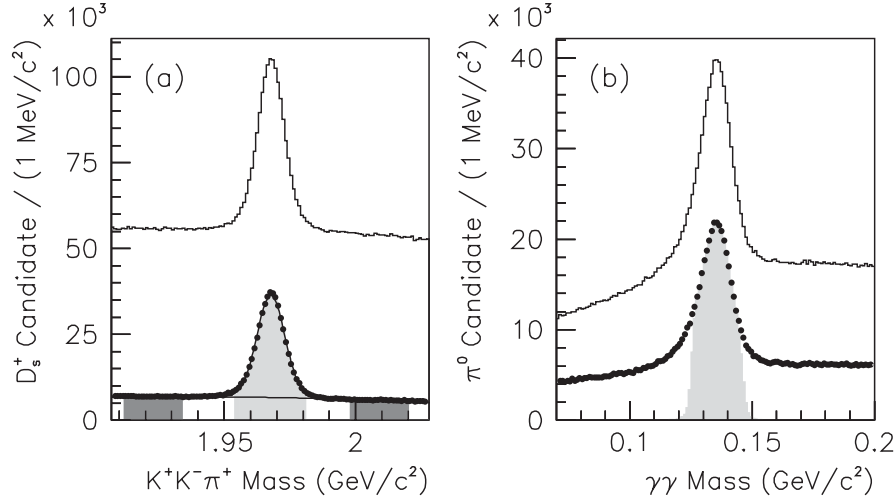


FIG. 2. (a) The invariant mass spectrum of D_s^+ candidates before (top histogram) and after (bottom points) applying subresonant $\phi\pi^+$ and \bar{K}^*K^+ selection. The light (dark) areas indicate the signal (sideband) regions. (b) The invariant $\gamma\gamma$ mass of π^0 candidates before (top histogram) and after (bottom points) applying the π^0 veto described in the text. The light histogram indicates those candidates that pass the χ^2 requirement. The curve in (a) is the χ^2 fit described in the text.

and π^\pm candidate is separated from other charged-particle species by a likelihood-based particle identification algorithm based on the Cherenkov-photon information from the DIRC together with dE/dx measurements from the SVT and DCH. A geometrical fit to a common vertex is applied to each $K^+K^-\pi^+$ combination. An acceptable $K^+K^-\pi^+$ candidate must have a fit probability greater than 0.1% and a trajectory consistent with originating from the e^+e^- luminous region. To reduce combinatorial background, each $K^+K^-\pi^+$ candidate must have a momentum p^* in the e^+e^- center-of-mass frame greater than $2.2 \text{ GeV}/c^2$, a requirement that also removes nearly all contributions from B -meson decay. Background from $D^0 \rightarrow K^+K^-$, which is evident from the corresponding K^+K^- mass distribution, is removed by requiring that the K^+K^- mass be less than $1.84 \text{ GeV}/c^2$.

The upper histogram in Fig. 2(a) shows the $K^+K^-\pi^+$ mass distribution for all candidates. A clear D_s^+ signal is seen. To reduce the background further, only those candidates with K^+K^- mass within $10 \text{ MeV}/c^2$ of the $\phi(1020)$ mass or with $K^-\pi^+$ mass within $50 \text{ MeV}/c^2$ of the $\bar{K}^*(892)$ mass are retained; these densely populated regions in the D_s^+ Dalitz plot do not overlap (see Fig. 3). The decay products of the vector particles $\phi(1020)$ and $\bar{K}^*(892)$ exhibit the expected $\cos^2\theta_h$ behavior required by conservation of angular momentum, where θ_h is the helicity angle. The signal-to-background ratio is further improved by requiring $|\cos\theta_h| > 0.5$. The lower histogram of Fig. 2(a) shows the net effect of these additional selection criteria. The D_s^+ signal [$1.954 < m(K^+K^-\pi^+) < 1.981 \text{ GeV}/c^2$] and sideband [$1.912 < m(K^+K^-\pi^+) < 1.934 \text{ GeV}/c^2$ and $1.998 < m(K^+K^-\pi^+) < 2.020 \text{ GeV}/c^2$] regions are shaded. This distribution can be reasonably modeled in a χ^2 fit by the sum of two

Gaussian distributions with a common mean (hereafter referred to as a double Gaussian) on top of a quadratic background. The result of this fit is a D_s^+ signal peak consisting of approximately 410 000 decays and a mass of $1967.8 \text{ MeV}/c^2$ with negligible statistical error.

The approximate p^* distribution for selected D_s^+ mesons can be obtained by simple sideband subtraction, assuming

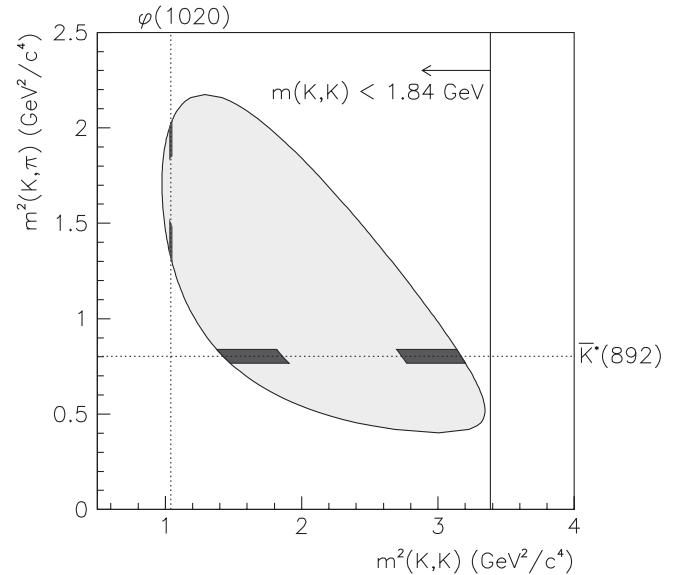


FIG. 3. An illustration of the D_s^+ subresonant selection requirements. The light shaded area is the kinematic range for $D_s^+ \rightarrow K^+K^-\pi^+$ decay. The vertical line with an arrow represents the selection requirement used to remove $D^0 \rightarrow K^+K^-$ decay. The four dark regions indicate those portions of the D_s^+ phase space used for final candidate selection, corresponding to $D_s^+ \rightarrow \phi\pi^+$ and $D_s^+ \rightarrow \bar{K}^*K^+$ decay.

linear background behavior under the D_s^+ . The result is shown in Fig. 4.

The final list of D_s^+ candidates are those that lie within the signal window. For each such candidate, the momentum vector is calculated from the simple addition of K^+ , K^- , and π^+ momentum vectors. The energy is chosen to reproduce the PDG value for the D_s^+ mass (1968.5 ± 0.5) MeV/ c^2 [15].

It is assumed that the $D_{sJ}^*(2317)^+$ and $D_{sJ}(2460)^+$ mesons have lifetimes that are too small to be resolved by the detector. Thus, the most likely point of $D_{sJ}^*(2317)^+$ and $D_{sJ}(2460)^+$ decay for each D_s^+ candidate is chosen to be the interaction point (IP), calculated from the intersection of the trajectory of the candidate and the e^+e^- luminous region. To produce a list of π^\pm particles that could arise from $D_{sJ}^*(2317)^+$ or $D_{sJ}(2460)^+$ decay, the trajectories of all π^\pm candidates that are not daughters of the D_s^+ candidate are constrained to the IP using a geometric vertex fit. The approximate p^* spectrum of these candidates associated with real D_s^+ mesons can be obtained by using simple D_s^+ sideband subtraction. The result is shown in Fig. 5(a).

The selection of γ and π^0 candidates is a two-step process. The first step is the selection of a fiducial list of γ and π^0 candidates. The fiducial list of γ candidates is constructed from energy clusters in the EMC with energies above 100 MeV and not associated with a charged track. The energy centroid in the EMC combined with the IP position is used to calculate the γ momentum direction. Each fiducial π^0 candidate is constructed from a pair of γ particles in the γ fiducial list. This γ pair is combined

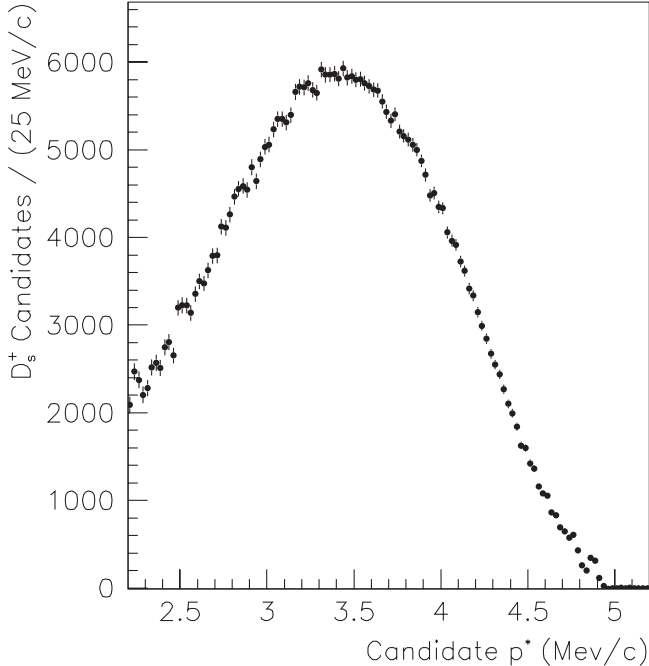


FIG. 4. The sideband subtracted p^* spectrum for D_s^+ candidates after all selection requirements are met.

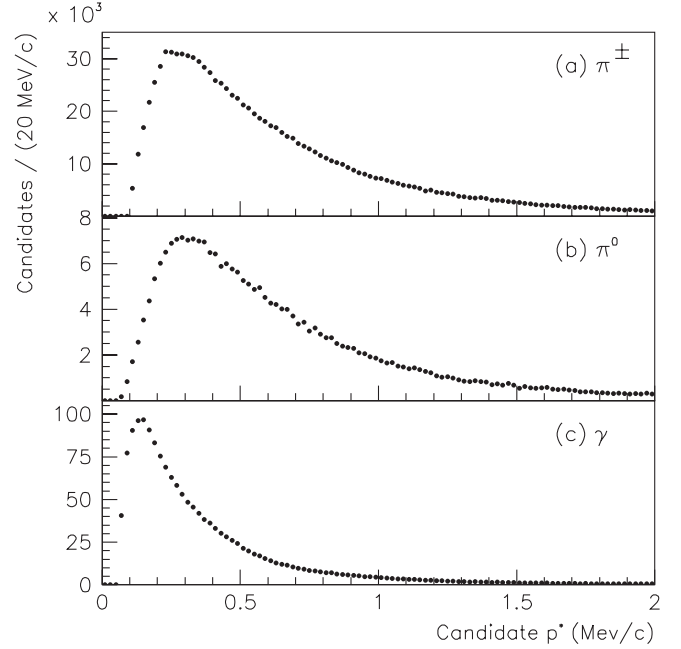


FIG. 5. The D_s^+ -sideband subtracted p^* spectrum for associated (a) π^\pm , (b) π^0 , and (c) γ , after the selection requirements described in the text are fulfilled.

using a kinematic fit assuming a π^0 mass. The resulting π^0 momentum is required to be greater than 150 MeV/ c . The $\gamma\gamma$ invariant mass spectrum from this π^0 selection is shown in the top histogram of Fig. 2(b). To produce the final fiducial list of π^0 candidates, the χ^2 probability of the kinematic fit is required to be greater than 2%.

The final list of γ candidates consists of any γ in the fiducial list that is not used in the construction of any π^0 in the π^0 fiducial list. The final list of π^0 candidates consists of any π^0 in the fiducial list that does not share a γ with any other π^0 in the fiducial list. The $\gamma\gamma$ invariant mass distribution of the final list of π^0 candidates is shown in the bottom histograms of Fig. 2(b), both before and after applying the χ^2 probability requirement. The approximate p^* spectrum of the final list of γ and π^0 candidates as determined using D_s^+ sideband subtraction is shown in Figs. 5(b) and 5(c).

V. MONTE CARLO SIMULATION

Monte Carlo (MC) simulation is used for the following purposes in this paper:

- (i) To calculate signal efficiencies
- (ii) To provide independent estimates of background levels
- (iii) To characterize the reconstructed mass distribution of the signal
- (iv) To predict the behavior of various specific types of backgrounds (commonly referred to as *reflections*) produced when the mass distribution from an established decay mode is distorted by the loss of one

or more final-state particles or the addition of one or more unassociated particles

Various sets of MC events were generated. For the purposes of understanding signal efficiencies, signal shapes, and reflections, individual MC sets of 500 000 decays were generated for each known decay mode of the $D_{sJ}^*(2317)^+$ and $D_{sJ}(2460)^+$ mesons. In addition, MC sets of 250 000 decays were produced for each hypothetical $D_{sJ}^*(2317)^+$ and $D_{sJ}(2460)^+$ decay as needed. Finally, a set of $e^+e^- \rightarrow c\bar{c}$ events, corresponding to an integrated luminosity of approximately 80 fb^{-1} , was generated to study sources of combinatorial background.

Each MC set was processed by the same reconstruction and selection algorithms used for the data. Independent tests of the detector simulation have demonstrated an accurate reproduction of charged-particle detection efficiency. The systematic uncertainty from these tests is estimated to be 1.3% for each charged track. Since the decay $D_s^+ \rightarrow K^+K^-\pi^+$ involves three charged tracks, the systematic uncertainty in D_s^+ efficiency from the simulation alone is estimated to be 3.9%.

The simulation of $D_s^+ \rightarrow K^+K^-\pi^+$ decay was designed to match approximately the known Dalitz structure. MC events were reweighted to match more precisely the relative $\phi\pi^+$ and \bar{K}^*K^+ yields observed in the data.

The simulation assumes a $D_{sJ}^*(2317)^+$ and $D_{sJ}(2460)^+$ intrinsic width of $\Gamma = 0.1 \text{ MeV}$. All $D_{sJ}^*(2317)^+$ and $D_{sJ}(2460)^+$ final states are generated using phase space. The generated p^* distribution of $D_{sJ}^*(2317)^+$ and $D_{sJ}(2460)^+$ mesons in the MC simulation was adjusted to roughly reproduce observations.

VI. ABSOLUTE D_s^+ YIELD

In order to calculate $D_{sJ}^*(2317)^+$ and $D_{sJ}(2460)^+$ production cross sections, it is necessary to provide an estimate of absolute D_s^+ selection efficiency. Since this analysis uses $D_s^+ \rightarrow K^+K^-\pi^+$ decay, the approach is to normalize D_s^+ yield with respect to the $D_s^+ \rightarrow \phi\pi^+$, $\phi \rightarrow K^+K^-$ branching fraction, the world average of which is $1.8 \pm 0.4\%$ [15]. To perform this normalization correctly, the following must be accounted for:

- (i) The \bar{K}^*K^+ portion of the D_s^+ sample
- (ii) Nonresonant $K^+K^-\pi^+$ background under the ϕ peak
- (iii) The fraction of the ϕ signal that falls outside of the K^+K^- mass selection and θ_h requirements

The \bar{K}^*K^+ selection represents approximately 48% of the total D_s^+ sample. An inspection of the p^* distribution of the $\phi\pi^+$ and \bar{K}^*K^+ subsamples indicates that this fraction is, to a good approximation, independent of p^* . Therefore, a constant factor is sufficient to account for the contribution from the \bar{K}^*K^+ portions of the D_s^+ sample.

Shown in Fig. 6 is the D_s^+ -sideband subtracted K^+K^- invariant mass spectrum for all D_s^+ candidates before applying the $\phi\pi^+$ and \bar{K}^*K^+ selection requirements. A

prominent ϕ peak is observed. A binned χ^2 fit to this spectrum is used to extract both the fraction of $\phi\pi^+$ decays that fall outside the ϕ selection window and the number of non- ϕ decays that leak inside. This fit is described below.

To model the signal portion of the K^+K^- mass spectrum, the $\phi \rightarrow K^+K^-$ line shape $\sigma(m)$ can be reasonably well described (ignoring potential interference effects) by a relativistic Breit-Wigner function:

$$\sigma(m) = \frac{m\Gamma(m)}{(m^2 - m_0^2)^2 + m_0^2\Gamma_{\text{tot}}^2(m)}, \quad (1)$$

where $m_0 = (1019.456 \pm 0.020) \text{ MeV}/c^2$ is the intrinsic ϕ mass [15]. The mass-dependent width $\Gamma(m)$ can be approximated by

$$\Gamma(m) = 0.493\Gamma_0 \frac{m_0}{m} \left(\frac{q}{q_0}\right)^3 \frac{1 + q_0^2 R^2}{1 + q^2 R^2}, \quad (2)$$

where $\Gamma_0 = 4.26 \text{ MeV}$ is the intrinsic width, 0.493 is the branching fraction for this decay mode, $R = 3 \text{ GeV}^{-1}$ is an effective ϕ radius (to control the tails), and q (q_0) is the total three-momentum of the K^\pm decay products in the ϕ center-of-mass frame assuming an effective ϕ mass of m (m_0):

$$q = \sqrt{m^2/4 - m_K^2} \quad \text{and} \quad q_0 = \sqrt{m_0^2/4 - m_K^2}. \quad (3)$$

A reasonable approximation of the total width includes the three dominant decay modes

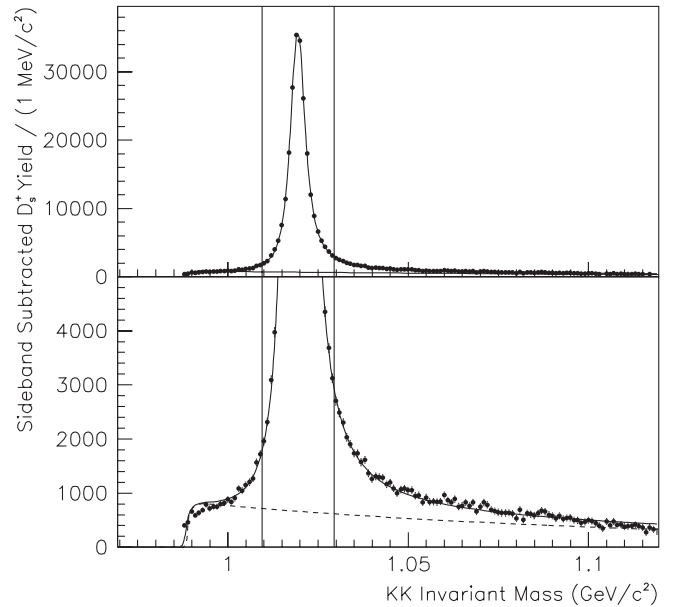


FIG. 6. The D_s^+ -sideband subtracted K^+K^- invariant mass spectrum near the ϕ mass for the D_s^+ sample obtained before applying the $\phi\pi^+$ and \bar{K}^*K^+ selection requirements. The curve is the fit described in the text. The dashed line is the portion of the fit attributed to contributions from other than ϕ decay. The vertical lines indicate the ϕ mass selection window.

$(K^+K^-, K_S K_L, \pi^+ \pi^- \pi^0)$:

$$\Gamma_{\text{tot}}(m) = \Gamma(m) + \Gamma'(m) + 0.155\Gamma_0, \quad (4)$$

where $\Gamma'(m)$ is calculated in the same manner as $\Gamma(m)$ but using the K_S/K_L mass and branching fraction (0.337) and the width for the three-pion decay mode (which is well above threshold) is treated as a constant.

The fit function $P(m)$ used to describe the K^+K^- mass spectrum of Fig. 6 is

$$P(m) = S_\phi(m) + C(m), \quad (5)$$

where $S_\phi(m)$ is the ϕ signal shape and $C(m)$ represents nonresonant contributions. The empirical form used for $C(m)$ is a four-parameter threshold function:

$$C(m) = \begin{cases} 0 & m < a_1 \\ C'(m) & m \geq a_1 \end{cases}, \quad (6)$$

$$C'(m) = (1 + m - a_1)^{a_2} (1 - \exp(-(m - a_0)/a_3)).$$

The form used for $S_\phi(m)$ is the Breit-Wigner function of Eq. (1) smeared by a Gaussian:

$$S_\phi(m) = \frac{N}{\delta\sqrt{2\pi}} \int \sigma(m') e^{-(m-m')^2/2\delta^2} dm', \quad (7)$$

where N is an overall normalization. In the fit to this function, the value of Γ_0 is kept fixed to the PDG value but m_0 and δ are allowed to vary.

Despite its simplicity, the function of Eq. (5) describes the K^+K^- spectrum quite well, as shown in Fig. 6. The value of m_0 produced by the fit is slightly lower $[(-56 \pm 6) \text{ keV}/c^2]$, statistical error only] than the PDG average [15]. To determine a correction factor for the D_s^+ yield, the total ϕ yield (calculated from the integral of the signal line shape determined by the fit up to a K^+K^- mass of $1.1 \text{ GeV}/c^2$) can be compared to the total number of candidates which fall inside the ϕ mass window. The result is a correction factor of 1.09, with negligible statistical uncertainty.

To test the above calculation, the fit is repeated on a D_s^+ sample that includes the $|\cos\theta_h| > 0.5$ requirement dis-

cussed earlier for the ϕ . The change in ϕ integrated yield is consistent with a $\cos^2\theta_h$ distribution. The measured correction factor increases to 1.10. The difference between this value and 1.09 is taken as a systematic uncertainty.

Other systematic checks performed include increasing the range in K^+K^- mass of the ϕ line shape integration and changing the value of R from 1 to $5 \text{ GeV}/c^2$. The total uncertainty in the 1.09 correction factor is found to be a 0.043 (3.9% relative), as calculated from a quadrature sum.

VII. CANDIDATE SELECTION OPTIMIZATION

This paper explores the eight final-state combinations shown in Table II, each involving a D_s^+ meson and up to two total of π^\pm , π^0 , and/or γ particles. For each combination it is necessary to distinguish possible signals from $D_{sJ}^*(2317)^+$ and $D_{sJ}(2460)^+$ decay from combinatorial background. The separation of signal and background is made more distinct if additional candidate selection requirements are imposed. This section discusses those additional requirements.

In four of the final-state combinations ($D_s^+ \pi^0$, $D_s^+ \pi^0 \gamma$, $D_s^+ \gamma$, and $D_s^+ \pi^+ \pi^-$) a signal is expected. An estimate of signal significance is calculated in these cases based on expected signal and background rates, the former calculated from previously published branching ratio measurements combined with the appropriate MC sample. For the remainder of the final states, an estimate of signal sensitivity is calculated for the hypothetical $D_{sJ}^*(2317)^+$ and $D_{sJ}(2460)^+$ meson decay. This sensitivity calculation is based on signal efficiency, determined using MC samples, and expected background levels.

To avoid potential biases, both the signal significance and sensitivity estimates are calculated solely using MC samples.

The following selection requirements are adjusted in order to produce optimal values of signal significance and sensitivity:

- (i) A minimum total center-of-mass momentum p^*

TABLE II. Selection requirements for the final states studied in this paper, the resulting number of events, and the approximate efficiency for a $D_{sJ}(2460)^+$ signal. The selection requirements are specified either in the laboratory (lab) or center-of-mass (CMS) coordinate systems.

Final state	Minimum requirements			Sample size	Effic. (%)
	γ Energy lab (MeV)	π^0 Mom. lab (MeV/c)	π^\pm Mom. CMS (MeV/c)		
$D_s^+ \pi^0$...	350	...	87 320	6.4
$D_s^+ \gamma$	500	133 398	12
$D_s^+ \pi^0 \gamma$	135	400	...	170 341	2.4
$D_s^+ \pi^0 \pi^0$...	250	...	17 437	0.4
$D_s^+ \gamma \gamma$	170	575 765	7.9
$D_s^+ \pi^+$	300	143 149	13
$D_s^+ \pi^-$	300	219 466	13
$D_s^+ \pi^+ \pi^-$	250	154 496	6.8

- (ii) A minimum energy (for γ) and/or momentum calculated in the laboratory (for π^0) or center-of-mass (for π^\pm) frame of reference

For the minimum p^* , it is important to choose the same value for all final-state combinations in order to minimize systematic uncertainties in the branching ratios. A minimum value of $p^* > 3.2$ GeV/ c is chosen as a reasonable compromise. Values for the remaining selection requirements are chosen separately for each final-state combination. The results are listed in Table II.

The MC samples can be used to estimate the approximate efficiency for detecting a signal with a p^* of at least 3.2 GeV/ c after applying the above selection requirements. The resulting efficiencies vary between 0.4% and 13% (see Table II).

VIII. CROSS SECTION NOTATION

To report production yields of a particular $c\bar{s}$ meson D_Y to a particular final-state $D_s^+ X$, the following quantity $\bar{\sigma}(D_Y \rightarrow D_s^+ X)$ is defined:

$$\begin{aligned} \bar{\sigma}(D_Y \rightarrow D_s^+ X) &\equiv \sigma(e^+e^- \rightarrow D_Y, p_Y^* > 3.2 \text{ GeV}/c) \\ &\times \mathcal{B}(D_Y \rightarrow D_s X) \\ &\times \mathcal{B}(D_s^+ \rightarrow \phi \pi^+, \phi \rightarrow K^+ K^-), \end{aligned} \quad (8)$$

where the cross section σ is defined for a center-of-mass momentum p^* above 3.2 GeV/ c . The quantity $\bar{\sigma}$ is calculated by taking the number of $D_Y \rightarrow D_s^+ X$ decays observed in the data, correcting for efficiency using the appropriate MC sample (restricted to $p^* > 3.2$ GeV/ c), correcting for the relative $D_s^+ \rightarrow \phi \pi^+$ yield as calculated in Sec. VI, and dividing by the luminosity (232 fb $^{-1}$). A relative systematic uncertainty of 1.2% is introduced to account for the uncertainty in the absolute luminosity.

There is no attempt to correct the cross section for radiative effects (such as initial-state radiation). Since a reasonably accurate representation of such radiative effects is included in our MC samples, the calculation of selection efficiencies from these samples is accurate enough for the purposes of this paper.

IX. THE $D_s^+ \pi^0$ FINAL STATE

Shown in Fig. 7 is the invariant mass distribution of the $D_s^+ \pi^0$ combinations after all selection requirements are fulfilled. Signals from $D_s^*(2112)^+$ and $D_{sJ}^*(2317)^+$ decay are evident. An unbinned likelihood fit is applied to this mass distribution in order to extract the parameters and yield of the $D_{sJ}^*(2317)^+$ signal and upper limits on $D_{sJ}^*(2460)^+$ decay. The likelihood fit includes six distinct sources of $D_s^+ \pi^0$ combinations:

- (i) $D_{sJ}^*(2317)^+ \rightarrow D_s^+ \pi^0$ decay
- (ii) $D_{sJ}^*(2460)^+ \rightarrow D_s^+ \pi^0$ decay (hypothetical)
- (iii) $D_s^*(2112)^+ \rightarrow D_s^+ \pi^0$ decay

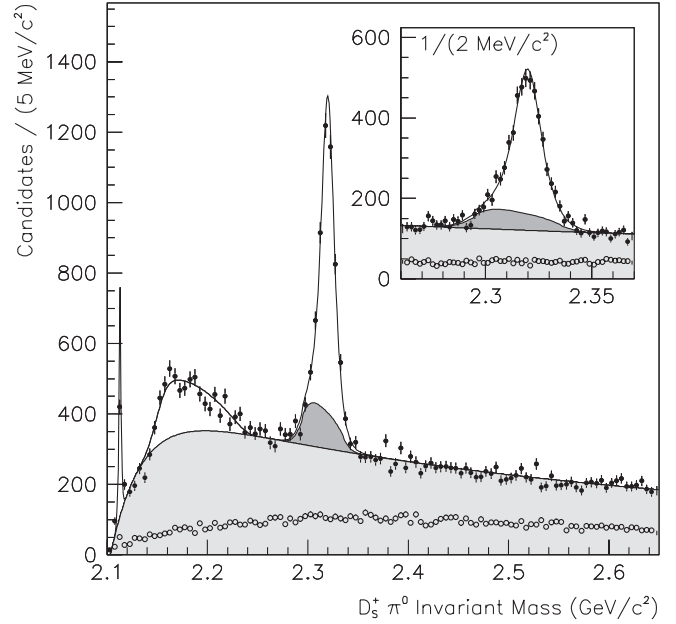


FIG. 7. The invariant mass distribution for (solid points) $D_s^+ \pi^0$ candidates and (open points) the equivalent using the D_s^+ sidebands. The curve represents the likelihood fit described in the text. Included in this fit is (light shade) a contribution from combinatorial background and (dark shade) the reflection from $D_{sJ}(2460)^+ \rightarrow D_s^*(2112)^+ \pi^0$ decay. The inset highlights the details near the $D_{sJ}(2317)^+$ mass.

- (iv) A reflection from $D_s^*(2112)^+ \rightarrow D_s^+ \gamma$ decay in which an unassociated γ particle is added to form a false π^0 candidate
- (v) A reflection from $D_{sJ}(2460)^+ \rightarrow D_s^*(2112)^+ \pi^0$ decay in which the γ from the $D_s^*(2112)^+$ decay is missing
- (vi) Combinatorial background from unassociated D_s^+ and π^0 mesons

The probability density function (PDF) used to describe the mass distribution of each of these sources is described below.

As shown in Fig. 8(a), the reconstructed mass distribution of the $D_{sJ}^*(2317)^+ \rightarrow D_s^+ \pi^0$ decay, as predicted by MC, has non-Gaussian tails and is slightly asymmetric. To describe this shape, the MC sample is fit to a modified Lorentzian function $F_L(m)$:

$$F_L(m) = a_3 \frac{|1 + a_4 \delta + a_5 \delta^3|}{(1 + \delta^2)^{a_6}}, \quad \delta \equiv (m - a_1)/a_2, \quad (9)$$

where a_1 and a_2 correspond roughly to a mean and width, respectively. This function is simply a convenient parameterization of detector resolution. The fit results are shown in Fig. 8(a). A similar procedure is used for the hypothetical $D_{sJ}(2460)^+ \rightarrow D_s^+ \pi^0$ decay [Fig. 8(b)].

The 350 MeV/ c π^0 momentum requirement removes the majority of $D_s^*(2112)^+ \rightarrow D_s^+ \pi^0$ decays. The remain-

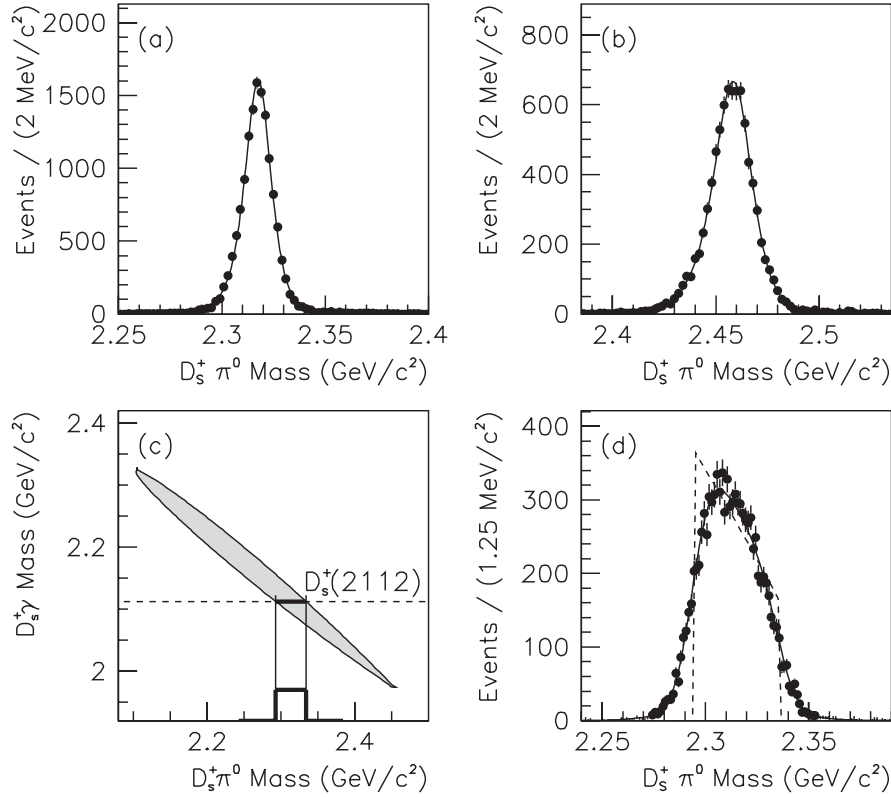


FIG. 8. The reconstructed $D_s^+ \pi^0$ invariant mass spectrum from (a) $D_{sJ}^*(2317)^+$ and (b) $D_{sJ}(2460)^+$ MC samples. The fit function of Eq. (9) is overlaid. (c) The projection of $D_s^+ \pi^0$ mass for subresonant $D_{sJ}(2460)^+$ decay through the $D_s^*(2112)^+$ meson is restricted to a narrow range centered around 2313.4 MeV/ c^2 . (d) The reconstructed $D_s^+ \pi^0$ invariant mass spectrum for the $D_{sJ}(2460)^+$ reflection from MC simulation. The solid curve is the fit function. The dashed curve is the same fit function with the Gaussian smearing removed.

ing signal is modeled using a distribution $J(m)$ of Gaussians:

$$J(m) = a_1 \int_{a_3}^{a_4} \frac{1}{a_4 \sigma^2} \exp[-(m - a_2)^2 / 2\sigma^2] d\sigma. \quad (10)$$

The parameters a_3 and a_4 of this function are determined using a fit to a suitable MC sample. The mean mass a_2 is set equal to 2112.9 MeV/ c^2 (0.5 MeV/ c^2 higher than the PDG value [15]) to match the data.

A reflection in $D_s^+ \pi^0$ produced by $D_s^*(2112)^+ \rightarrow D_s^+ \gamma$ decay appears as a broad distribution peaking at a mass of approximately 2.17 GeV/ c^2 . This reflection is produced by fake π^0 candidates consisting of the γ particle from $D_s^*(2112)^+$ decay combined with unassociated γ candidates. Kinematics limit this reflection to $D_s^+ \pi^0$ masses above the quadrature sum of D_s^+ and π^0 meson masses (approximately 2.1167 GeV/ c^2). This distribution falls gradually as mass is increased due to the rapidly falling inclusive γ energy spectrum. Detector resolution tends to smear the lower kinematic mass limit. To model this reflection, a quadratic function with a sharp lower mass cutoff is convoluted with a Gaussian distribution. The parameters of this function are determined directly from the $D_s^+ \pi^0$ data sample.

The $D_{sJ}(2460)^+$ reflection requires careful attention because it appears directly under the $D_{sJ}^*(2317)^+$ signal. This reflection is produced by the $D_s^+ \pi^0$ projection of $D_{sJ}(2460)^+ \rightarrow D_s^*(2112)^+ \pi^0$ decay [in which the γ from $D_s^*(2112)^+$ decay is ignored]. A kinematic calculation [Fig. 8(c)] of the $D_{sJ}(2460)^+$ Dalitz distribution predicts that this reflection, at the limit of perfect resolution and efficiency, is a flat distribution in mass squared centered at a $D_s^+ \pi^0$ mass of 2313.4 MeV/ c^2 with a full width of 41.3 MeV/ c^2 [assuming a $D_{sJ}(2460)^+$ mass of 2458.0 MeV/ c^2].

The $D_{sJ}(2460)^+$ reflection is flat in mass squared only if the π^0 efficiency is constant. In practice this is not the case, as illustrated by the MC simulation [Fig. 8(d)]. To accommodate the nonconstant efficiency, the $D_s^+ \pi^0$ mass distribution from the MC sample is fit to a function consisting of a bounded quadratic function smeared by a double Gaussian. The result of the fit is shown in Fig. 8(d).

The threshold function $C(m)$ of Eq. (6) is used to represent the mass spectrum from combinatorial background where the threshold value a_1 is fixed to 2103.5 MeV/ c^2 , the sum of the assumed D_s^+ and π^0 masses. The remaining parameters of $C(m)$ are determined directly from the data.

The results of the likelihood fit to the $D_s^+ \pi^0$ mass spectrum is shown in Fig. 7. In this fit, the size, shape,

and mean mass of the $D_{sJ}(2460)^+$ reflection are fixed to values consistent with the yield and mass results determined in Sec. XI of this paper. The yield of $D_s^*(2112)^+$ and $D_{sJ}^*(2317)^+$ decay and the $D_{sJ}^*(2317)^+$ mass is allowed to vary to best match the data. A $D_{sJ}^*(2317)^+$ mass of $(2319.6 \pm 0.2) \text{ MeV}/c^2$ is obtained (statistical error only). A total of 3180 ± 80 $D_{sJ}^*(2317)^+$ decays are found.

The fit includes a hypothetical contribution from $D_{sJ}(2460)^+ \rightarrow D_s^+ \pi^0$ in the form of a line shape of fixed shape and mass. The result is a yield of -40 ± 50 (statistical errors only). The size of this yield is small enough that the curve cannot be distinguished in Fig. 7.

The $D_{sJ}(2460)^+$ reflection arises from contamination from $D_s^*(2112)^+$ decay. It is an interesting exercise to identify and separate some of this background. This can be accomplished by searching for any γ candidates that, when combined with the D_s^+ in the same event, produce a $D_s^+ \gamma$ mass within $15 \text{ MeV}/c^2$ of the $D_s^*(2112)^+$ mass. Those $D_s^+ \pi^0$ combinations in which such a match is not found will contain a smaller proportion of $D_{sJ}(2460)^+$ reflection, whereas the remaining $D_s^+ \pi^0$ combinations will contain fewer $D_{sJ}^*(2317)^+$ decays. This is indeed the case as illustrated in Fig. 9. The same likelihood fit procedure used for the entire sample is repeated for these $D_s^+ \pi^0$ subsamples, including the MC prediction of the yield and shape of the $D_{sJ}(2460)^+$ reflection. The fit results are consistent with the data.

As can be seen in Figs. 7 and 9, the $D_{sJ}^*(2317)^+$ line shape derived from the MC simulation and used unchanged in the likelihood describes the data well. Since the MC simulation is configured with an intrinsic width (0.1 MeV) nearly indistinguishable from zero, it follows that the data are consistent with a zero width $D_{sJ}^*(2317)^+$ meson.

To extract a 95% C.L. upper limit on the intrinsic $D_{sJ}^*(2317)^+$ width, the $D_{sJ}^*(2317)^+$ line shape is convolved with a relativistic Breit-Wigner function $\sigma_J(m)$ with con-

stant width Γ :

$$\sigma_J(m) \propto \frac{m_0 \Gamma}{(m_0^2 - m^2)^2 + m_0^2 \Gamma^2}. \quad (11)$$

The fit is then repeated in its entirety at incremental steps in Γ to produce a likelihood curve. Integrating this curve as a function of Γ produces a 95% C.L. upper limit of $\Gamma < 1.9 \text{ MeV}$ (statistical error only).

In order to produce an estimate of $D_{sJ}^*(2317)^+$ yield, the fit results must be corrected for selection efficiency. This efficiency is calculated using a $D_{sJ}^*(2317)^+$ MC sample and is p^* dependent. Since the p^* distribution observed in data does not exactly match the MC simulation, it is important to take into account this p^* dependence. Two methods are used to do this. The first is to weight each $D_s^+ \pi^0$ combination by the inverse of the selection efficiency before applying a likelihood fit. After correcting for absolute $D_s^+ \rightarrow \phi \pi^+$ yield (Sec. VI), the result is

$$N(D_{sJ}^*(2317)^+ \rightarrow D_s^+ \pi^0, D_s^+ \rightarrow \phi \pi^+) = 26290 \pm 650$$

for $p^* > 3.2 \text{ GeV}/c$ (statistical error only).

The second method is to divide the $D_s^+ \pi^0$ sample into bins of p^* . A likelihood fit is applied to each bin and the yield corrected for the average selection efficiency in that bin. The result is the p^* distribution shown in Fig. 10. The total yield from this method is 26470 ± 660 (statistical error only).

The systematic uncertainties for the $D_{sJ}^*(2317)^+$ mass and yield are summarized in Table III. The uncertainties in $D_{sJ}(2460)^+$ yield are calculated in the same fashion. The assumed D_s^+ mass value and the 1% relative uncertainty in the EMC energy scale are the two largest contributors to the error on the $D_{sJ}^*(2317)^+$ mass. Uncertainties in the signal shape produce the largest uncertainties in $D_{sJ}^*(2317)^+$ yield and width.

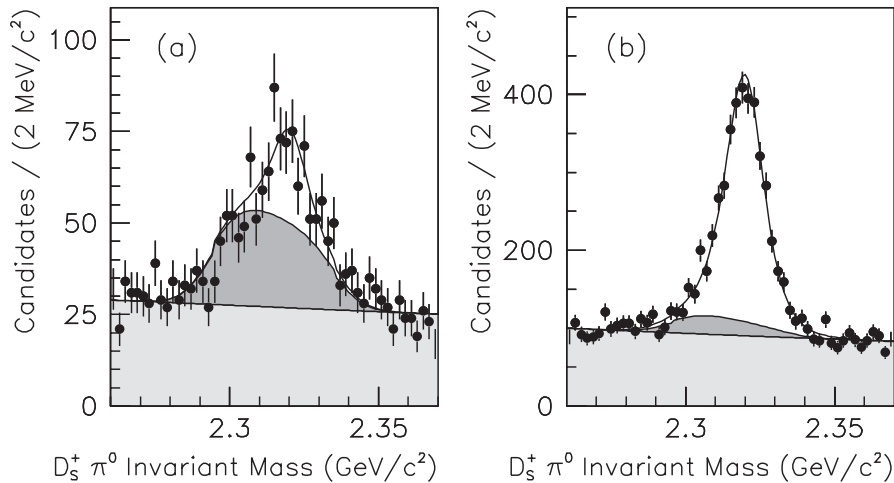


FIG. 9. Fit results near the $D_{sJ}^*(2317)^+$ peak for the $D_s^+ \pi^0$ sample divided into combinations (a) with and (b) without a D_s^+ consistent with $D_s^*(2112)^+ \rightarrow D_s^+ \gamma$ decay. The curves and shaded regions, as described in Fig. 7, represent the result of a likelihood fit.

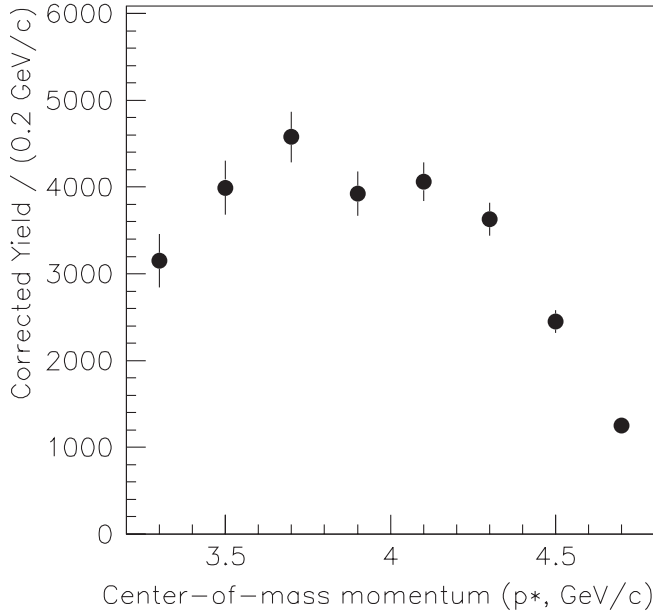


FIG. 10. Corrected $D_{sJ}^*(2317)^+ \rightarrow D_s^+ \pi^0$ yield as a function of p^* .

For example, the amount of $D_{sJ}(2460)^+$ reflection is proportional to the $D_{sJ}(2460)^+$ yield, which, as will be discussed in Sec. XI, has an 11% uncertainty. Adjusting the contribution of this reflection in the fit with no other changes produces a relative uncertainty of 2.0% in the $D_{sJ}^*(2317)^+$ yield with little change in the $D_{sJ}^*(2317)^+$ mass and width limit. If the likelihood fit is allowed to choose a $D_{sJ}(2460)^+$ reflection yield that best matches the data, little change in either the $D_{sJ}^*(2317)^+$ mass or yield is observed. The limit on the intrinsic width, however, increases to 3.4 MeV, since reducing the $D_{sJ}(2460)^+$ reflection allows the observed mass line shape to accommodate a larger intrinsic $D_{sJ}^*(2317)^+$ width.

TABLE III. A summary of systematic uncertainties for the $D_{sJ}^*(2317)^+$ mass and yield from the analysis of the $D_s^+ \pi^0$ final state.

Source	Mass (MeV/ c^2)	Relative yield (%)
D_s^+ mass	0.6	...
EMC energy scale	1.3	...
$D_{sJ}(2460)^+$ reflection size	<0.1	2.0
$D_{sJ}(2460)^+$ mass	0.1	0.7
Detector resolution	<0.1	3.2
$D_s^*(2112)^+$ reflection model	<0.1	0.4
D_s^+ efficiency	...	3.9
π^0 efficiency	...	3.0
p^* distribution	...	0.6
$D_s^+ \rightarrow \phi \pi^+$ yield	...	3.9
Quadrature sum	1.4	7.4

Another uncertainty that has a similar effect is the assumed $D_s^+ \pi^0$ mass resolution. Small variations in resolution, consistent with comparisons of data and MC simulation of other known particles, can change the $D_{sJ}^*(2317)^+$ line shape sufficiently to lower or raise yields by 3.2%. Allowing better reconstructed resolution provides more room for a large intrinsic width, raising the 95% C.L. for Γ to 3.0 MeV.

Other uncertainties in the $D_{sJ}^*(2317)^+$ yield include the accuracy ($\pm 3\%$) of the MC prediction of π^0 efficiency, the difference of the two methods for correcting for p^* -dependent efficiency, and the $D_s^+ \rightarrow \phi \pi^+$ branching fraction. The total systematic uncertainty is calculated from the quadrature sum of all sources. The result is the following $D_{sJ}^*(2317)^+$ mass:

$$m = (2319.6 \pm 0.2(\text{stat.}) \pm 1.4(\text{syst.})) \text{ MeV}/c^2,$$

and the following yields:

$$\bar{\sigma}(D_{sJ}^*(2317)^+ \rightarrow D_s^+ \pi^0) = (115.8 \pm 2.9 \pm 8.7) \text{ fb},$$

$$\bar{\sigma}(D_{sJ}(2460)^+ \rightarrow D_s^+ \pi^0) = (-1.0 \pm 1.4 \pm 0.1) \text{ fb},$$

where the first error is statistical and the second is systematic.

As can be seen in Table III, the determination of the $D_{sJ}^*(2317)^+$ mass is limited by the understanding of the EMC energy scale. A more primitive calculation of this energy scale was used in a previous estimate of the $D_{sJ}^*(2317)^+$ mass from this collaboration [4], resulting in an mass estimate that is 2.3 MeV/ c^2 lighter than the estimate presented here. The associated systematic uncertainty in this previous work was calculated incorrectly also. The central value and systematic uncertainty in mass reported here reflects the current best understanding of these calibration issues.

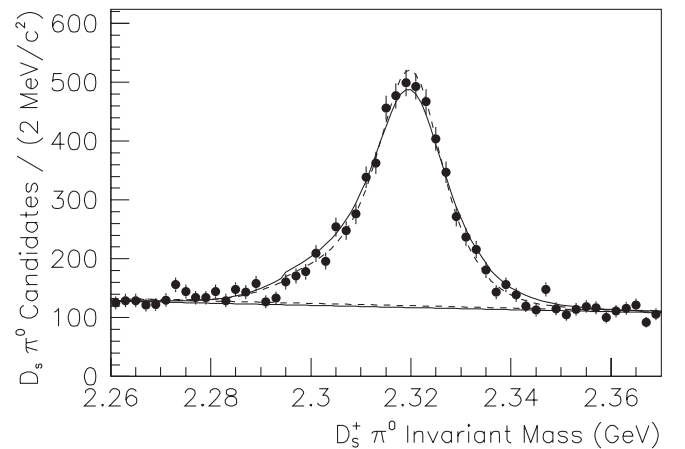


FIG. 11. Likelihood fit results for a $D_{sJ}^*(2317)^+$ meson of intrinsic width (dashed line) $\Gamma = 0$ and (solid line) $\Gamma = 3.8$ MeV. Shown in comparison is the mass distribution (solid points) for the $D_s^+ \pi^0$ candidates.

For the sake of simplicity, in order to incorporate systematic effects into a limit on Γ , the least strict limit obtained from the various systematic checks is quoted. This produces a 95% C.L. of $\Gamma < 3.8$ MeV. The line shape produced by this limit is illustrated in Fig. 11.

X. THE $D_s^+ \gamma$ FINAL STATE

The $D_s^+ \gamma$ mass distribution using γ candidates with loose (150 MeV) and final (500 MeV) minimum energy requirements is shown in Fig. 12. Some structure in the vicinity of the $D_{sJ}^*(2317)^+$ and $D_{sJ}(2460)^+$ masses becomes apparent once the tighter energy requirements are applied. The looser requirement is useful for studying the $D_s^*(2112)^+$ peak. A fit to that peak consisting of two Gaussians on top of a polynomial background function results in a peak $D_s^*(2112)^+$ mass of 2113.8 MeV/ c^2 and a yield of 75 000 decays, both with negligible statistical uncertainties.

An unbinned likelihood fit is applied to the final $D_s^+ \gamma$ mass distribution in order to extract the parameters and yield of the $D_{sJ}(2460)^+$ meson and upper limits on $D_{sJ}^*(2317)^+$ decay. For simplicity, the fit is performed only for masses between 2.15 and 2.85 GeV/ c^2 . The likelihood fit includes five distinct sources of $D_s^+ \gamma$ combinations:

- (i) $D_{sJ}(2460)^+ \rightarrow D_s^+ \gamma$ decay
- (ii) $D_{sJ}^*(2317)^+ \rightarrow D_s^+ \gamma$ decay (hypothetical)

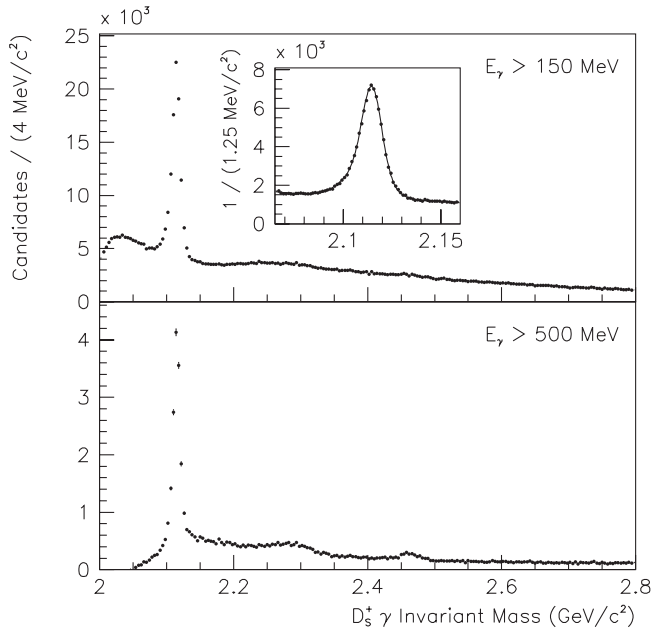


FIG. 12. The invariant $D_s^+ \gamma$ mass distribution using γ candidates with loose (150 MeV) and final (500 MeV) energy requirements. The insert focuses on the region of the $D_s^*(2112)^+$ meson using the loose energy requirement. The curve represents the fit described in the text.

- (iii) A reflection from $D_{sJ}^*(2317)^+ \rightarrow D_s^+ \pi^0$ decay in which only one of the γ particles from π^0 decay is included
- (iv) A reflection from $D_{sJ}(2460)^+ \rightarrow D_s^*(2112)^+ \pi^0$ decay in which only one of the γ particles from π^0 decay is included
- (v) Background from both unassociated D_s^+ and γ mesons and the high-mass tail from $D_s^*(2112)^+ \rightarrow D_s^+ \gamma$ decay

The PDF used to describe the mass distribution of each of these sources is described below.

As shown in Fig. 13(b), the reconstructed mass distribution of the $D_{sJ}(2460)^+ \rightarrow D_s^+ \gamma$ decay, as predicted by MC, has a long, low mass tail. To describe this shape, the MC sample is fit to a modified Lorentzian function $F_{L2}(m)$:

$$F_{L2}(m) = a_3 \frac{|1 + a_4 \delta + a_5 \delta^2 + a_6 \delta^3|}{(1 + \delta^2)^{a_7}}, \quad (12)$$

$$\delta \equiv (m - a_1)/a_2.$$

The fit results are shown in Fig. 13(b). A similar procedure is used for the hypothetical $D_{sJ}^*(2317)^+ \rightarrow D_s^+ \gamma$ decay [Fig. 13(a)].

Ignoring resolution effects, the $D_{sJ}^*(2317)^+$ reflection produces an invariant $D_s^+ \gamma$ mass distribution up to a maximum of approximately 140 MeV/ c^2 below the $D_{sJ}^*(2317)^+$ mass. Candidate selection requirements produce a distribution that peaks at this limit. Resolution effects smear this sharp peak producing the shape shown in Fig. 13(c), as predicted by MC. This distribution can be reasonably described (in the mass range of interest) by a bounded quadratic function convoluted with a double Gaussian. The $D_{sJ}(2460)^+$ reflection has a similar behavior near the $D_{sJ}^*(2317)^+$ mass [Fig. 13(d)]. Both distributions overlap the direct $D_{sJ}^*(2317)^+ \rightarrow D_s^+ \gamma$ decay.

The following function $D(m)$ is used to represent the remainder of the $D_s^+ \gamma$ distribution:

$$D(m) = 1 + a_1 \exp[-(m - a_3)^2/a_2]. \quad (13)$$

This includes combinatorial background along with any tail from $D_s^*(2112)^+ \rightarrow D_s^+ \gamma$ decay. The MC simulation fails to reproduce the shape of this background, either due to unknown $c\bar{s}$ contributions (for example, higher resonant states) or unexpected behavior of the tail of the distribution from $D_s^*(2112)^+$ decay. This issue, combined with the complex shapes associated with the $D_{sJ}^*(2317)^+$ and $D_{sJ}(2460)^+$ reflections, leads to considerable systematic uncertainty in the fit. Likelihood fits under several different conditions are attempted in order to understand the uncertainty.

One fit that produces a good representation of the data is shown in Fig. 14. In this fit, all parameters except the upper mass limit of the $D_{sJ}^*(2317)^+$ reflection are allowed to vary. The estimated raw $D_{sJ}(2460)^+$ [$D_{sJ}^*(2317)^+$] yield from

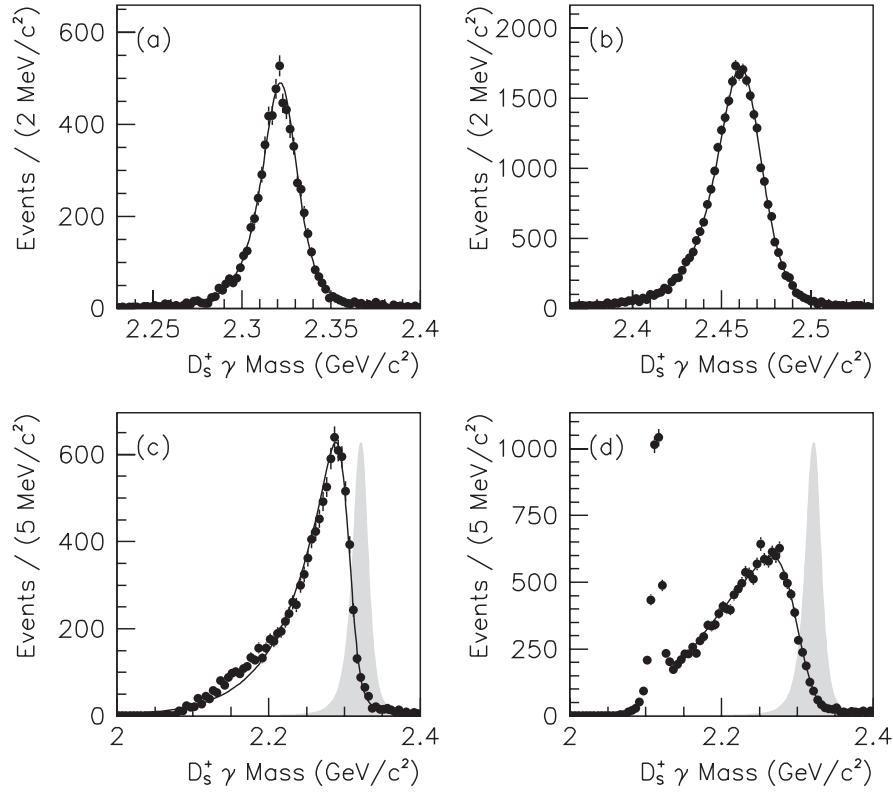


FIG. 13. The reconstructed $D_s^+ \gamma$ invariant mass spectrum from MC samples for (a) $D_{sJ}^*(2317)^+$ and (b) $D_{sJ}(2460)^+$ decay and (c) $D_{sJ}^*(2317)^+ \rightarrow D_s^+ \pi^0$ and (d) $D_{sJ}(2460)^+ \rightarrow D_s^*(2112)^+ \pi^0$ reflections. The curves are the fit functions described in the text. The $D_{sJ}^*(2317)^+$ signal shapes from (a) and (b) are shown for comparison in (c) and (d) in gray.

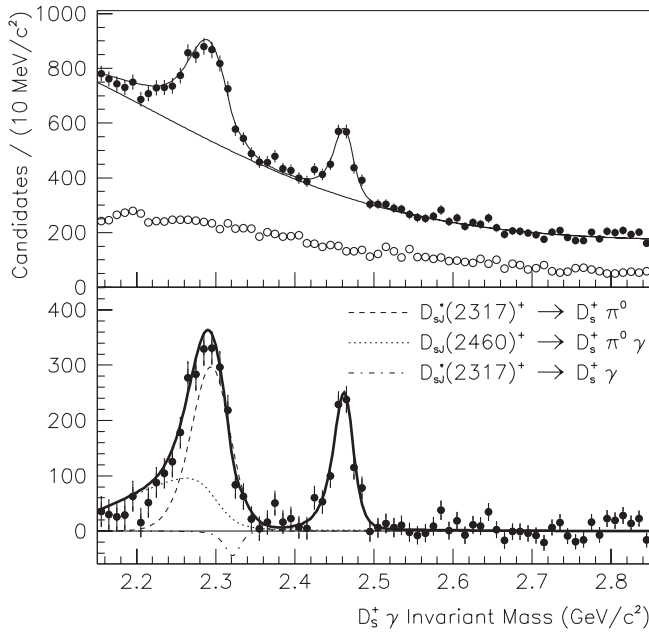


FIG. 14. An example likelihood fit to the $D_s^+ \gamma$ invariant mass distribution. The solid points in the top plot are the mass distribution. The open points are the D_s^+ sidebands, scaled appropriately. The bottom plot shows the same data after subtracting the background curve from the fit. Various contributions to the likelihood fit are also shown.

this fit is 920 ± 60 (-130 ± 130). The fitted $D_{sJ}(2460)^+$ mass is $(2459.5 \pm 1.2) \text{ MeV}/c^2$ (statistical errors only).

The $D_{sJ}(2460)^+$ signal is far enough removed from the $D_{sJ}^*(2317)^+$ and $D_{sJ}(2460)^+$ reflections that accurate mass and yield results are obtained. The same two methods described in the previous section are used to estimate the $D_{sJ}(2460)^+$ yield. The first method, using p^* -dependent weights proportional to the inverse of efficiency, produces a corrected yield of

$$N(D_{sJ}(2460)^+ \rightarrow D_s^+ \gamma, D_s^+ \rightarrow \phi \pi^+) = 3270 \pm 230$$

for $p^* > 3.2 \text{ GeV}/c$ (statistical error only). The second method produces the p^* spectrum shown in Fig. 15. The total yield from the spectrum is 3080 ± 240 (statistical error only), approximately 6.2% lower than the first estimate.

Systematic uncertainties associated with the assumed PDFs for the background and reflection shapes are explored using different variations of the likelihood fit. Among the variations applied is an alternate description of the background shape:

$$D'(m) = 1 + a_1 \exp[-5(m - a_3)] + a_2/(m - a_3)^2. \quad (14)$$

In addition, the MC predictions for the size and shape of

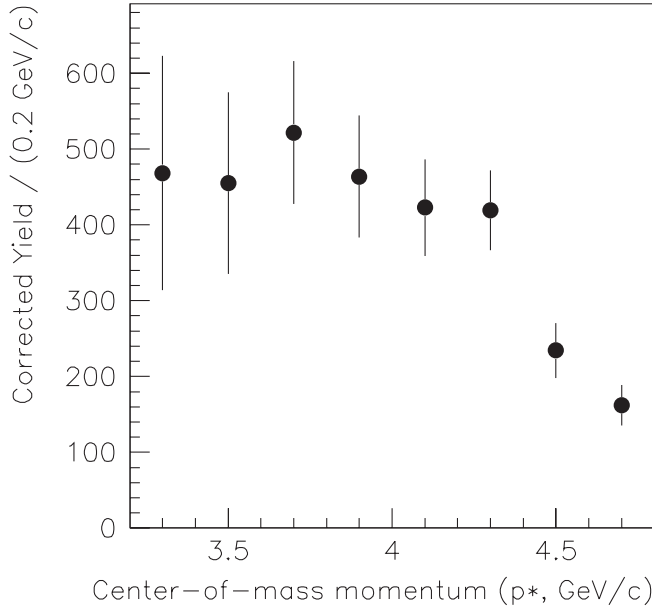


FIG. 15. Corrected $D_{sJ}(2460)^+ \rightarrow D_s^+ \gamma$ yield as a function of p^* .

the $D_{sJ}^*(2317)^+$ reflection are used unaltered (despite producing a fit of inferior quality). Large variations of raw $D_{sJ}^*(2317)^+$ yield of up to 490 events are observed.

The shape of the $D_{sJ}(2460)^+ \rightarrow D_s^+ \gamma$ signal is sensitive to several factors that are difficult to simulate exactly, including EMC energy resolution. Variations in the assumed resolution are used to study the associated systematic uncertainty in yield and mass. The result is an uncertainty of 3.5% in yield and no significant change in mass.

All systematic uncertainties for the $D_{sJ}(2460)^+$ mass and yield are listed in Table IV. The result is the following $D_{sJ}(2460)^+$ mass:

TABLE IV. A summary of systematic uncertainties for the $D_{sJ}(2460)^+$ mass and yield from the analysis of the $D_s^+ \gamma$ final state.

Source	Mass (MeV/ c^2)	Relative yield (%)
D_s^+ mass	0.6	...
EMC energy scale	3.7	...
$D_{sJ}^*(2317)^+$ mass	0.1	0.1
$D_{sJ}^*(2317)^+$ reflection shape	0.1	1.9
Detector resolution	<0.1	3.5
Background shape	0.5	3.3
D_s^+ efficiency	...	3.9
γ efficiency	<0.1	1.8
p^* distribution	...	6.3
$D_s^+ \rightarrow \phi \pi^+$ branching fraction	...	3.9
Quadrature sum	3.7	10.0

$$m = (2459.5 \pm 1.2(\text{stat.}) \pm 3.7(\text{syst.})) \text{ MeV}/c^2,$$

and the following yields:

$$\bar{\sigma}(D_{sJ}^*(2317)^+ \rightarrow D_s^+ \gamma) = (-2.4 \pm 2.3 \pm 8.9) \text{ fb},$$

$$\bar{\sigma}(D_{sJ}(2460)^+ \rightarrow D_s^+ \gamma) = (14.4 \pm 1.0 \pm 1.4) \text{ fb},$$

where the first error is statistical and the second is systematic.

XI. THE $D_s^+ \pi^0 \gamma$ FINAL STATE

The invariant mass spectrum for all selected $D_s^+ \pi^0 \gamma$ candidates is shown in Fig. 16(a). A $D_{sJ}(2460)^+$ signal is apparent. The shape of this signal is characterized by applying the following modified Lorentzian fit function F_{L3} :

$$F_{L3}(m) = a_3 \frac{|1 + a_4 \delta + a_5 \tan^{-1} 5 \delta|}{(1 + \delta^2)^{a_6}}, \quad (15)$$

$$\delta \equiv (m - a_1)/a_2,$$

to a $D_{sJ}(2460)^+ \rightarrow D_s^*(2112)^+ \pi^0$ MC sample [Fig. 16(b)]. A binned χ^2 fit to the $D_s^+ \pi^0 \gamma$ spectrum that includes this shape along with a polynomial description of the background produces a $D_{sJ}(2460)^+$ mass $(2459.5 \pm 2.0) \text{ MeV}/c^2$ and a yield of 560 ± 80 events (statistical errors only).

In the following, it is assumed that the $D_{sJ}(2460)^+$ meson decays to $D_s^+ \pi^0 \gamma$ entirely through either of the two kinematically allowed subresonant decay modes:

$$D_{sJ}(2460)^+ \rightarrow \left\{ \begin{array}{l} D_s^*(2112)^+ \pi^0 \\ D_{sJ}^*(2317)^+ \gamma \end{array} \right\} \rightarrow D_s^+ \pi^0 \gamma. \quad (16)$$

Because of a kinematic accident, the phase space of these two subresonant modes overlap, as illustrated in Fig. 17. It is therefore possible to remove background while retaining both subresonant decay modes by selecting $D_s^+ \pi^0 \gamma$ candidates in either a restricted range of $D_s^+ \pi^0$ mass or a restricted range of $D_s^+ \gamma$ mass. This analysis uses a requirement that the $D_s^+ \gamma$ mass must be within 20 MeV/ c^2 of the $D_s^*(2112)^+$ mass. As shown in Fig. 16(a), the resulting $D_s^+ \pi^0 \gamma$ mass distribution in this $D_s^+ \gamma$ signal window is considerably cleaner.

The $D_s^+ \gamma$ requirement introduces a source of background that peaks underneath the $D_{sJ}(2460)^+$ signal. This background is a reflection from $D_{sJ}^*(2317)^+ \rightarrow D_s^+ \pi^0$ decays that are not associated with any $D_{sJ}(2460)^+$ decay. The reflection arises because, as illustrated in Fig. 17, any $D_{sJ}^*(2317)^+$ signal that is combined with a γ candidate that produces a $D_s^+ \gamma$ mass near the $D_s^*(2112)^+$ meson results in a $D_s^+ \pi^0 \gamma$ mass near the $D_{sJ}(2460)^+$ meson. If the $D_s^+ \gamma$ mass requirement is shifted upwards or downwards, this $D_{sJ}^*(2317)^+$ reflection shifts up and down in $D_s^+ \pi^0 \gamma$ mass by a predictable amount.

Another type of background that behaves similarly to the $D_{sJ}^*(2317)^+$ reflection is $D_{sJ}(2460)^+ \rightarrow D_s^+ \pi^0 \gamma$ decay in

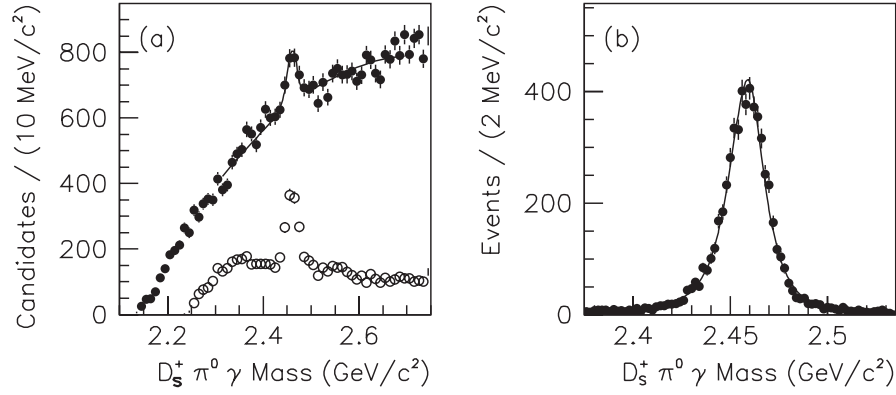


FIG. 16. (a) The sample of $D_s^+ \pi^0 \gamma$ candidates shown in solid points. The fit described in the text is overlaid. The open points are those candidates which fall in a restricted $D_s^+ \gamma$ mass range. (b) The reconstructed $D_s^+ \pi^0 \gamma$ invariant mass spectrum from a $D_{sJ}(2460)^+ \rightarrow D_s^*(2112)^+ \pi^0$ MC sample. The fit function of Eq. (15) is overlaid.

which the wrong γ candidate is chosen. This type of background is slightly wider and smaller than the $D_{sJ}^*(2317)^+$ reflection but otherwise has a similar mass distribution. To describe this background contribution, it is assumed that the $D_{sJ}(2460)^+$ decays entirely through $D_s^*(2112)^+ \pi^0$ and is produced at a rate comparable to previous measurements. Both assumptions need not be entirely accurate since this background has a relatively small contribution.

To characterize the $D_{sJ}^*(2317)^+$ and $D_{sJ}(2460)^+$ reflections, upper and lower $D_s^+ \gamma$ mass selection windows are

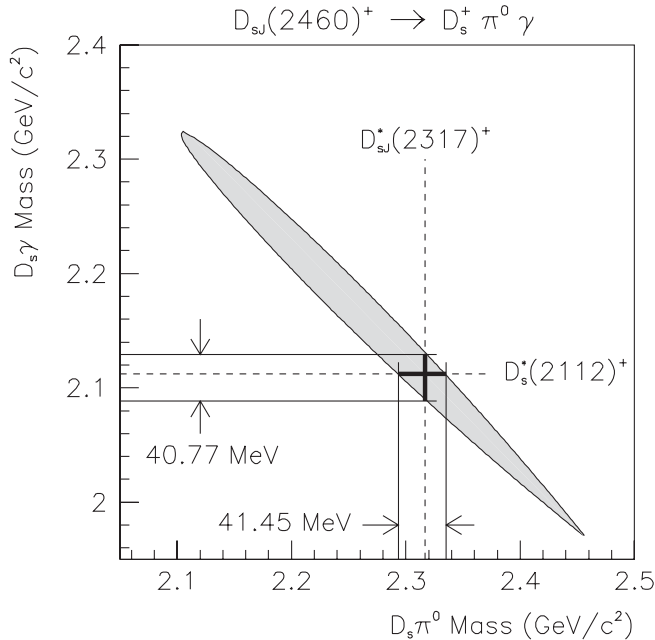


FIG. 17. The light gray region indicates the range of $D_s^+ \pi^0$ and $D_s^+ \gamma$ mass that is kinematically allowed in the decay of an object of mass 2458.0 MeV/c² to $D_s^+ \pi^0 \gamma$. The lines mark the kinematic space associated with decays which proceed through an intermediate $D_s^*(2112)^+$ or $D_{sJ}^*(2317)^+$ meson.

chosen centered at ± 60 MeV/c² away from the $D_s^*(2112)^+$ mass. The mass distribution from MC samples of $D_{sJ}^*(2317)^+ \rightarrow D_s^+ \pi^0$ and $D_{sJ}(2460)^+ \rightarrow D_s^*(2112)^+ \gamma$ decay are shown in Fig. 18 for the signal and two sideband $D_s^+ \gamma$ mass windows. The shape of the two combined reflections in all three cases can be successfully described by a fit to a Gaussian.

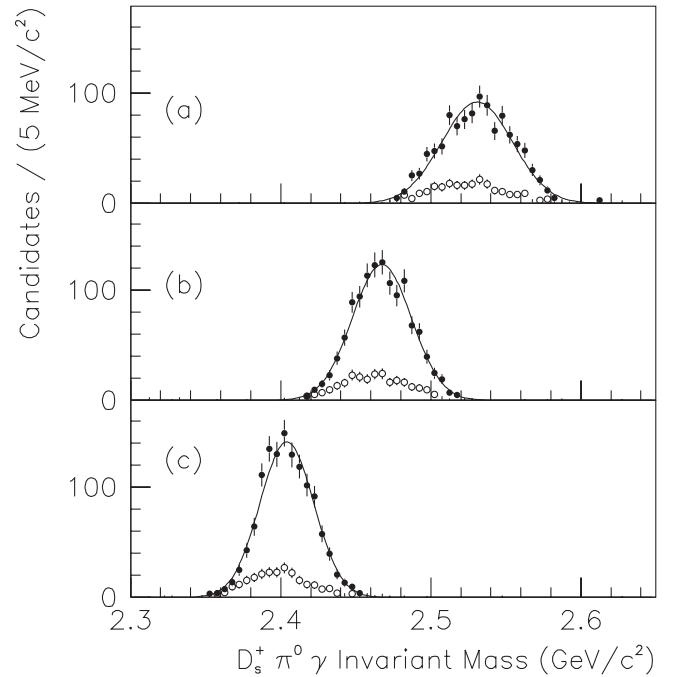


FIG. 18. The combined $D_s^+ \pi^0 \gamma$ invariant mass distribution (solid points) as obtained from MC samples for the combination of the $D_{sJ}^*(2317)^+$ reflection and $D_{sJ}(2460)^+ \rightarrow D_s^*(2112)^+ \pi^0$ decays in which the incorrect γ is chosen. The $D_{sJ}(2460)^+$ contribution alone is shown in open points. Shown are the (a) upper, (b) signal, and (c) lower $D_s^+ \gamma$ mass selection windows. The curves are fits to Gaussian distributions.

To determine the mass, width, and yield of the $D_{sJ}(2460)^+$ meson, an unbinned likelihood fit is applied to the $D_s^+ \pi^0 \gamma$ mass distribution of candidates selected in the $D_s^+ \gamma$ signal window. This fit includes the following contributions:

- (i) $D_{sJ}(2460)^+ \rightarrow D_s^+ \pi^0 \gamma$ decay
- (ii) The combined reflections from $D_{sJ}^*(2317)^+ \rightarrow D_s^+ \pi^0$ decay and from $D_{sJ}(2460)^+ \rightarrow D_s^*(2112)^+ \gamma$ decay in which the incorrect γ candidate is chosen
- (iii) A reflection from $D_s^*(2112)^+ \rightarrow D_s^+ \gamma$ decay in which an unassociated γ candidate is added to form a fake π^0 candidate
- (iv) Smooth background sources that do not have any peaking behavior

The $D_s^*(2112)^+ \rightarrow D_s^+ \gamma$ reflection is similar to that observed in $D_s^+ \pi^0$ combinations (see, for example, Fig. 7). The smooth background is represented by the $C(m)$ function described in Eq. (6).

Two similar fits excluding the $D_{sJ}(2460)^+$ signal are applied to the upper and lower $D_s^+ \gamma$ mass samples. These fits suggest that the MC prediction of the absolute rate of the $D_s^*(2112)^+ \rightarrow D_s^+ \gamma$ reflection is approximately 21% too low. The fit models are adjusted accordingly. The fit

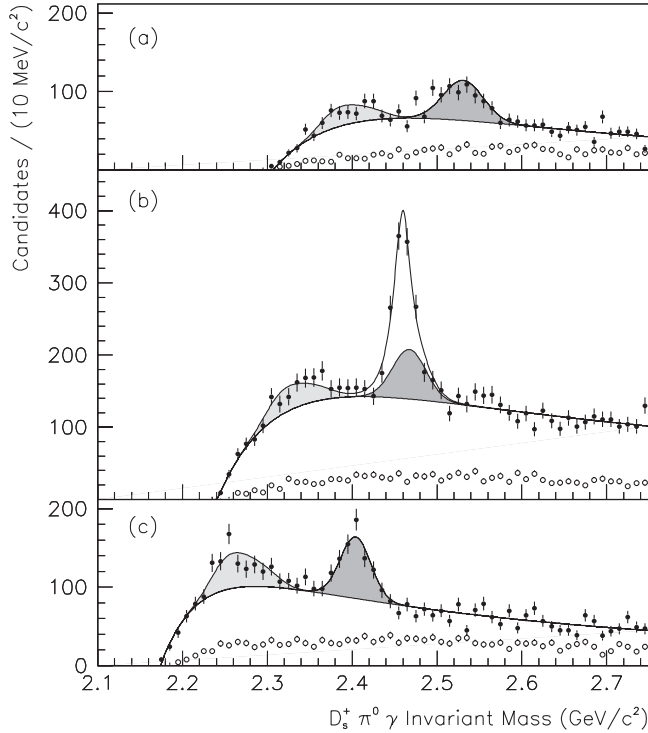


FIG. 19. The invariant mass distribution of $D_s^+ \pi^0 \gamma$ candidates in the (a) upper, (b) signal, and (c) lower $D_s^+ \gamma$ mass selection windows for (solid points) the D_s^+ signal and (open points) D_s^+ sideband samples. The curves represent the fits described in the text. The dark gray (light gray) region corresponds to the predicted contribution from the $D_{sJ}^*(2317)^+$ [$D_s^*(2112)^+$] reflection.

results for all three $D_s^+ \gamma$ mass ranges after this adjustment are shown in Fig. 19. The result is a $D_{sJ}(2460)^+$ mass of (2458.6 ± 1.3) MeV/ c^2 and a raw yield of 560 ± 40 events (statistical errors only).

Although the overall size of the $D_{sJ}^*(2317)^+ \rightarrow D_s^+ \pi^0$ reflection is allowed to vary, the MC prediction for the relative contributions in the three $D_s^+ \gamma$ mass windows is preserved. Since the size of this reflection is adequately modeled in the two $D_s^+ \gamma$ sidebands, there is some confidence that the size is well established in the $D_s^+ \gamma$ signal window.

Note that the size of the smooth background is relatively larger in the signal $D_s^+ \gamma$ window due to contributions from $D_s^*(2112)^+ \rightarrow D_s^+ \gamma$ decay. In addition, if there were significant nonresonant contributions to $D_{sJ}(2460)^+$ decay, peaks at the $D_{sJ}(2460)^+$ mass would be visible in the two $D_s^+ \gamma$ sidebands. No such evidence is visible.

The two methods described in the two previous sections are used to estimate the $D_{sJ}(2460)^+$ yield. The first method, using p^* dependent weights proportional to the inverse of efficiency, produces a corrected yield of

$$N(D_{sJ}(2460)^+ \rightarrow D_s^+ \pi^0 \gamma, D_s^+ \rightarrow \phi \pi^+) = 9690 \pm 790$$

for $p^* > 3.2$ GeV/ c (statistical error only). The second method produces the p^* spectrum shown in Fig. 20. The total yield from the spectrum is 9890 ± 810 (statistical error only).

The systematic uncertainties in the mass and yield of the $D_{sJ}(2460)^+$ meson are shown in Table V. As described previously, the size of the $D_{sJ}^*(2317)^+$ reflection was adjusted in the fit to match the $D_s^+ \gamma$ sideband samples. If the size of the reflection is taken unchanged from MC predic-

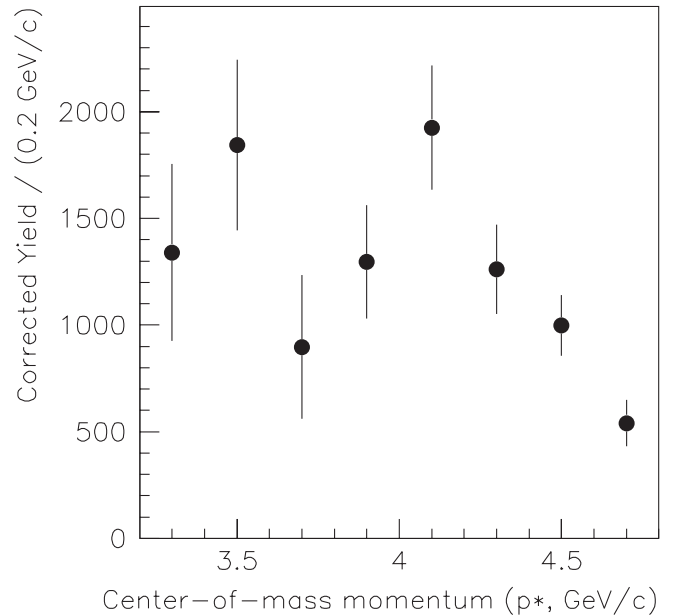


FIG. 20. Corrected $D_{sJ}(2460)^+ \rightarrow D_s^+ \pi^0 \gamma$ yield as a function of p^* .

TABLE V. A summary of systematic uncertainties for the $D_{sJ}(2460)^+$ mass and yield from the analysis of the $D_s^+ \pi^0 \gamma$ final state.

Source	Mass (MeV/ c^2)	Relative yield (%)
D_s^+ mass	0.6	...
EMC energy scale	2.4	...
$D_{sJ}^*(2317)^+$ reflection size	0.3	7.3
$D_{sJ}^*(2317)^+$ mass	0.1	1.2
Detector resolution	<0.1	2.1
$D_s^*(2112)^+$ reflection model
Fit method	...	1.4
D_s^+ efficiency	...	3.9
π^0 and γ efficiency	...	3.0
p^* distribution	...	2.1
$D_s^+ \rightarrow \phi \pi^+$ yield	...	3.9
Quadrature sum	2.5	10.2

tions, the $D_{sJ}(2460)^+$ yield increases by 7.3%. A second likelihood fit described later in this section used to distinguish between the two $D_{sJ}(2460)^+$ subresonant decay modes also produces an estimate of $D_{sJ}(2460)^+$ yield. The difference between the two fits is treated as a systematic uncertainty. The total $D_{sJ}(2460)^+$ yield, without distinguishing between the two possible subresonant decay modes, is measured to be

$$\sigma(D_{sJ}(2460)^+ \rightarrow D_s^+ \pi^0 \gamma) = (42.7 \pm 3.5 \pm 4.2) \text{ fb},$$

where the first error is statistical and the second is systematic. The complete $D_{sJ}(2460)^+$ mass result is

$$m = (2458.6 \pm 1.0(\text{stat.}) \pm 2.5(\text{syst.})) \text{ MeV}/c^2.$$

The $D_{sJ}(2460)^+$ signal PDF used in the likelihood fit of Fig. 19 includes a $D_{sJ}(2460)^+$ intrinsic width of $\Gamma = 0.1 \text{ MeV}$. Larger intrinsic widths do not result in any significant improvement of the fit. After applying the

same likelihood-integration technique described in Sec. IX for the $D_s^+ \pi^0$ final state, and including the systematic effects listed in Table V, the result is a 95% C.L. limit of $\Gamma < 6.3 \text{ MeV}$.

Having established a $D_{sJ}(2460)^+ \rightarrow D_s^+ \pi^0 \gamma$ signal, it is now necessary to distinguish between the two possible subresonant decay modes shown in Eq. (16). These two decay modes can be distinguished by their $D_s^+ \pi^0$ and $D_s^+ \gamma$ invariant mass distributions, as shown in Fig. 21. The distributions for the $D_{sJ}(2460)^+ \rightarrow D_s^*(2112)^+ \pi^0$ subresonant mode are determined using a MC sample. The reconstructed $D_s^+ \gamma$ mass distribution, which is relatively narrow [as it arises from $D_s^*(2112)^+$ decay], is represented by a χ^2 fit to the F_{L3} function [Eq. (15)]. The wider $D_s^+ \pi^0$ mass distribution is accurately modeled by a square function smeared by a double Gaussian. Both fits are shown in Fig. 21.

In contrast, for the $D_{sJ}(2460)^+ \rightarrow D_{sJ}^*(2317)^+ \gamma$ subresonant decay mode, the $D_s^+ \pi^0$ mass distribution is narrow and the $D_s^+ \gamma$ mass distribution is wide. The $D_s^+ \pi^0$ distribution is determined using a $D_{sJ}^*(2317)^+ \rightarrow D_s^+ \pi^0$ MC sample. The $D_s^+ \gamma$ distribution is calculated using the parameters determined from the $D_s^+ \pi^0$ distribution from $D_{sJ}(2460)^+ \rightarrow D_s^*(2112)^+ \pi^0$ described above converted to the appropriate kinematic range. The shapes assumed for both $D_{sJ}(2460)^+ \rightarrow D_{sJ}^*(2317)^+ \gamma$ mass projections are shown in gray in Fig. 21.

The $D_s^+ \pi^0$ and $D_s^+ \gamma$ mass distributions of the signal cannot be explored without correctly subtracting backgrounds from unassociated $D_s^*(2112)^+ \rightarrow D_s^+ \gamma$ and $D_{sJ}^*(2317)^+ \rightarrow D_s^+ \pi^0$ decay. This subtraction is performed by a two-dimensional unbinned likelihood fit applied to the $D_s^+ \pi^0$ and $D_s^+ \gamma$ mass distributions of the data. The likelihood fit is restricted to the data sample contained inside the grid shown in Fig. 22. This fit includes five sources of $D_s^+ \pi^0 \gamma$ candidates:

- (i) Combinatorial background represented by a two-dimensional quadratic function

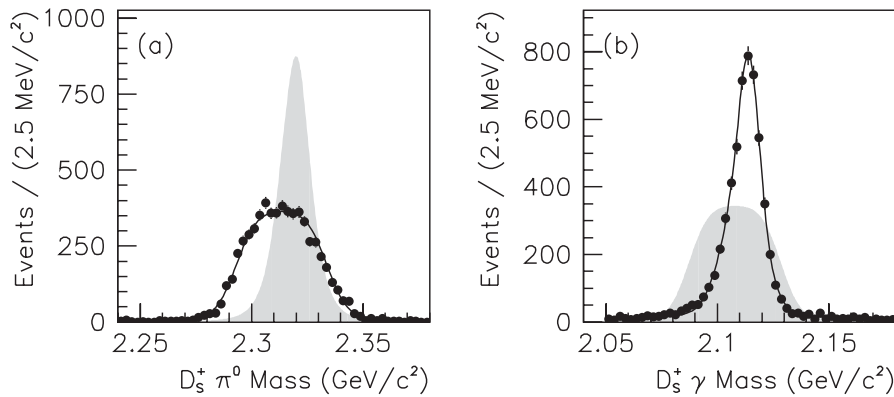


FIG. 21. The reconstructed (a) $D_s^+ \pi^0$ and (b) $D_s^+ \gamma$ invariant mass distributions for the two possible $D_{sJ}(2460)^+$ subresonant decay modes. The distributions from a $D_{sJ}(2460)^+ \rightarrow D_s^*(2112)^+ \pi^0$ MC sample are shown in points. The curves are the fits described in the text. The shaded regions are the shapes assumed for $D_{sJ}(2460)^+ \rightarrow D_{sJ}^*(2317)^+ \gamma$ decay.

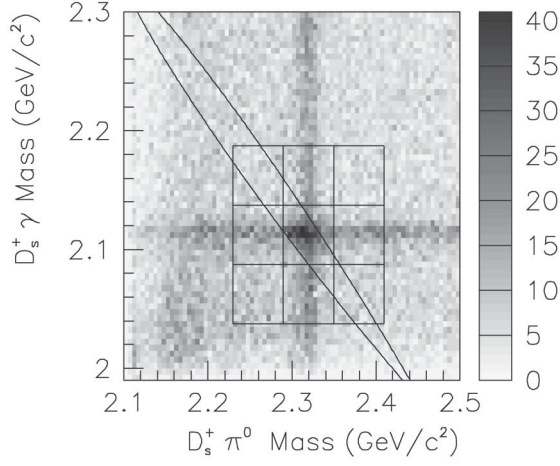


FIG. 22. The $D_s^+ \gamma$ versus $D_s^+ \pi^0$ mass distributions for the $D_s^+ \pi^0 \gamma$ candidates. The horizontal (vertical) band corresponds to background from $D_s^{*}(2112)^+ \rightarrow D_s^+ \gamma$ [$D_{sJ}^{*}(2317)^+ \rightarrow D_s^+ \pi^0$] decay. The excess of candidates near the crossing of these two bands is the $D_{sJ}(2460)^+$ signal. The curve indicates the region of phase space in which the $D_{sJ}(2460)^+$ decay is kinematically restricted. The grid identifies the subsample of candidates used in the likelihood fit shown in Fig. 23.

- (ii) Background from $D_s^{*}(2112)^+ \rightarrow D_s^+ \gamma$ decay combined with unassociated π^0 candidates represented by a $D_s^{*}(2112)^+$ line shape in the $D_s^+ \gamma$ mass and as a linear function in $D_s^+ \pi^0$ mass
- (iii) Background from $D_{sJ}^{*}(2317)^+ \rightarrow D_s^+ \pi^0$ decay combined with unassociated γ candidates represented by a $D_{sJ}^{*}(2317)^+$ line shape in the $D_s^+ \pi^0$ mass and as a linear function in $D_s^+ \gamma$ mass
- (iv) A signal from $D_{sJ}(2460)^+ \rightarrow D_s^{*}(2112)^+ \pi^0$ with $D_s^+ \pi^0$ and $D_s^+ \gamma$ mass distributions represented by the curves in Fig. 21
- (v) A signal from $D_{sJ}(2460)^+ \rightarrow D_{sJ}^{*}(2317)^+ \gamma$ with $D_s^+ \pi^0$ and $D_s^+ \gamma$ mass distributions represented by the gray regions in Fig. 21

The result of this likelihood fit is shown in Fig. 23, divided into the regions delineated by the grid shown in Fig. 22. The fit produces an adequate model of the data in all regions. The result (statistical errors only) is a total yield of 520 ± 50 $D_{sJ}(2460)^+ \rightarrow D_s^+ \pi^0 \gamma$ decays with a fraction of $(2.5 \pm 8.8)\%$ proceeding through the $D_{sJ}^{*}(2317)^+ \gamma$ channel, the former number being somewhat smaller than the yield determined by the $D_s^+ \pi^0 \gamma$ mass fit (Fig. 19),

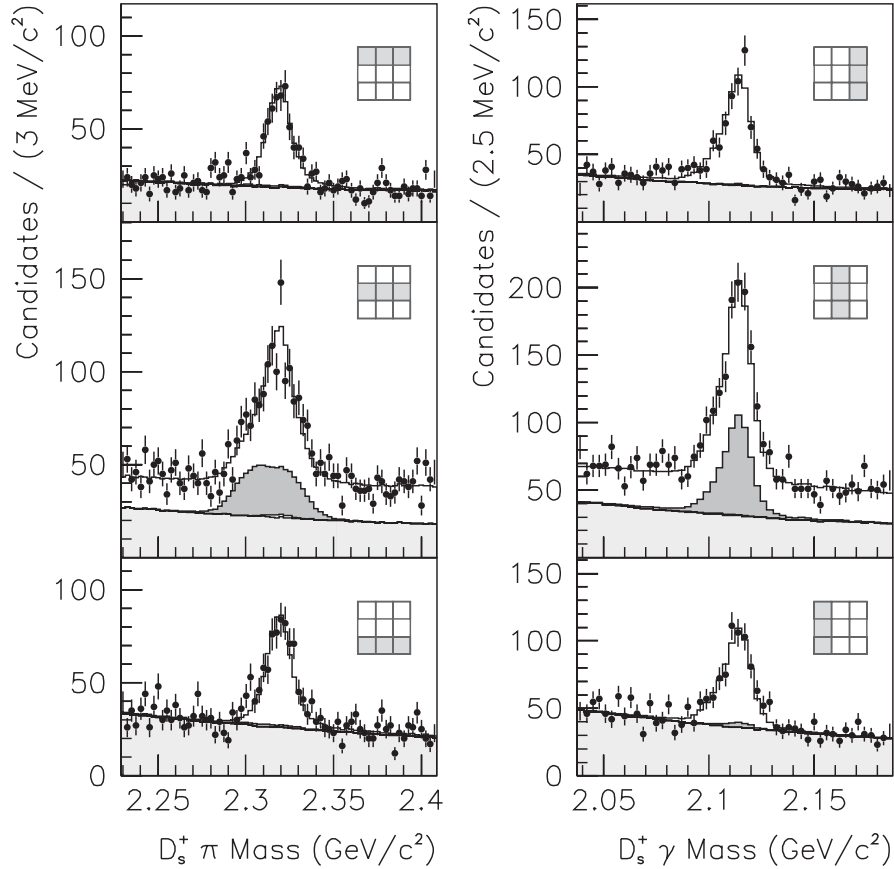


FIG. 23. The $D_s^+ \pi^0$ and $D_s^+ \gamma$ invariant mass distributions for $D_s^+ \pi^0 \gamma$ candidates that fall within the indicated portions of the grid shown in Fig. 22. The histograms represent the results of a likelihood fit. The light gray region corresponds to combinatorial background. The medium gray (dark gray) region represents the fitted fraction of $D_{sJ}(2460)^+ \rightarrow D_s^{*}(2112)^+ \pi^0$ [$D_{sJ}(2460)^+ \rightarrow D_{sJ}^{*}(2317)^+ \gamma$].

though consistent within systematic uncertainties. Based on these results, it appears that the decay $D_{sJ}(2460)^+ \rightarrow D_s^+ \pi^0 \gamma$ can be described successfully as proceeding entirely through the channel $D_s^*(2112)^+ \pi^0$.

The systematic uncertainties listed in Table V can be applied to the above fit results. In combination with the results of the fit to the $D_s^+ \pi^0 \gamma$ mass distribution of Fig. 19, and treating correlated systematic uncertainties in the appropriate fashion, the following yields for the subresonant specific decays are obtained:

$$\begin{aligned} \bar{\sigma}(D_{sJ}(2460)^+ \rightarrow D_s^*(2112)^+ \pi^0) \\ = (41.6 \pm 5.1 \pm 5.0) \text{ fb} \end{aligned}$$

$$\bar{\sigma}(D_{sJ}(2460)^+ \rightarrow D_{sJ}^*(2317)^+ \gamma) = (1.1 \pm 5.1 \pm 5.0) \text{ fb},$$

where the first error is statistical and the second is systematic.

A simple helicity analysis is used to test the J^P assignment of the $D_{sJ}(2460)^+$ meson under the assumption that the decay $D_{sJ}(2460)^+ \rightarrow D_s^+ \pi^0 \gamma$ proceeds entirely through the subresonant mode $D_s^*(2112)^+ \pi^0$. This analysis is performed in terms of the helicity angle ϑ_h , defined as the angle of the γ in the $D_s^*(2112)^+$ center-of-mass frame with respect to the $D_s^*(2112)^+$ direction. Since the $D_s^*(2112)^+$ is a vector particle, the helicity distribution must consist of some combination of the zero helicity distribution H_0 :

$$H_0 = \sin^2 \vartheta_h \quad (17)$$

and the helicity $= \pm 1$ distribution H_1 :

$$H_1 = \frac{1}{2}(1 + \cos^2 \vartheta_h). \quad (18)$$

As listed in Table VI, the expected combination of H_0 and H_1 depends on the assumed $D_{sJ}(2460)^+$ spin and parity.

To measure the helicity distribution, the $D_s^+ \pi^0 \gamma$ candidates are divided into five bins of $\cos \vartheta_h$. The $D_s^+ \pi^0 \gamma$ mass fit of Fig. 19 is repeated for each of these subsamples using p^* -dependent weights inversely proportional to the selection efficiency in order to correct for acceptance. The result is shown in Fig. 24. The integral of the following function is calculated in each $\cos \vartheta_h$ bin:

$$F_h = a_1[(1 - a_2)H_0 + a_2H_1]. \quad (19)$$

TABLE VI. Helicity distributions in the decay $D_{sJ}(2460)^+ \rightarrow D_s^*(2112)^+ \pi^0$ for hypothetical $D_{sJ}(2460)^+$ spin-parity assignments.

J^P	Helicity distribution
0^+	(decay is forbidden)
0^-	H_0
$1^-, 2^+, 3^-, 4^+, \dots$	H_1
$1^+, 2^-, 3^+, 4^-, \dots$	any combination of H_0 and H_1

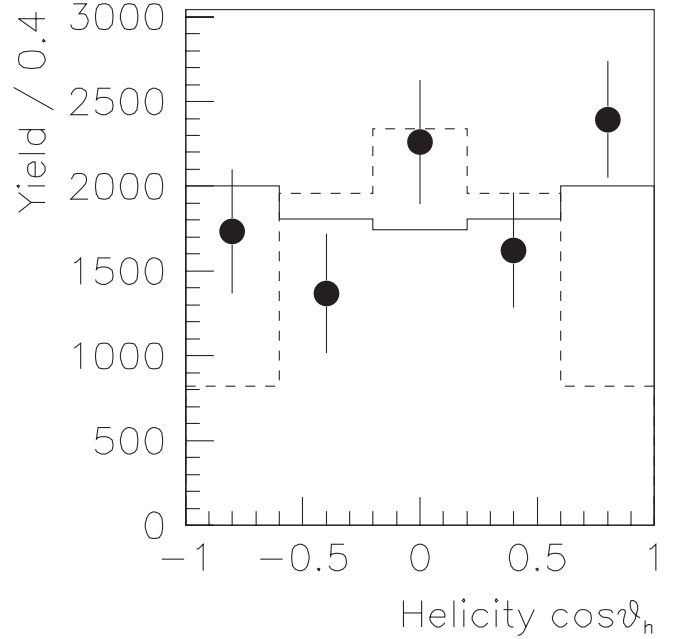


FIG. 24. Efficiency-corrected yields in five $\cos \vartheta_h$ bins for the decay $D_{sJ}(2460)^+ \rightarrow D_s^*(2112)^+ \pi^0$. The solid histogram is the result of a fit to the function described in the text. The dashed histogram is a similar fit with the a_2 parameter fixed to zero.

A χ^2 fit is used to determine the most likely value of a_2 . The result is $a_2 = 0.76 \pm 0.14$ (statistical errors only).

The same procedure can be repeated after each relevant systematic check listed in Table V is performed. The differences in a_2 values so obtained are added in quadrature to estimate the total systematic uncertainty. The final result is

$$a_2 = 0.76 \pm 0.14(\text{stat.}) \pm 0.06(\text{syst}), \quad (20)$$

where $a_2 = 0$ ($a_2 = 1$) corresponds to a $D_{sJ}(2460)^+$ of helicity zero (± 1). This value of a_2 deviates from zero by 5.1 standard deviations, which strongly disfavors the $J^P = 0^-$ interpretation of the $D_{sJ}(2460)^+$ while remaining consistent with a $J = 1$ or higher interpretation of either parity.

XII. THE $D_s^+ \pi^0 \pi^0$ FINAL STATE

The $D_s^+ \pi^0 \pi^0$ final state contains potential contributions from $D_{sJ}(2460)^+ \rightarrow D_s^*(2112)^+ \pi^0$ subresonant decay through the channel $D_s^*(2112)^+ \rightarrow D_s^+ \pi^0$, which has a branching ratio of 5.8% [15]. Since this subresonant mode is more efficiently investigated using the $D_s^+ \pi^0 \gamma$ final state (as discussed in the previous section), it is removed from the $D_s^+ \pi^0 \pi^0$ sample by requiring the $D_s^+ \pi^0$ invariant mass to be greater than 2117.4 MeV/ c^2 for both π^0 candidates. This requirement excludes the edges of the $D_{sJ}^*(2317)^+$ and $D_{sJ}(2460)^+$ phase spaces, as illustrated in Fig. 25. This figure also demonstrates how little phase space is available to the $D_{sJ}^*(2317)^+$ meson in this decay in comparison to the $D_{sJ}(2460)^+$ meson.

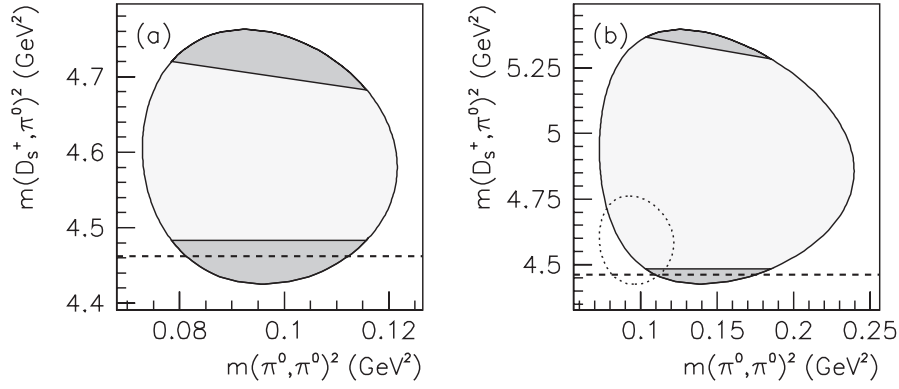


FIG. 25. The Dalitz phase space available to (a) the $D_{sJ}^*(2317)^+$ and (b) the $D_{sJ}(2460)^+$ mesons in the $D_s^+ \pi^0 \pi^0$ final state. The dashed horizontal line corresponds to the $D_s^*(2112)^+$ mass. The dark shaded regions are those parts of the phase space removed by the requirement $m(D_s^+ \pi^0) > 2117.4 \text{ MeV}/c^2$. The dotted curve in (b) is the $D_{sJ}^*(2317)^+$ phase space drawn for comparison.

The invariant mass distribution of the selected $D_s^+ \pi^0 \pi^0$ candidates is shown in Fig. 26. There is no evidence of $D_{sJ}^*(2317)^+$ or $D_{sJ}(2460)^+$ meson decay, nor is there evidence of any structure in the background. The mass distribution is fit using a likelihood function that consists of the smooth background function $C(m)$ [Eq. (6)] and $D_{sJ}^*(2317)^+$ and $D_{sJ}(2460)^+$ meson contributions, the latter two having yields that are allowed to fluctuate to negative values. The shape of the signals is modeled by double Gaussians, the parameters of which are determined by fits to MC samples. The masses of the $D_{sJ}^*(2317)^+$ and $D_{sJ}(2460)^+$ mesons are fixed to values measured in the previous sections.

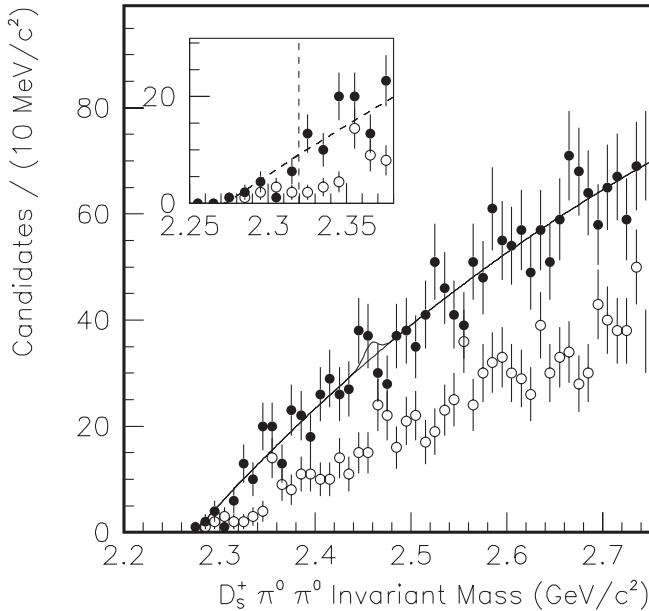


FIG. 26. The invariant mass distribution for (solid points) $D_s^+ \pi^0 \pi^0$ candidates and (open points) the equivalent using the D_s^+ sidebands. The curve represents the likelihood fit described in the text. The inset focuses on the low mass region. The dotted line in the inset indicates the $D_{sJ}^*(2317)^+$ mass.

The result of the likelihood fit is shown in Fig. 26 and produces a $D_{sJ}^*(2317)^+$ [$D_{sJ}(2460)^+$] raw yield of 0.2 ± 3.9 (5 ± 10) (statistical errors only). Efficiency corrections are calculated by applying a $D_s^+ \pi^0 \pi^0$ candidate weight that is inversely proportional to p^* -dependent selection efficiency, calculated from MC samples. This procedure produces corrected $D_{sJ}^*(2317)^+$ and $D_{sJ}(2460)^+$ meson yields of 1900 ± 1600 and 1300 ± 1200 , respectively (statistical errors only).

Various systematic uncertainties are considered. According to the MC simulation, the selection efficiency varies by as much as 20% across the Dalitz plot. Since no specific Dalitz distribution is assumed, this variation is translated directly into a multiplicative systematic uncertainty. An alternate shape $C'_2(m)$ for the background is considered:

$$C'_2(m) = \sqrt{m^2 - a_1^2} (1 + a_2 m + a_3 m^3). \quad (21)$$

A fit with this background increases the raw $D_{sJ}^*(2317)^+$ yield by 0.5 events. Detector resolution and $D_{sJ}^*(2317)^+$ and $D_{sJ}(2460)^+$ meson mass variations have similar effects. The final results are

$$\bar{\sigma}(D_{sJ}^*(2317)^+ \rightarrow D_s^+ \pi^0 \pi^0) = (8.7 \pm 6.9 \pm 5.0) \text{ fb},$$

$$\bar{\sigma}(D_{sJ}(2460)^+ \rightarrow D_s^+ \pi^0 \pi^0) = (5.5 \pm 5.4 \pm 2.4) \text{ fb},$$

where the first error is statistical and the second is systematic.

XIII. THE $D_s^+ \gamma \gamma$ FINAL STATE

It is assumed that there are three possible contributions to the decay of the $D_{sJ}^*(2317)^+$ and $D_{sJ}(2460)^+$ mesons to the $D_s^+ \gamma \gamma$ final state:

- (i) Two body decay to $D_s^+ \pi^0$ followed by $\pi^0 \rightarrow \gamma \gamma$
- (ii) Subresonant decay to $D_s^*(2112)^+ \gamma$ followed by $D_s^*(2112)^+ \rightarrow D_s^+ \gamma$
- (iii) Nonresonant decay directly to $D_s^+ \gamma \gamma$

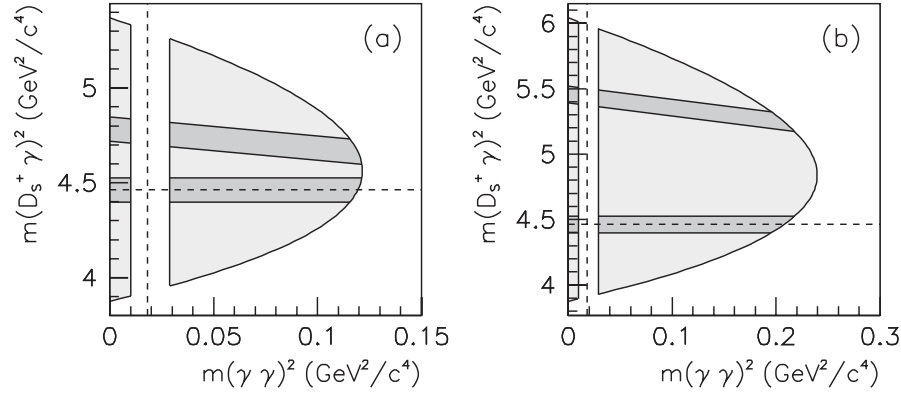


FIG. 27. The Dalitz phase space corresponding to the $D_s^+ \gamma \gamma$ samples for (a) $D_{sJ}^*(2317)^+$ and (b) $D_{sJ}(2460)^+$ mesons. The dark shaded and light shaded regions correspond to the $D_s^*(2112)^+$ and nonresonant samples, respectively. The horizontal (vertical) dashed line indicates the $D_s^*(2112)^+$ (π^0) mass.

The $D_s^+ \pi^0$ final state, already studied in Sec. IX, is removed from the $D_s^+ \gamma \gamma$ sample by the γ selection requirements. Potential background from π^0 mass tails is removed by further requiring the $\gamma \gamma$ invariant mass to be less than 100 MeV/ c^2 or greater than 170 MeV/ c^2 . The remaining two $D_s^+ \gamma \gamma$ contributions are treated by dividing the sample into two portions, one rich in $D_s^*(2112)^+$ decay [referred to as the $D_s^*(2112)^+$ sample], and the remainder (referred to as the nonresonant sample). A $D_s^+ \gamma \gamma$ candidate is placed in the $D_s^*(2112)^+$ sample if either γ produces a $D_s^+ \gamma$ invariant mass within 15 MeV/ c^2 of the PDG value for the $D_s^*(2112)^+$ mass (2112.4 MeV/ c^2) [15].

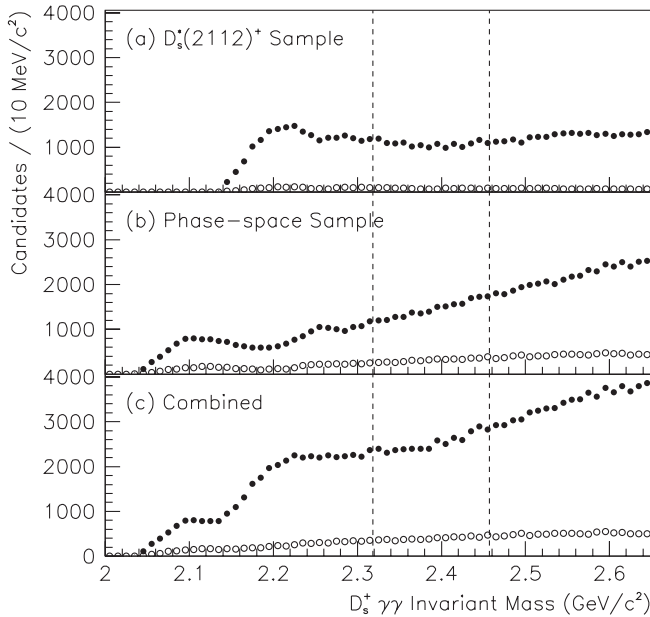


FIG. 28. The $D_s^+ \gamma \gamma$ invariant mass distribution (solid points) for candidates in (a) the $D_s^*(2112)^+$ sample, (b) the nonresonant sample, and (c) either sample. The open points are the corresponding distributions for the D_s^+ sideband. The vertical dashed lines indicate the $D_{sJ}^*(2317)^+$ and $D_{sJ}(2460)^+$ meson masses.

Figure 27 illustrates how the $D_s^+ \gamma \gamma$ candidates are divided in terms of the phase space of $D_{sJ}^*(2317)^+$ and $D_{sJ}(2460)^+$ meson decay. The $D_s^+ \gamma \gamma$ invariant mass distribution of the two samples is shown in Fig. 28. No clear $D_{sJ}^*(2317)^+$ or $D_{sJ}(2460)^+$ signal is observed. The mass distributions contain structure associated both with the π^0 veto requirements and with the $D_s^*(2112)^+$ sample selection requirements. Much of this structure can be avoided by applying likelihood fits in a restricted mass range. Two types of background that produce structure that cannot be so avoided are described below.

Either of the two γ candidates in each $D_s^+ \gamma \gamma$ combination provides two opportunities for the $D_s^+ \gamma \gamma$ combination to be placed into the $D_s^*(2112)^+$ sample. At a specific value of $D_s^+ \gamma \gamma$ invariant mass, however, if one γ candidate falls inside the $D_s^*(2112)^+$ mass window, the other γ is likely to do the same, due to kinematics. This produces a deficit of candidates at this mass in the $D_s^*(2112)^+$ sample along with a corresponding excess of candidates in the nonresonant sample. The $D_s^+ \gamma \gamma$ invariant mass distribution of this excess can be approximated by the triangular shape centered at 2255.9 MeV/ c^2 shown in Fig. 29(a).

The second background source, which only appears in the $D_s^*(2112)^+$ sample, is a reflection from $D_{sJ}(2460)^+ \rightarrow D_s^*(2112)^+ \pi^0$ decay in which one γ particle from the π^0 decay is ignored. This reflection is suppressed but not eliminated by the requirement that each γ candidate not belong to a fiducial π^0 candidate. The MC prediction of the shape of this reflection is shown in Fig. 29(b). The shape is accurately modeled by a quadratic polynomial bounded on two sides and smeared by a double Gaussian.

The unbinned maximum-likelihood fit to the $D_s^+ \gamma \gamma$ mass distribution of the $D_s^*(2112)^+$ sample is performed between masses of 2.22 and 2.70 GeV/ c^2 . This mass distribution has a cusp near a mass of 2.4 GeV/ c^2 that is difficult to describe using a simple polynomial. Instead, the combinatorial background is parameterized using an empirical function $K(m)$ composed of a line and a parabola that intersect at one point. To make the function smooth, a

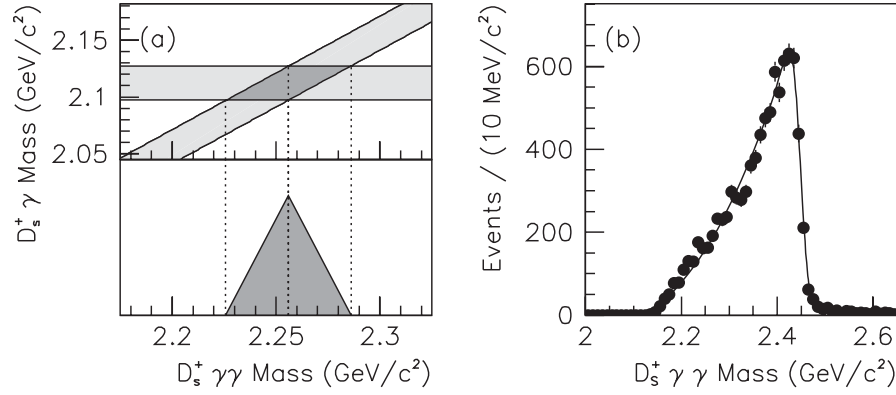


FIG. 29. (a) Shown on top as a function of $D_s^+ \gamma$ and $D_s^+ \gamma \gamma$ masses are the bands corresponding to the $D_s^*(2112)^+$ sample requirement [$D_s^+ \gamma$ mass within 15 MeV/ c^2 of the $D_s^*(2112)^+$ mass] and the effect of this requirement on the other γ candidate. The overlap of the two bands produces the shape shown below. (b) The $D_s^+ \gamma \gamma$ mass distribution of the $D_{sJ}(2460)^+ \rightarrow D_s^*(2112)^+ \pi^0$ reflection from a MC sample. The curve is the fit described in the text.

cubic spline $K_5(m)$ is used near the intersection point ($m = a_1$) to extrapolate between these two polynomials:

$$K(m) = \begin{cases} a_2 + a_3 m & m < a_1 - \delta \\ K_5(m) & |m - a_1| < \delta \\ a_2 + a_4 m + a_5 m^2 & m > a_1 + \delta, \end{cases} \quad (22)$$

where the value $\delta = 20$ MeV/ c^2 is chosen to approximately match the resolution.

The reconstructed mass distributions for the hypothetical decay of $D_{sJ}^*(2317)^+$ and $D_{sJ}(2460)^+$ mesons to $D_s^+ \gamma \gamma$ and $D_s^*(2112)^+ \gamma$ are modeled by the functional form of Eq. (12), the parameters of which are determined by fits to the corresponding MC samples.

The unbinned likelihood fit to the $D_s^+ \gamma \gamma$ mass distribution of the $D_s^*(2112)^+$ sample includes five components:

- (1) $D_{sJ}^*(2317)^+ \rightarrow D_s^*(2112)^+ \gamma$ decay (hypothetical)
- (2) $D_{sJ}(2460)^+ \rightarrow D_s^*(2112)^+ \gamma$ decay (hypothetical)
- (3) A deficit of events of the shape described in Fig. 29(a) but of variable size
- (4) A contribution from the $D_{sJ}(2460)^+ \rightarrow D_s^*(2112)^+ \pi^0$ reflection, of fixed shape based on the fit of Fig. 29(b) and with a yield consistent with the results of Sec. XI

(5) A background described by the function of Eq. (22). The result of applying the fit function on the $D_s^*(2112)^+$ sample is shown in Fig. 30. A raw $D_{sJ}^*(2317)^+$ [$D_{sJ}(2460)^+$] yield of -40 ± 110 (-50 ± 140) is obtained (statistical errors only).

The proximity of the $D_{sJ}(2460)^+ \rightarrow D_s^*(2112)^+ \pi^0$ reflection to potential $D_{sJ}^*(2317)^+$ and $D_{sJ}(2460)^+$ signals coupled with the unknown shape of the combinatorial background leads to large uncertainties in the fit results. For example, if a third-order polynomial is used in place of the function $K(m)$ to describe the smooth background, the $D_{sJ}^*(2317)^+$ and $D_{sJ}(2460)^+$ raw yields increase by 260 and 150 candidates, respectively. Although the result of this fit is a less faithful representation of the mass distribution of the data, as a conservative estimate the entire

difference is quoted as a systematic uncertainty. Other systematic checks performed include a variation of the range in $D_s^+ \gamma \gamma$ mass over which the fit is applied, consideration of uncertainties in detector resolution, and variations of the $D_{sJ}^*(2317)^+$ and $D_{sJ}(2460)^+$ masses and the relative size of the $D_{sJ}(2460)^+ \rightarrow D_s^*(2112)^+ \pi^0$ reflection.

The raw $D_{sJ}^*(2317)^+$ and $D_{sJ}(2460)^+$ yields are corrected for selection efficiency by weighting each $D_s^+ \gamma \gamma$ combination by the inverse of the p^* -dependent selection efficiency, determined using a MC sample. The results for the $D_s^*(2112)^+ \gamma$ final state are

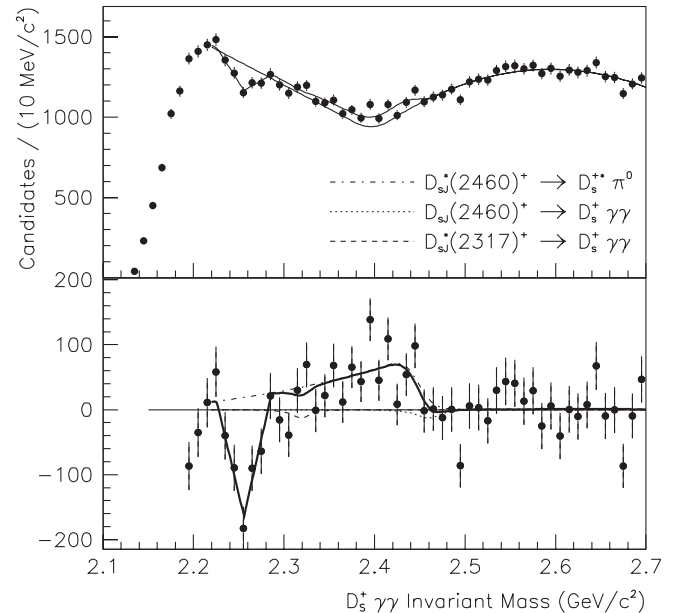


FIG. 30. The $D_s^+ \gamma \gamma$ invariant mass distribution for the $D_s^*(2112)^+$ sample is shown on top. The thick curve is the result of the likelihood fit. The mass distribution after subtracting the portion assigned by the fit to combinatorial background is shown on bottom.

$$\bar{\sigma}(D_{sJ}^*(2317)^+ \rightarrow D_s^*(2112)^+ \gamma) = (-0.5 \pm 3.2 \pm 8.1) \text{ fb},$$

$$\bar{\sigma}(D_{sJ}(2460)^+ \rightarrow D_s^*(2112)^+ \gamma) = (-0.9 \pm 3.5 \pm 4.1) \text{ fb},$$

where the first error is statistical and the second is systematic.

The $D_s^+ \gamma \gamma$ mass distribution of the phase-space sub-sample has a cusp that is more pronounced than in the $D_s^*(2112)^+ \gamma$ sample but at a mass well below the $D_{sJ}^*(2317)^+$ mass. This cusp is avoided by restricting the fit to masses above $2.2 \text{ GeV}/c^2$. In this mass range a simple polynomial is sufficient to describe combinatorial background. The unbinned likelihood fit includes four components:

- (1) $D_{sJ}^*(2317)^+ \rightarrow D_s^+ \gamma \gamma$ decay (hypothetical)
- (2) $D_{sJ}(2460)^+ \rightarrow D_s^+ \gamma \gamma$ decay (hypothetical)
- (3) An excess of events of the shape described in Fig. 29(a) but of variable size
- (4) Combinatorial background represented by a third-order polynomial

The result of applying the fit function on the nonresonant sample is shown in Fig. 31. A raw $D_{sJ}^*(2317)^+$ [$D_{sJ}(2460)^+$] yield of 190 ± 120 (80 ± 160) is obtained (statistical errors only).

As in the $D_s^*(2112)^+$ sample, raw $D_{sJ}^*(2317)^+$ and $D_{sJ}(2460)^+$ yields are corrected for selection efficiency by weighting each $D_s^+ \gamma \gamma$ combination by the inverse of the p^* -dependent selection efficiency. This efficiency was determined using a MC sample that simulated the nonresonant decays of the $D_{sJ}^*(2317)^+$ and $D_{sJ}(2460)^+$ mesons to

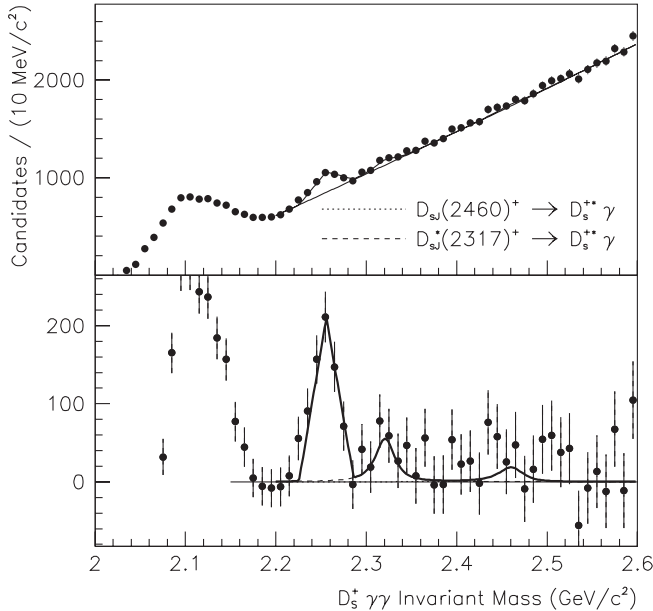


FIG. 31. The $D_s^+ \gamma \gamma$ invariant mass distribution for the nonresonant sample is shown on top. The thick curve is the result of the likelihood fit. The mass distribution after subtracting the portion assigned by the fit to combinatorial background is shown on bottom.

$D_s^+ \gamma \gamma$ using phase space (such that the Dalitz plot was evenly populated). To simulate an alternate decay model, the MC samples were weighted to form a $\cos^2 \vartheta_{D\gamma}$ distribution, where $\vartheta_{D\gamma}$ is the angle between the D_s^+ and each γ in the $D_{sJ}^*(2317)^+$ and $D_{sJ}(2460)^+$ center-of-mass frame. This weighting had the effect of reducing the selection efficiency by 25% and 15% for the $D_{sJ}^*(2317)^+$ and $D_{sJ}(2460)^+$ mesons, respectively.

Other systematic checks include variations in detector resolution, the $D_{sJ}^*(2317)^+$ and $D_{sJ}(2460)^+$ meson masses, and the fit range. The final results for the nonresonant $D_s^+ \gamma \gamma$ final state are

$$\bar{\sigma}(D_{sJ}^*(2317)^+ \rightarrow D_s^+ \gamma \gamma) = (7.4 \pm 4.5 \pm 2.2) \text{ fb},$$

$$\bar{\sigma}(D_{sJ}(2460)^+ \rightarrow D_s^+ \gamma \gamma) = (3.5 \pm 4.3 \pm 1.7) \text{ fb},$$

where the first error is statistical and the second is systematic.

XIV. THE $D_s^+ \pi^\pm$ FINAL STATES

The invariant mass distributions of the $D_s^+ \pi^-$ and $D_s^+ \pi^+$ candidates are shown in Fig. 32 for masses between 2.25 and $2.61 \text{ GeV}/c^2$. No structure is apparent and both distributions can be described adequately by a second-order polynomial. Since no signal is apparent, the remaining task is to place limits on the yield of hypothetical doubly-charged [$D_{sJ}^*(2317)^{++}$] or neutral [$D_{sJ}^*(2317)^0$]

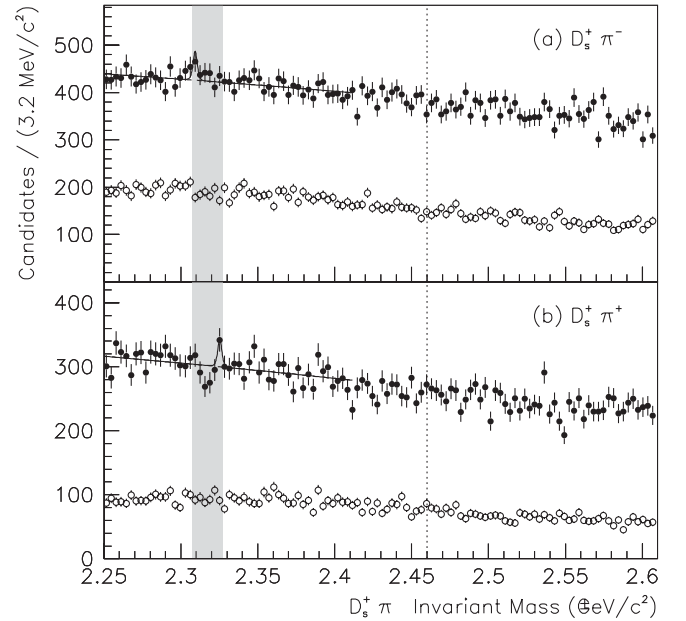


FIG. 32. The invariant mass distributions (solid points) of (a) $D_s^+ \pi^-$ and (b) $D_s^+ \pi^+$ candidates and (open points) the equivalent for the D_s^+ sidebands. The shaded regions indicate the range of assumed $D_{sJ}^*(2317)^{++}$ and $D_{sJ}^*(2317)^0$ masses. The vertical dotted line marks the $D_{sJ}(2460)^+$ mass. The curves are the fits described in the text that produce the largest yield within the shaded region.

partners of the $D_{sJ}^*(2317)^+$ meson. To do so requires a few assumptions:

- (i) The intrinsic width Γ of either the $D_{sJ}^*(2317)^0$ or $D_{sJ}^*(2317)^{++}$ particle is too small to be resolved by the detector.
- (ii) The mass of the $D_{sJ}^*(2317)^0$ or $D_{sJ}^*(2317)^{++}$ particle is within $\pm 10 \text{ MeV}/c^2$ of the $D_{sJ}^*(2317)^+$ mass.

A series of unbinned likelihood fits based on these assumptions are applied to the $D_s^+ \pi^-$ and $D_s^+ \pi^+$ mass distributions. Included in these fits is a $D_{sJ}^*(2317)^0$ or $D_{sJ}^*(2317)^{++}$ signal modeled using a line shape extracted from a fit to a $D_{sJ}^*(2317)^0 \rightarrow D_s^+ \pi^-$ MC sample. According to this fit, the mass resolution is approximately $1.3 \text{ MeV}/c^2$. To avoid potential statistical biases, the mass of each hypothetical particle is fixed at a specific value for each fit. Several such fits are applied with the assumed mass placed between 2307.3 and 2327.3 MeV/c^2 at intervals of $1 \text{ MeV}/c^2$. The fits that produce the largest yields are shown in Fig. 32.

The two final states discussed in this section involve only charged particles and are thus subject to relatively small systematic uncertainties. The largest uncertainty arises from the assumed shape of the background and is estimated by substituting a third-order polynomial for the second-order one. There is also a 1.3% relative uncertainty in the reconstruction efficiency of each π^\pm candidate. The results from the fits that produce the largest yields are

$$\bar{\sigma}(D_{sJ}^*(2317)^0 \rightarrow D_s^+ \pi^-) = (1.07 \pm 0.44 \pm 0.10) \text{ fb},$$

$$\bar{\sigma}(D_{sJ}^*(2317)^{++} \rightarrow D_s^+ \pi^+) = (0.74 \pm 0.37 \pm 0.07) \text{ fb},$$

where the first error is statistical and the second is systematic. These results will be used to calculate upper limits on the cross section.

XV. THE $D_s^+ \pi^+ \pi^-$ FINAL STATE

The invariant mass distribution of the $D_s^+ \pi^+ \pi^-$ candidates is shown in Fig. 33. Clear peaks from $D_{sJ}(2460)^+$ and $D_{s1}(2536)^+$ decay are apparent. The distribution has no additional structure of any statistical significance. To determine the mass and yield of the $D_{sJ}(2460)^+$ meson, and to place limits on $D_{sJ}^*(2317)^+$ decay, an unbinned likelihood fit is applied to the $D_s^+ \pi^+ \pi^-$ mass distribution. This fit includes the following contributions:

- (i) $D_{sJ}^*(2317)^+ \rightarrow D_s^+ \pi^+ \pi^-$ decay (hypothetical)
- (ii) $D_{sJ}(2460)^+ \rightarrow D_s^+ \pi^+ \pi^-$ decay
- (iii) $D_{s1}(2536)^+ \rightarrow D_s^+ \pi^+ \pi^-$ decay
- (iv) A third-order polynomial to describe the background

Each signal decay mode is described by a PDF consisting of three Gaussians with a common mean, the parameters of which are determined using fits to MC samples (generated with $\Gamma = 0.1 \text{ MeV}$). The fits for the $D_{sJ}(2460)^+$ and $D_{s1}(2536)^+$ mesons are shown in Fig. 34 and correspond to mass resolutions of approximately 1.3 and $1.9 \text{ MeV}/c^2$,

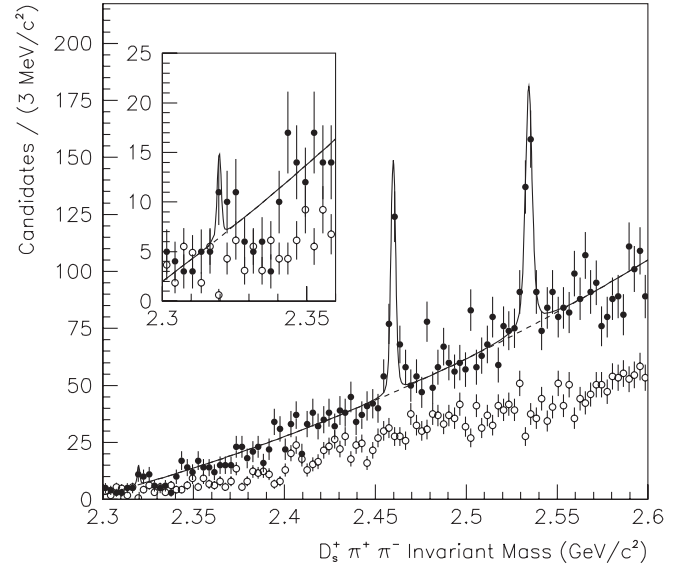


FIG. 33. The invariant mass distribution of (solid points) $D_s^+ \pi^+ \pi^-$ candidates and (open points) the equivalent using the D_s^+ sidebands. The curve is the fit described in the text. The inset focuses on the low mass region. The dotted line in the inset indicates the $D_{sJ}^*(2317)^+$ mass.

respectively. The $D_{sJ}(2460)^+$ and $D_{s1}(2536)^+$ masses are allowed to vary in the fit and the $D_{sJ}^*(2317)^+$ mass is fixed to the value determined in Sec. IX.

The result of the likelihood fit is shown in Fig. 33. A $D_{sJ}(2460)^+$ mass of $(2459.7 \pm 0.2) \text{ MeV}/c^2$ and $D_{s1}(2536)^+$ mass of $(2534.3 \pm 0.3) \text{ MeV}/c^2$ are obtained from raw yields of 123 ± 15 and 193 ± 22 , respectively (statistical errors only). A raw $D_{sJ}^*(2317)^+$ yield of 6 ± 3 is also obtained, consistent with zero.

The uncertainties in the $D_{sJ}(2460)^+$ and $D_{s1}(2536)^+$ masses are summarized in Table VII. The largest uncertainty ($0.6 \text{ MeV}/c^2$) is in the assumed D_s^+ mass. In comparison, uncertainties associated with the likelihood fit, such as the background shape or mass resolution, are relatively small. The remaining uncertainties are attributed to potential momentum biases in the tracking detectors.

Uncertainties in tracking have several sources, discussed in detail as part of a recent measurement of the Λ_c mass from this collaboration [16]. A similar treatment of these uncertainties is reproduced for this analysis. The magnetic field of the BABAR detector is known to high precision, and variations of both the overall strength of the solenoidal field and of magnetization effects of PEP-II beam elements produce no significant variation in measured $D_s^+ \pi^+ \pi^-$ mass. Residual ϕ -dependent momentum tracking biases are also insignificant. The largest uncertainty arises from material inside the tracking volume and the effect of this material on energy-loss corrections. Studies of large samples of Λ and K_S decays suggest that either the amount of material and/or atomic weight composition of the SVT

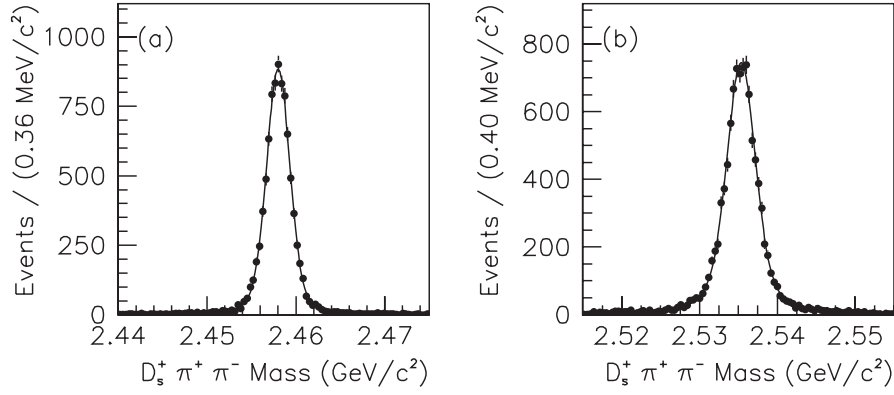


FIG. 34. The invariant mass distributions of MC samples of (a) $D_{sJ}(2460)^+$ and (b) $D_{s1}(2536)^+$ decay to $D_s^+ \pi^+ \pi^-$. The curves are the functions described in the text.

is underestimated by approximately 20%. MC studies are used to estimate the bias introduced by this underestimation. A correction of $0.46 \text{ MeV}/c^2$ and $0.29 \text{ MeV}/c^2$ for the $D_{sJ}(2460)^+$ and $D_{s1}(2536)^+$ masses is calculated based on these studies. The final results are

$$m(D_{sJ}(2460)^+) = (2460.2 \pm 0.2 \pm 0.8) \text{ MeV}/c^2,$$

$$m(D_{s1}(2536)^+) = (2534.6 \pm 0.3 \pm 0.7) \text{ MeV}/c^2,$$

TABLE VII. A summary of systematic uncertainties for the $D_{sJ}(2460)^+$ and $D_{s1}(2536)^+$ masses from the analysis of the $D_s^+ \pi^+ \pi^-$ final state.

Source	Mass uncertainty (MeV/c^2)	
	$D_{sJ}(2460)^+$	$D_{s1}(2536)^+$
D_s^+ mass	0.60	0.60
Signal line shape	0.03	0.01
Background function	0.01	0.01
Solenoid field	0.05	0.08
Magnetization	0.02	<0.01
Energy-loss correction	0.52	0.30
ϕ dependence	0.01	0.01
Quadrature sum	0.80	0.68

TABLE VIII. A summary of systematic uncertainties for the $D_{sJ}(2460)^+$ and $D_{s1}(2536)^+$ yields from the analysis of the $D_s^+ \pi^+ \pi^-$ final state.

Source	Relative yield (%)	
	$D_{sJ}(2460)^+$	$D_{s1}(2536)^+$
Tracking efficiency	2.7	2.7
Signal line shape	2.7	0.3
Background function	6.1	5.6
D_s^+ efficiency	3.9	3.9
$D_s^+ \rightarrow \phi \pi^+$ yield	3.9	3.9
Quadrature sum	9.1	8.3

where the first error is statistical and the second is systematic.

The $D_{sJ}(2460)^+$ and $D_{s1}(2536)^+$ signal PDF used in the likelihood fit of Fig. 19 was based on intrinsic widths of $\Gamma = 0.1 \text{ MeV}$. After applying the same likelihood-integration technique described in Sec. IX for the $D_s^+ \pi^0$ final state, and after considering systematic uncertainties in the background shape and mass reconstruction resolution, the result is a 95% C.L. limit of $\Gamma < 3.5 \text{ MeV}$ and $\Gamma < 2.5 \text{ MeV}$ for the $D_{sJ}(2460)^+$ and $D_{s1}(2536)^+$ mesons.

To estimate a total $D_{sJ}^*(2317)^+$ yield, a weight inversely proportional to the p^* -dependent $D_{sJ}^*(2317)^+$ selection efficiency is applied to each $D_s^+ \pi^+ \pi^-$ combination and the likelihood fit repeated. A similar process is used for the $D_{sJ}(2460)^+$ and $D_{s1}(2536)^+$ yields. The results are yields of 60 ± 40 , 760 ± 110 , and 1210 ± 160 for the $D_{sJ}^*(2317)^+$, $D_{sJ}(2460)^+$, and $D_{s1}(2536)^+$ mesons, respectively, and for $p^* > 3.2 \text{ GeV}/c$ (statistical errors only).

The systematic uncertainties in the $D_{sJ}(2460)^+$ and $D_{s1}(2536)^+$ yields are summarized in Table VIII. The cross section results are

$$\bar{\sigma}(D_{sJ}^*(2317)^+ \rightarrow D_s^+ \pi^+ \pi^-) = (0.3 \pm 0.2 \pm 0.0) \text{ fb},$$

$$\bar{\sigma}(D_{sJ}(2460)^+ \rightarrow D_s^+ \pi^+ \pi^-) = (3.3 \pm 0.5 \pm 0.3) \text{ fb},$$

$$\bar{\sigma}(D_{s1}(2536)^+ \rightarrow D_s^+ \pi^+ \pi^-) = (5.2 \pm 0.7 \pm 0.4) \text{ fb},$$

where the first error is statistical and the second is systematic.

XVI. COMBINED MASS AND WIDTH RESULTS

The mass and width results for the $D_{sJ}^*(2317)^+$, $D_{sJ}(2460)^+$, and $D_{s1}(2536)^+$ mesons are summarized in Table IX. The $D_{sJ}^*(2317)^+$ and $D_{s1}(2536)^+$ mesons are observed in only one decay mode covered by this analysis; those portions of this table are copied unchanged from the respective sections of this paper. The $D_{sJ}(2460)^+$ mass is the average of that obtained from the $D_s^+ \gamma$, $D_s^+ \pi^0 \gamma$, and $D_s^+ \pi^+ \pi^-$ final states, although the latter measurement

TABLE IX. A summary of the combined mass and width results. For the masses, the first quoted uncertainty is statistical and the second is systematic. The limits on the intrinsic width Γ are at 95% C.L.

Particle	Mass (MeV/ c^2)					Γ (MeV)
$D_{sJ}^*(2317)^+$	2319.6	\pm	0.2	\pm	1.4	<3.8
$D_{sJ}^*(2460)^+$	2460.1	\pm	0.2	\pm	0.8	<3.5
$D_{s1}(2536)^+$	2534.6	\pm	0.3	\pm	0.7	<2.5

dominates in the average due to superior systematic uncertainties. This average is calculated using a χ^2 method that properly accounts for correlations among the systematic uncertainties in the three measurements. The limit on the intrinsic $D_{sJ}(2460)^+$ width Γ is taken as the best limit obtained from these three decay modes.

VII. YIELDS AND BRANCHING RATIOS

The 18 decay yields $\bar{\sigma}$ measured in this paper are collected in Table X. As described by Eq. (8), these numbers correspond to total yields for the decay of mesons having a center-of-mass momentum p^* of at least 3.2 GeV/ c to a final state that includes a D_s^+ meson that decayed to $\phi\pi^+$.

TABLE X. A summary of yield results. All cross sections are calculated for $p^* > 3.2$ GeV/ c . The first quoted uncertainty for the central value is statistical and the second is systematic. The limits correspond to 95% C.L.

Decay mode	Central value (fb)			Limit (fb)
$\sigma(D_{sJ}^*(2317)^+)\mathcal{B}(D_{sJ}^*(2317)^+ \rightarrow X)\mathcal{B}(D_s^+ \rightarrow \phi\pi^+)$				
$D_s^+\pi^0$	115.8 ± 2.9	± 8.7	\dots	<15.7
$D_s^+\gamma$	-2.4 ± 2.3	± 8.9	<29.0	<20.6
$D_s^+\pi^0\pi^0$	8.7 ± 6.9	± 5.0	<16.7	<0.6
$D_s^+\gamma\gamma$	7.4 ± 4.5	± 2.2	<16.7	<0.6
$D_s^*(2112)^+\gamma$	-0.5 ± 3.2	± 8.1	<16.7	<0.6
$D_s^+\pi^+\pi^-$	0.3 ± 0.2	± 0.0	<0.6	<0.6
$\sigma(D_{sJ}(2460)^+)\mathcal{B}(D_{sJ}(2460)^+ \rightarrow X)\mathcal{B}(D_s^+ \rightarrow \phi\pi^+)$				
$D_s^+\pi^0$	-1.0 ± 1.4	± 0.1	<1.7	<1.7
$D_s^+\gamma$	14.4 ± 1.0	± 1.4	\dots	\dots
$D_s^+\pi^0\gamma^a$	42.7 ± 3.5	± 4.2	\dots	\dots
$D_s^*(2112)^+\pi^0$	41.6 ± 5.1	± 5.0	\dots	\dots
$D_{sJ}^*(2317)^+\gamma$	1.1 ± 5.1	± 5.0	<15.2	<15.2
$D_s^+\pi^0\pi^0$	5.5 ± 5.4	± 2.4	<28.5	<28.5
$D_s^+\gamma\gamma$	3.5 ± 4.3	± 1.7	<13.2	<13.2
$D_s^*(2112)^+\gamma$	-0.9 ± 3.5	± 4.1	<9.7	<9.7
$D_s^+\pi^+\pi^-$	3.3 ± 0.5	± 0.3	\dots	\dots
$\sigma(D_{sJ}^*(2317)^{++})\mathcal{B}(D_{sJ}^*(2317)^{++} \rightarrow X)\mathcal{B}(D_s^+ \rightarrow \phi\pi^+)$				
$D_s^+\pi^+$	\dots	\dots	<1.5	<1.5
$\sigma(D_{sJ}^*(2317)^0)\mathcal{B}(D_{sJ}^*(2317)^0 \rightarrow X)\mathcal{B}(D_s^+ \rightarrow \phi\pi^+)$				
$D_s^+\pi^-$	\dots	\dots	<2.0	<2.0
$\sigma(D_{s1}(2536)^+)\mathcal{B}(D_{s1}(2536)^+ \rightarrow X)\mathcal{B}(D_s^+ \rightarrow \phi\pi^+)$				
$D_s^+\pi^+\pi^-$	5.2 ± 0.7	± 0.4	\dots	\dots

^aIncludes both $D_s^*(2112)^+\pi^0$ and $D_{sJ}^*(2317)^+\gamma$ channels

A 95% C.L. upper limit is calculated for those yields which are not statistically significant. These limits are calculated using a frequentist approach by determining in each case the hypothetical value of $\bar{\sigma}$ that is 1.96 standard deviations above the measured values. In order to calculate the systematic uncertainty associated with a hypothetical value of $\bar{\sigma}$, those uncertainties that are proportional to the signal yield (such as uncertainties related to selection efficiency) are scaled as appropriate. The results are shown in Table X.

The yields listed in Table X are used to calculate the branching ratios shown in Table XI. For the $D_{sJ}^*(2317)^+$ meson, only one decay mode has been observed; this is used as the denominator when calculating the $D_{sJ}^*(2317)^+$ branching ratios. For the $D_{sJ}(2460)^+$ meson, the $D_s^+\pi^0\gamma$ decay mode [consisting of possible decay through either $D_s^*(2112)^+\pi^0$ or $D_{sJ}^*(2317)^+\gamma$] is chosen for this role. For completeness, the yield from hypothetical $D_{sJ}^*(2317)^{++} \rightarrow D_s^+\pi^+$ and $D_{sJ}^*(2317)^0 \rightarrow D_s^+\pi^-$ decays is compared to $D_{sJ}^*(2317)^+ \rightarrow D_s^+\pi^0$ decay to produce a quantity that is proportional to both the respective branching ratios and production rates.

TABLE XI. A summary of branching ratio results. The first quoted uncertainty for the central value is statistical and the second is systematic. The limits correspond to 95% C.L. For the hypothetical $D_{sJ}^*(2317)^{++}$ and $D_{sJ}^*(2317)^0$ mesons, an unknown additional factor from the ratio of production cross sections is involved. A lower limit is quoted for the $D_{sJ}(2460)^+ \rightarrow D_s^*(2112)^+\pi^0$ results.

Decay mode	Central value			Limit
$\mathcal{B}(D_{sJ}^*(2317)^+ \rightarrow X)/\mathcal{B}(D_{sJ}^*(2317)^+ \rightarrow D_s^+\pi^0)$				
$D_s^+\gamma$	-0.02 ± 0.02	± 0.08	<0.14	<0.14
$D_s^+\pi^0\pi^0$	0.08 ± 0.06	± 0.04	<0.25	<0.25
$D_s^+\gamma\gamma$	0.06 ± 0.04	± 0.02	<0.18	<0.18
$D_s^*(2112)^+\gamma$	0.00 ± 0.03	± 0.07	<0.16	<0.16
$D_s^+\pi^+\pi^-$	0.0023 ± 0.0013	± 0.0002	<0.0050	<0.0050
$\mathcal{B}(D_{sJ}(2460)^+ \rightarrow X)/\mathcal{B}(D_{sJ}(2460)^+ \rightarrow D_s^+\pi^0\gamma)^a$				
$D_s^+\pi^0$	-0.023 ± 0.032	± 0.005	<0.042	<0.042
$D_s^+\gamma$	0.337 ± 0.036	± 0.038	\dots	\dots
$D_s^*(2112)^+\pi^0$	0.97 ± 0.09	± 0.05	>0.75	>0.75
$D_{sJ}^*(2317)^+\gamma$	0.03 ± 0.09	± 0.05	<0.25	<0.25
$D_s^+\pi^0\pi^0$	0.13 ± 0.13	± 0.06	<0.68	<0.68
$D_s^+\gamma\gamma$	0.08 ± 0.10	± 0.04	<0.33	<0.33
$D_s^*(2112)^+\gamma$	-0.02 ± 0.08	± 0.10	<0.24	<0.24
$D_s^+\pi^+\pi^-$	0.077 ± 0.013	± 0.008	\dots	\dots
$\sigma(D_{sJ}^*(2317)^{++})/\sigma(D_{sJ}^*(2317)^+)$				
$\times \mathcal{B}(D_{sJ}^*(2317)^{++} \rightarrow X)/\mathcal{B}(D_{sJ}^*(2317)^+ \rightarrow D_s^+\pi^0)$				
$D_s^+\pi^+$	\dots	\dots	<0.017	<0.017
$\sigma(D_{sJ}^*(2317)^0)/\sigma(D_{sJ}^*(2317)^+)$				
$\times \mathcal{B}(D_{sJ}^*(2317)^0 \rightarrow X)/\mathcal{B}(D_{sJ}^*(2317)^+ \rightarrow D_s^+\pi^0)$				
$D_s^+\pi^-$	\dots	\dots	<0.013	<0.013

^aDenominator includes both $D_s^*(2112)^+\pi^0$ and $D_{sJ}^*(2317)^+\gamma$ channels.

In order to calculate the systematic uncertainty in the branching ratio results, systematic uncertainties common to the nominator and denominator are first discarded. Such common uncertainties include those associated with the $D_s^+ \rightarrow \phi \pi^+$ branching ratio correction and, in some cases, those associated with π^0 and γ reconstruction efficiency.

A 95% C.L. upper limit is calculated for those branching ratios associated with decay modes that lack statistical significance. The method used is similar to the frequentist recipe used for the upper limits on the cross section. The results are included in Table XI.

XVIII. DISCUSSION

The results in this paper confirm previous measurements, with generally higher precision. No new decay modes have been uncovered. Lacking any additional evidence to the contrary, the $J^P = 0^+$ and $J^P = 1^+$ assignments for the $D_{sJ}^*(2317)^+$ and $D_{sJ}(2460)^+$ mesons remain a viable hypothesis. Except, perhaps, for the mass, there is currently no conflict with the interpretation of the $D_{sJ}^*(2317)^+$ and $D_{sJ}(2460)^+$ mesons as the $J^P = 0^+$ and $J^P = 1^+$ p -wave $c\bar{s}$ states, as shown in Fig. 1.

The $D_{sJ}(2460)^+$ meson mass measured in this analysis is an improvement over previous measurements [2–4]. High precision is obtained by using a decay mode that includes only charged particles coupled with a detailed understanding of the performance of the *BABAR* tracking detectors. The determination of the $D_{sJ}^*(2317)^+$ mass remains limited by uncertainties in the EMC energy scale.

No intrinsic width of any statistical significance is observed for either the $D_{sJ}^*(2317)^+$ or $D_{sJ}(2460)^+$ meson. There is sufficient detector resolution in the $D_s^+ \pi^+ \pi^-$ decay mode that better limits for the $D_{sJ}(2460)^+$ meson should be attainable in the future with higher statistics. In contrast, limits on the $D_{sJ}^*(2317)^+$ width are currently limited by systematic uncertainties and will be difficult to improve.

Both the mass and width results for the $D_{s1}(2536)^+$ meson obtained from the decay to $D_s^+ \pi^+ \pi^-$ are consistent with prior measurements [15] and theoretical expectations [5–8].

The analysis of the decay $D_{sJ}(2460)^+ \rightarrow D_s^*(2112)^+ \pi^0$ is complicated by the overlap in kinematics of the hypothetical decay $D_{sJ}(2460)^+ \rightarrow D_{sJ}^*(2317)^+ \gamma$. The analysis presented here applies a likelihood technique to separate these two decay modes and provide a limit on the latter. A previous analysis from Belle [3] of the decay $D_{sJ}(2460)^+ \rightarrow D_s^*(2112)^+ \pi^0$ did not account for such possible contamination. As a consequence, it should be noted, their quoted yield for the decay $D_{sJ}(2460)^+ \rightarrow D_s^*(2112)^+ \pi^0$ should be compared to the $D_{sJ}(2460)^+ \rightarrow D_s^+ \pi^0 \gamma$ result presented here in which both decay channels [$D_{sJ}^*(2317)^+ \gamma$ and $D_s^*(2112)^+ \pi^0$] are included together. Specifically, the Belle measurement of the branching fraction from $e^+e^- \rightarrow c\bar{c}$ production is

$$\begin{aligned} \mathcal{B}(D_{sJ}(2460)^+ \rightarrow D_s^+ \gamma) / \mathcal{B}(D_{sJ}(2460)^+ \rightarrow D_s^*(2112)^+ \pi^0) \\ = 0.55 \pm 0.13(\text{stat.}) \pm 0.08(\text{syst.}) \end{aligned}$$

and can be compared directly to the result of this analysis [$0.337 \pm 0.036(\text{stat.}) \pm 0.038(\text{syst.})$]. The less precise Belle result is somewhat larger, but still compatible within uncertainties. The result presented here is consistent with Belle [$0.38 \pm 0.11(\text{stat.}) \pm 0.04(\text{syst.})$] [12] and *BABAR* [$0.275 \pm 0.045(\text{stat.}) \pm 0.020(\text{syst.})$] [13] measurements from $D_{sJ}(2460)^+$ production in B decay.

The remaining branching ratio results shown in Table XI are generally competitive with the corresponding Belle limits [3]. An exception is the limit on the decay $D_{sJ}^*(2317)^+ \rightarrow D_s^+ \gamma$. The Belle publication, however, does not address the difficulties associated with modeling the $D_{sJ}^*(2317)^+ \rightarrow D_s^+ \pi^0$ reflection (see Fig. 14) which is the source of much of the systematic uncertainty quoted in this analysis.

The searches for the $D_s^+ \pi^0 \pi^0$ and $D_s^+ \gamma \gamma$ decay modes of the $D_{sJ}^*(2317)^+$ and $D_{sJ}(2460)^+$ have been reported in this analysis for the first time. Both final states suffer from large backgrounds. More precise information on these modes will require more advanced analysis techniques, perhaps with the use of B meson decay or some other method of background suppression.

The $D_{sJ}^*(2317)^+$ and $D_{sJ}(2460)^+$ masses are considerably lower than predictions from potential models developed before their discovery. Since the $D_{sJ}^*(2317)^+ / D_{sJ}(2460)^+$ mass splitting is so much larger than that for the $D_{s1}(2536)^+$ and $D_{s2}(2573)^+$ mesons, it would appear that this conflict is intrinsic. Studies from Cahn and Jackson [17] suggest, however, that it is possible with some adjustment to fit the $D_{sJ}^*(2317)^+$ and $D_{sJ}(2460)^+$ into a perturbative model. In any case, given the approximate nature of these models, there is a danger that even large discrepancies can be overstated.

In contrast, according to Bardeen, Eichten, and Hill, models based on chiral symmetry naturally accommodate the large $D_{sJ}^*(2317)^+ / D_{sJ}(2460)^+$ mass splitting [18] when the $D_{sJ}^*(2317)^+$ and $D_{sJ}(2460)^+$ multiplet is treated as a chiral partner of the ground state D_s^+ and $D_s^*(2112)^+$ mesons. Their model provides specific predictions for branching ratios, notably $\mathcal{B}(D_{sJ}(2460)^+ \rightarrow D_s^+ \pi^+ \pi^-) / \mathcal{B}(D_{sJ}(2460)^+ \rightarrow D_s^*(2112)^+ \pi^0) \approx 0.09$ and $\mathcal{B}(D_{sJ}(2460)^+ \rightarrow D_s^+ \gamma) / \mathcal{B}(D_{sJ}(2460)^+ \rightarrow D_s^*(2112)^+ \pi^0) \approx 0.24$, both in good agreement with our measurements of (0.077 ± 0.015) and (0.337 ± 0.052) , respectively. Other branching ratio predictions are $\mathcal{B}(D_{sJ}^*(2317)^+ \rightarrow D_s^*(2112)^+ \gamma) / \mathcal{B}(D_{sJ}^*(2317)^+ \rightarrow D_s^+ \pi^0) \approx 0.08$ and $\mathcal{B}(D_{sJ}(2460)^+ \rightarrow D_{sJ}^*(2317)^+ \gamma) / \mathcal{B}(D_{sJ}(2460)^+ \rightarrow D_s^*(2112)^+ \pi^0) \approx 0.13$. Neither decay is observed by this analysis, but the corresponding upper limits still exceed the predicted branching ratios. This model also predicts a total intrinsic width of 23.2 keV and 38.2 keV for the

$D_{sJ}^*(2317)^+$ and $D_{sJ}(2460)^+$ mesons, respectively, far below the limits measured here.

Perturbative calculations from Godfrey [19] predict branching ratios of 0.19 and 0.55 for the radiative transition decay of the $D_{sJ}^*(2317)^+$ and $D_{sJ}(2460)^+$ to $D_s^*(2112)^+\gamma$. These predictions are not consistent with the results reported here. This discrepancy could be considered evidence that both the $D_{sJ}^*(2317)^+$ and $D_{sJ}(2460)^+$ are not $c\bar{s}$ mesons. These theoretical predictions, however, are plagued with large uncertainties in the partial widths of the isospin-violating $D_{sJ}^*(2317)^+ \rightarrow D_s^+\pi^0$ and $D_{sJ}(2460)^+ \rightarrow D_s^*(2112)^+\pi^0$ decays. In addition, leading-order corrections to the radiative transition partial rates might explain current experimental limits [20]. Nevertheless, the possibility that the $D_{sJ}^*(2317)^+$ and $D_{sJ}(2460)^+$ are some type of new bound state, such as a four-quark DK molecule, should be taken seriously.

The possibility of four-quark states has long been proposed [21,22]. Perhaps the most unambiguous signature of the molecular interpretation of the $D_{sJ}^*(2317)^+$ meson would be the production of neutral and charged partners decaying to $D_s^+\pi^\pm$. For an isospin 1 DK molecule, production of these isospin partners is expected at the same rate as the $D_{sJ}^*(2317)^+$ [9]. This is clearly ruled out by our data. Other molecular interpretations, however, do not have this limitation [9,10], and it may be challenging to rule them all out with the data from the B factories alone.

Finally, now that more precise data on the $D_{sJ}^*(2317)^+$ and $D_{sJ}(2460)^+$ is available, measurements of the other $c\bar{s}$ states have become more important. The measurement of the $D_{s1}(2536)^+$ mass in this analysis will be helpful in further constraining models. With high-statistics samples available from both B -factory experiments, improvements in the parameters of the D_s^+ , $D_s^*(2112)^+$, and $D_{s2}(2573)^+$ mesons should not be neglected and will hopefully follow soon.

XIX. CONCLUSION

An updated analysis of the $D_{sJ}^*(2317)^+$ and $D_{sJ}(2460)^+$ mesons using 232 fb^{-1} of $e^+e^- \rightarrow c\bar{c}$ data is performed. Established signals from the decay $D_{sJ}^*(2317)^+ \rightarrow D_s^+\pi^0$ and $D_{sJ}(2460)^+ \rightarrow D_s^+\pi^0\gamma$, $D_s^+\gamma$, and $D_s^+\pi^+\pi^-$ are confirmed. A detailed analysis of invariant mass distributions of these final states including consideration of the background introduced by reflections of other $c\bar{s}$ decays produces the following mass values:

$$m(D_{sJ}^*(2317)^+) = (2319.6 \pm 0.2 \pm 1.4) \text{ MeV}/c^2,$$

$$m(D_{sJ}(2460)^+) = (2460.1 \pm 0.2 \pm 0.8) \text{ MeV}/c^2,$$

where the first error is statistical and the second systematic. Upper 95% C.L. limits of $\Gamma < 3.8 \text{ MeV}$ and $\Gamma < 3.5 \text{ MeV}$ are calculated for the intrinsic $D_{sJ}^*(2317)^+$ and $D_{sJ}(2460)^+$ widths. All results are consistent with previous measurements.

The following final states are investigated: $D_s^+\pi^0$, $D_s^+\gamma$, $D_s^*(2112)^+\pi^0$, $D_{sJ}^*(2317)^+\gamma$, $D_s^+\pi^0\pi^0$, $D_s^*(2112)^+\gamma$, $D_s^+\gamma\gamma$, $D_s^+\pi^\pm$, and $D_s^+\pi^+\pi^-$. No statistically significant evidence of new decay modes is observed. The following branching ratios are measured:

$$\frac{\mathcal{B}(D_{sJ}(2460)^+ \rightarrow D_s^+\gamma)}{\mathcal{B}(D_{sJ}(2460)^+ \rightarrow D_s^+\pi^0\gamma)} = 0.337 \pm 0.036 \pm 0.038,$$

$$\frac{\mathcal{B}(D_{sJ}(2460)^+ \rightarrow D_s^+\pi^+\pi^-)}{\mathcal{B}(D_{sJ}(2460)^+ \rightarrow D_s^+\pi^0\gamma)} = 0.077 \pm 0.013 \pm 0.008,$$

where the first error is statistical and the second systematic. The data are consistent with the decay $D_{sJ}(2460)^+ \rightarrow D_s^+\pi^0\gamma$ proceeding entirely through $D_s^*(2112)^+\pi^0$.

Since the results presented here are consistent with $J^P = 0^+$ and $J^P = 1^+$ spin-parity assignments for the $D_{sJ}^*(2317)^+$ and $D_{sJ}(2460)^+$ mesons, these two states remain viable candidates for the lowest lying p -wave $c\bar{s}$ mesons. The lack of evidence for some radiative decays, in particular $D_{sJ}^*(2317)^+ \rightarrow D_s^*(2112)^+\gamma$ and $D_{sJ}(2460)^+ \rightarrow D_s^*(2112)^+\gamma$, are in contradiction with this hypothesis according to some calculations, but large theoretical uncertainties remain. No state near the $D_{sJ}^*(2317)^+$ mass is observed decaying to $D_s^+\pi^\pm$. If charged or neutral partners to the $D_{sJ}^*(2317)^+$ exist (as would be expected if the $D_{sJ}^*(2317)^+$ is a four-quark state), some mechanism is required to suppress their production in e^+e^- collisions.

ACKNOWLEDGMENTS

We are grateful for the extraordinary contributions of our PEP-II colleagues in achieving the excellent luminosity and machine conditions that have made this work possible. The success of this project also relies critically on the expertise and dedication of the computing organizations that support *BABAR*. The collaborating institutions wish to thank SLAC for its support and the kind hospitality extended to them. This work is supported by the U.S. Department of Energy and National Science Foundation, the Natural Sciences and Engineering Research Council (Canada), Institute of High Energy Physics (China), the Commissariat à l'Énergie Atomique and Institut National de Physique Nucléaire et de Physique des Particules (France), the Bundesministerium für Bildung und Forschung and Deutsche Forschungsgemeinschaft (Germany), the Istituto Nazionale di Fisica Nucleare (Italy), the Foundation for Fundamental Research on Matter (The Netherlands), the Research Council of Norway, the Ministry of Science and Technology of the Russian Federation, and the Particle Physics and Astronomy Research Council (United Kingdom). Individuals have received support from CONACyT (Mexico), the Marie-Curie Intra European Fellowship program (European Union), the A. P. Sloan Foundation, the Research Corporation, and the Alexander von Humboldt Foundation.

- [1] B. Aubert *et al.* (BABAR Collaboration), Phys. Rev. Lett. **90**, 242001 (2003).
- [2] D. Besson *et al.* (CLEO Collaboration), Phys. Rev. D **68**, 032002 (2003).
- [3] K. Abe *et al.* (Belle Collaboration), Phys. Rev. Lett. **92**, 012002 (2004).
- [4] B. Aubert *et al.* (BABAR Collaboration), Phys. Rev. D **69**, 031101 (2004).
- [5] S. Godfrey and N. Isgur, Phys. Rev. D **32**, 189 (1985).
- [6] S. Godfrey and R. Kokoski, Phys. Rev. D **43**, 1679 (1991).
- [7] N. Isgur and M. B. Wise, Phys. Rev. Lett. **66**, 1130 (1991).
- [8] M. Di Pierro and E. Eichten, Phys. Rev. D **64**, 114004 (2001).
- [9] T. Barnes, F. E. Close, and H. J. Lipkin, Phys. Rev. D **68**, 054006 (2003).
- [10] H. J. Lipkin, Phys. Lett. B **580**, 50 (2004).
- [11] Inclusion of charge conjugate states is implied throughout this paper.
- [12] P. Krokovny *et al.* (Belle Collaboration), Phys. Rev. Lett. **91**, 262002 (2003).
- [13] B. Aubert *et al.* (BABAR Collaboration), Phys. Rev. Lett. **93**, 181801 (2004).
- [14] B. Aubert *et al.* (BABAR Collaboration), Nucl. Instrum. Methods Phys. Res., Sect. A **479**, 1 (2002).
- [15] S. Eidelman *et al.* (Particle Data Group), Phys. Lett. B **592**, 1 (2004).
- [16] B. Aubert *et al.* (BABAR Collaboration), Phys. Rev. D **72**, 052006 (2005).
- [17] R. N. Cahn and J. D. Jackson, Phys. Rev. D **68**, 037502 (2003).
- [18] W. A. Bardeen, E. J. Eichten, and C. T. Hill, Phys. Rev. D **68**, 054024 (2003).
- [19] S. Godfrey, Phys. Lett. B **568**, 254 (2003).
- [20] T. Mehen and R. P. Springer, Phys. Rev. D **70**, 074014 (2004).
- [21] R. L. Jaffe, Phys. Rev. D **15**, 281 (1977).
- [22] H. J. Lipkin, Phys. Lett. B **70**, 113 (1977).