# RESEARCH



# "Decline and uneven recovery from 7 common long-term conditions managed in the Catalan primary care after two pandemic years: an observational retrospective population-based study using primary care electronic health records"

Núria Mora<sup>1</sup>, Francesc Fina<sup>1</sup>, Leonardo Méndez-Boo<sup>1</sup>, Roser Cantenys<sup>1</sup>, Mència Benítez<sup>1,2</sup>, Nemesio Moreno<sup>1</sup>, Elisabet Balló<sup>1</sup>, Eduardo Hermosilla<sup>1,3</sup>, Mireia Fàbregas<sup>1</sup>, Carolina Guiriguet<sup>1,2,4</sup>, Xavier Cos<sup>5,6,7,8</sup>, Sara Rodoreda<sup>5</sup>, Ariadna Mas<sup>5</sup>, Yolanda Lejardi<sup>5</sup>, Ermengol Coma<sup>1\*</sup> and Manuel Medina<sup>1</sup>

# Abstract

**Background** The incidence of chronic diseases during the COVID-19 pandemic has drastically been reduced worldwide due to disruptions in healthcare systems. The aim of our study is to analyse the trends in the incidence of 7 commonly managed primary care chronic diseases during the last 2 years of the COVID-19 pandemic in Catalonia.

**Methods** We performed an observational retrospective population-based study using data from primary care electronic health records from January 2018 to August 2022 (5.1 million people older than 14 years). We divided the study period into two: a pre-pandemic period (before 14 March 2020) and a pandemic period. We performed a segmented regression analysis of daily incidence rates per 100,000 inhabitants of 7 chronic diseases: type 2 diabetes mellitus (T2DM), asthma, chronic obstructive pulmonary disease (COPD), ischemic heart disease (IHD), heart failure (HF), hypertension and hypercholesterolemia. In addition, we compared annual incidence between pandemic years (2020, 2021 and 2022) and 2019. Associated incidence rate ratios (IRR) were also calculated. Finally, we estimated the number of expected diagnoses during the pandemic period using data from 2019 and we compared it with the observed data.

**Results** We analysed 740,820 new chronic diseases' diagnoses. Daily incidence rates of all 7 chronic diseases were drastically interrupted on 14 March 2020, and a general upward trend was observed during the following months. Reductions in 2020 were around 30% for all conditions except COPD which had greater reductions (IRR: 0.58 [95% CI: 0.57 to 0.6]) and HF with lesser drops (IRR: 0.86 [95% CI: 0.84 to 0.88]). Some of the chronic conditions have returned to pre-pandemic diagnosis levels, except asthma, COPD and IHD. The return to pre-pandemic diagnosis levels compensated for the drops in 2020 for T2DM and HF, but not for hypertension which presented an incomplete recovery. We also observed an excess of hypercholesterolemia diagnoses of 8.5% (95%CI: 1.81% to 16.15%).

\*Correspondence: Ermengol Coma ecomaredon@gencat.cat Full list of author information is available at the end of the article



© The Author(s) 2023. **Open Access** This article is licensed under a Creative Commons Attribution 4.0 International License, which permits use, sharing, adaptation, distribution and reproduction in any medium or format, as long as you give appropriate credit to the original author(s) and the source, provide a link to the Creative Commons licence, and indicate if changes were made. The images or other third party material in this article are included in the article's Creative Commons licence, unless indicated otherwise in a credit line to the material. If material is not included in the article's Creative Commons licence and your intended use is not permitted by statutory regulation or exceeds the permitted use, you will need to obtain permission directly from the copyright holder. To view a copy of this licence, visit http://creativecommons.org/licenses/by/4.0/. The Creative Commons Public Domain Dedication waiver (http://creativecommons.org/publicdomain/zero/1.0/) applies to the data made available in this article, unless otherwise stated in a credit line to the data.

**Conclusions** Although primary care has recovered the pre-pandemic diagnosis levels for some chronic diseases, there are still missing diagnoses of asthma, COPD and IHD that should be addressed.

Keywords COVID-19, Electronic health records, Chronic diseases, Primary care, Incidence

#### Background

The COVID-19 pandemic and the public health measures implemented to contain the spread of the SARS-CoV-2 virus have negatively affected all levels of health systems around the world [1-4]. Besides the direct effects of COVID-19 related illnesses, several studies have described disruption in the healthcare of non-COVID patients which included the suspension of screening programmes or some diagnostic procedures, the reduction of prevention, treatment and control of patients with chronic conditions; and a decline in the number of new non-COVID diagnoses, among others [2, 3, 5-13].

The reduction of non-COVID diagnoses has been described in several countries, for both acute and chronic disease [7]. But unlike infectious diseases [14, 15], the drop of chronic disease diagnoses does not usually imply a reduction of the real incidence, but rather a reduction of detected cases, suggesting the incidence of a large number of undetected conditions, untreated diseases and hence potentially increased long-term morbidity and mortality [2, 3, 6, 7, 16, 17]. For instance, in a study performed in Catalonia central area in 2020, the reductions of new diagnoses accounted for 31%, with greater drops during the lockdown in Spain (March—June 2020) [9]. Moreover, in a previous study from the same year, we found a reduction of around 25% on the incidence of patients with type 2 diabetes mellitus [11].

Although reductions of chronic disease diagnoses have been well described [7, 9], the majority of the studies are focussed on trends from 2020 and early 2021, which raises doubts about the long-term impact of the pandemic in chronic disease diagnoses and its evolution thereafter. For instance, a study performed in Madrid (Spain) observed that, after huge declines of several longterm conditions diagnosed in primary care in 2020, a recovery on the number of diagnoses was observed during 2021 for some diseases, while others remained missing [18]. In this way, a previous study of our research group showed that the number of cancer diagnoses performed in primary care had returned to pre-pandemic levels by the end of 2021, although this did not compensate for the drops in 2020 and, therefore, missing diagnoses during the two previous years were not fully recovered [19]. Despite these studies, we have scarce analyses regarding the evolution of other chronic conditions after 2020; and thus it is uncertain whether these drops in the early days of the pandemic have resulted in prolonged underdiagnoses after two years.

The aim of our study is to analyse the trends of registered incidences of several common chronic diseases managed in the Catalan primary care through the analysis of data from primary care electronic health records (EHR), after more than 2 years since the beginning of the COVID-19 pandemic. In addition, we aim to quantify if expected drops in 2020 were compensated during the second year of the pandemic and if the results differed depending on long-term conditions or sociodemographic characteristics.

#### Methods

#### Design and data source

We performed an observational retrospective population-based study using data from the primary care electronic health records (EHR) of the Institut Català de la Salut (Catalan Institute of Health; or ICS, its Catalan initials). ICS, the main primary care provider in Catalonia (Spain), manages around 75% of all primary care practices in the Catalan public health system and gives coverage to approximately 5.8 million people. Its demographic is highly representative of the population of Catalonia in terms of geographical area, age distribution and gender [20]. All primary care professionals in Catalonia use the same EHR known as ECAP. ECAP is a software system that serves as a repository for structured data on diagnoses, clinical variables, prescription data, laboratory test results, visits, diagnostic requests and referrals to other health care specialties.

#### Participants and study period

We included all patients over 14 years of age assigned to a primary care physician (GP) of ICS. In Catalonia, patients younger than this age are visited by paediatricians and are not included in our study. We identify new diagnoses of any of the following long-term conditions registered in the primary care EHR—according to the International Classification of Diseases, 10th Revision, Clinical Modification ICD-10 CM -: type 2 diabetes mellitus (T2DM), asthma, chronic obstructive pulmonary disease (COPD), ischemic heart disease (IHD), heart failure (HF), hypertension or hypercholesterolemia (Table S1 contain the full list of ICD-10 CM codes used in this study). These conditions were selected mostly because they are common chronic diseases managed in primary care for which GP in Catalonia receive reminders and regular feedback within indicators of the Catalan Healthcare Quality Standard [21].

The study period spanned from January 2018 to August 2022. We divided this period into two periods: a pre-pandemic period (from January 2018 to 13 March 2020) and a pandemic period (from 14 March 2020 until the end of the study). The 14<sup>th</sup> of March 2020 was the first day of the state of alarm and lockdown in Spain [22].

#### Variables

The main variable was the number of new chronic disease diagnoses registered in the primary care EHR, which was obtained from the number of individuals diagnosed for the first time with each chronic condition included in our study. Incidence rates per 100,000 inhabitants were calculated by dividing the number of new chronic disease diagnoses by the population size. The population size was extracted monthly from the primary care EHR and it included the number of patients assigned to a GP at the end of each month.

As secondary variables we used age at the time of diagnosis categorised in 5 groups (15–44, 45–59, 60–69, 70–79 and>79 years), sex (men/women), rurality and socioeconomic status. We assessed the socioeconomic status using the validated deprivation index based on census data (MEDEA deprivation index) constructed by the project Mortality and socio-economic and environmental inequalities in small areas of cities in Spain (MEDEA project) [23] We categorised this index into four groups, where first and fourth groups are the least and the most deprived areas, respectively. Rural areas were categorised separately and were defined as areas with less than 10,000 inhabitants and a population density lower than 150 inhabitants/km<sup>2</sup>.

#### Statistical analysis

We analysed daily incidence rates of each chronic disease from January 2018 to August 2022 using a segmented regression analysis approach, expressed as follows: In order to calculate the difference of diagnoses between pandemic years and pre-pandemic years, we compared the accumulated monthly incidence for each year; and we calculated the annual incidence rate for each year. Incidence rate ratios (IRRs) with the 95% confidence interval (95%CI) were used to compare the incidence in the years 2020, 2021 and 2022 to the incidence in 2019. For the comparison between 2022 and 2019, we used 2019 data from the same months of 2022 (January— August) as baseline.

Finally, we considered that there was a "diagnostic compensation" when the overall diagnoses observed of each disease during the pandemic period (from 14 March 2020 to 31 August 2022) was statistically similar to the expected diagnoses. To do that, we calculated the expected diagnoses from the mean daily incidence of 2019, we multiplied this value by the number of days and the population of the pandemic period and, then, we divided it by 100,000. We estimated the expected value and its 95%CI. We also calculated the difference between expected and observed diagnoses. Whenever the 95%CI of the difference between expected and observed crossed 0 it was considered to have achieved diagnostic compensation, while an excess of diagnoses was determined when the 95%CI yielded over 0, and no diagnostic compensation when it remained under 0.

The significance level of all statistical tests is alpha = 0.05.

All analyses were conducted using R, version 3.5.1 [24]

## Results

The baseline characteristics of our population are presented in Table 1. The population over 14 years of age slightly increased since 2018 while other characteristics remained stable during the study period in terms of age, sex and socioeconomic status distribution.

 $Y \sim \beta_0 + \beta_{\text{time}} * time + \beta_{\text{pandemic}} * pandemic + \beta_{\text{time}\_covid} * time\_covid + error$ 

where:

*Y* is the 7-day moving average daily incidence.

*Time* is the number of days between the beginning of the study period and the date of diagnosis.

*Pandemic* is a dummy that takes 1 when *Time* is after 14 March 2020 and 0 otherwise.

*Time\_covid* is the number of days since 14 March 2020.  $\beta$  is the coefficient for the indicated variable.

Overall, 740,820 new chronic diseases' diagnoses were registered in the Catalan primary care EHR: 224,937 hypertension diagnosis, 150,214 hypercholesterolemia, 133,540 T2DM, 65,842 asthma, 62,313 HF, 55,762 COPD and 48,212 IHD. The annual number of chronic diseases were similar in 2018 and 2019 (with the exception of hypercholesterolemia, which slightly increased in 2019). However, in 2020 all diagnoses abruptly dropped. Mean

	2018	2019	2020	2021	2022
Total	4,852,961 (100%)	4,957,155 (100%)	4,991,716 (100%)	5,053,670 (100%)	5,108,878 (100%)
Age					
15–44	2,183,988 (45%)	2,209,398 (44.57%)	2,216,414 (44.4%)	2,204,497 (43.62%)	2,218,929 (43.43%)
45–59	1,267,021 (26.11%)	1,306,846 (26.36%)	1,334,878 (26.74%)	1,370,374 (27.12%)	1,392,801 (27.26%)
60–69	607,066 (12.51%)	622,656 (12.56%)	635,927 (12.74%)	651,006 (12.88%)	660,190 (12.92%)
70–79	450,636 (9.29%)	479,562 (9.67%)	480,311 (9.62%)	489,048 (9.68%)	499,086 (9.77%)
>79 years	346,465 (7.14%)	346,589 (6.99%)	346,467 (6.94%)	346,519 (6.86%)	346,001 (6.77%)
Sex					
Men	2,370,318 (48.84%)	2,421,966 (48.86%)	2,440,227 (48.89%)	2,475,074 (48.98%)	2,499,848 (48.93%)
Women	2,482,643 (51.16%)	2,535,189 (51.14%)	2,551,489 (51.11%)	2,578,991 (51.03%)	2,609,701 (51.08%)
Socioeconomic status					
Rural	1,159,868 (23.9%)	1,173,457 (23.67%)	1,187,011 (23.78%)	1,207,685 (23.9%)	1,222,434 (23.93%)
1st Q (least deprived)	1,080,159 (22.26%)	1,093,771 (22.06%)	1,100,788 (22.05%)	1,115,034 (22.06%)	1,128,103 (22.08%)
2nd Q	753,137 (15.52%)	763,990 (15.41%)	769,916 (15.42%)	778,361 (15.4%)	788,254 (15.43%)
3rd Q	991,232 (20.43%)	1,018,627 (20.55%)	1,024,027 (20.51%)	1,034,914 (20.48%)	1,045,552 (20.47%)
4th Q (most deprived)	868,565 (17.9%)	907,368 (18.3%)	913,508 (18.3%)	918,455 (18.17%)	927,458 (18.15%)

Table 1 Baseline characteristics of the study population by year (2018-2022)

age and percentage of women were similar across all years within each chronic condition but the percentage of rural areas decreased in 2020, 2021 and 2022 in some diagnoses (Supplementary Table S2 and Supplementary Figure S1).

Figure 1 shows the results of the segmented regression analysis. The trends of daily rates for all diseases were drastically interrupted on 14 March 2020 (the first day of the lockdown in Spain). During the subsequent months, we observed a general upward trend, although in some conditions the incidence at the end of the study period was still below the pre-pandemic level. Supplementary Table S3 shows the coefficients of the models for each disease.

Figure 2 shows the monthly-accumulated rates by year of each chronic disease. We observed that the incidence in 2020 decreased for all diseases around March—April 2020. Nevertheless, monthly rates in 2021 and 2022 were hovering at diagnosis level of 2019 or were higher for T2DM, hypertension, HF and hypercholesterolemia. On the other hand, rates of asthma, COPD and IHD remained below 2019 values.

Compared to 2019, the IRR associated with the reductions in 2020 are presented in Table 2 and Figure Supplementary S2. We observed reductions around 30% in asthma, IHD, T2DM, hypertension and hypercholesterolemia; a greater reduction of 42% (IRR: 0.58 [95% CI: 0.57 to 0.6]) in COPD rates and lesser drops in HF (IRR: 0.86 [95% CI: 0.84 to 0.88]). In contrast, in 2021 and 2022, T2DM, hypercholesterolemia, hypertension and HF showed increases in the recorded incidence, with IRR significantly > 1 (Table 2). For instance, in 2021 and 2022, the registered incidence of T2DM increased by 16% and 24%, respectively; and by 34% and 49% in the case of hypercholesterolemia. Conversely, in asthma, COPD and IHD we still observed reductions during 2021 and 2022 although smaller than those from 2020. In particular, COPD presented reductions of 42%, 31% and 15% in 2020, 2021 and 2022, respectively, while asthma diagnoses decreased by 31%, 16% and 7% in the same years.

When we compared the observed diagnoses registered during the pandemic period (from 14 March 2020 until 31 August 2022) with the expected ones in order to determine if the increase in some diagnoses in 2021 and 2022 compensated for the drops, we observed, that after more than two years since the beginning of the pandemic, there was still a reduction of -24% (IC95%: -27.94% to -19.68%) in asthma diagnoses, a reduction of -38.39% (IC95%: -41.94% to -34.37%) in COPD diagnoses, a reduction of -21.25% (95%CI: -25.6% to -16.37%) in IHD and a reduction of -8.53% (IC95%: -13.5% to -2.95%) in hypertension. We estimated that the overall reduction during the whole pandemic period accounted for 14,644, 9,719, 6,264 and 10,926 fewer COPD, asthma, IHD and hypertension diagnoses, respectively. Conversely, a 8.51% (95% CI: 1.81 to 16.15%) excess of registered diagnoses was observed in hypercholesterolemia when compared to the expected. Finally, for T2DM and HF we observed a statistically non-significant difference of -3.81% (95%CI: -9.36% to 2.46%) and 2.88% (95% CI: -2.39% to 8.76%) respectively (Fig. 3 and Supplementary Table S4).

In general, similar findings were observed when we stratified data by age groups, sex and socioeconomic status (Fig. 3 and Supplementary Table S4). However, some



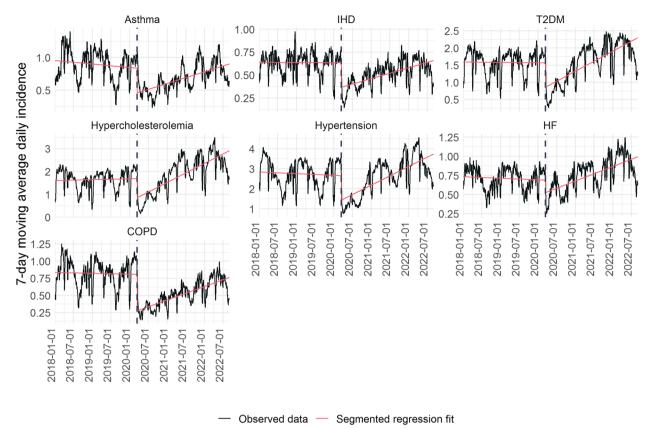


Fig. 1 7-day moving average rates of daily chronic diseases since 2018 in Catalonia

differences were observed in more advanced age groups with an excess of T2DM and hypercholesterolemia diagnoses; and also with an increase of registered diagnoses of HF in more deprived areas and younger people. No difference were observed regarding sex.

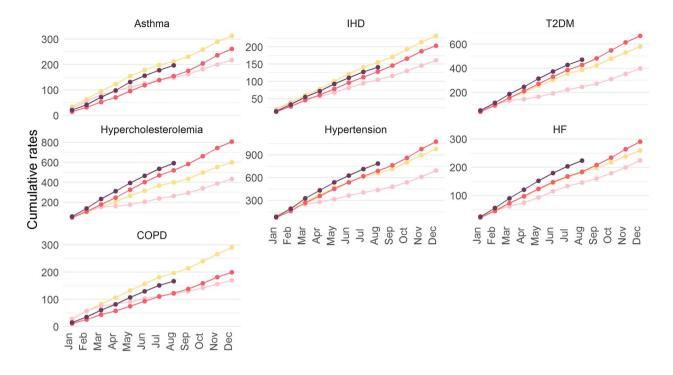
Finally, we estimated the time frame when the compensation for T2DM, HF and hypercholesterolemia occurred by comparing the daily cumulative observed diagnoses during the pandemic period to the daily cumulative expected diagnoses. Compensation for hypercholesterolemia took place at the beginning of November 2021, for HF in mid-December 2021 and for T2DM at the end of April 2022. Excess of hypercholesterolemia diagnoses was observed at the end of May 2022 (Fig. 4 and Supplementary Table S5).

### Discussion

We found important reductions ranging between -14% and -42% in recorded new diagnoses of the main longterm conditions managed in primary care during 2020, but an upward increase in some of them in 2021 and the first eight months of 2022. This situation led to a return to pre-pandemic diagnosis levels (or higher) for some chronic diseases except asthma, COPD and IHD, with incidence rates still below those of 2019. The return to pre-pandemic diagnosis levels compensated for the drops in 2020 regarding T2DM and HF, but not for hypertension, which presented an incomplete recovery. Furthermore, we identified an excess of registered diagnoses of hypercholesterolemia (around 8%) that should raise awareness of a possible overdiagnosis or an increase in the number of clinical analyses due to worsening population health.

Our findings for 2020 are aligned with those found in other studies. Several articles have described substantial drops in the incidence of multiple non-communicable diseases. Reductions were observed both in new diagnoses performed during 2020 and new prescribing associated medications [7, 9, 11, 25]. However, few studies have analysed such prolonged periods as the one presented in this study. For instance, an observational study conducted in Madrid (Spain) found that some of the chronic diseases analysed had returned to expected incidence rates, but without compensation [18]. However, the study period only comprised data spanning as far as mid-2021, while some diagnosis compensation found in our study started at the end of 2021. The Madrid study also found a low level of diagnosis for asthma and COPD, just like the





Year → 2019 → 2020 → 2021 → 2022 Fig. 2 Cumulative rates of monthly chronic diseases registered by year in Catalonia (2019–2022)

Table 2 Annual rates per 100,000 inhabitants of chronic diseases and incidence rate ratios (IRR) compared to 2	2019
----------------------------------------------------------------------------------------------------------------	------

Chronic disease	Year	Rate $\times$ 100,000 2019	Rate $ imes$ 100,000	IRR	95% Cl
Asthma	2020	313.3	216.92	0.69	[0.68—0.71]
	2021	313.3	262.01	0.84	[0.82—0.86]
	2022 <sup>\$</sup>	211.55	197.34	0.93	[0.91—0.96]
Chronic obstructive pulmonary disease	2020	290.05	169.06	0.58	[0.57—0.6]
(COPD)	2021	290.05	199.4	0.69	[0.67—0.71]
	2022 <sup>\$</sup>	195.15	166.51	0.85	[0.83—0.88]
Heart failure (HF)	2020	259.6	223.63	0.86	[0.84—0.88]
	2021	259.6	290.9	1.12	[1.09—1.15]
	2022 <sup>\$</sup>	180.35	223.85	1.24	[1.21—1.28]
Hypercholesterolemia	2020	600.61	432.72	0.72	[0.71—0.73]
	2021	600.61	807.45	1.34	[1.32—1.36]
	2022 <sup>\$</sup>	397.37	591.75	1.49	[1.46—1.52]
Hypertension	2020	977.29	690.78	0.71	[0.7—0.72]
	2021	977.29	1074.13	1.1	[1.09—1.11]
	2022 <sup>\$</sup>	653.84	784.58	1.2	[1.18—1.22]
Ischemic heart disease (IHD)	2020	231.99	160.97	0.69	[0.67—0.71]
	2021	231.99	203.46	0.88	[0.85—0.9]
	2022 <sup>\$</sup>	154.3	141.26	0.92	[0.89—0.95]
Type 2 diabetes mellitus (T2DM)	2020	579.06	396.86	0.69	[0.67—0.7]
	2021	579.06	669.04	1.16	[1.14—1.17]
	2022 <sup>\$</sup>	386.23	470.85	1.22	[1.2—1.24]

<sup>\$</sup> Data until August

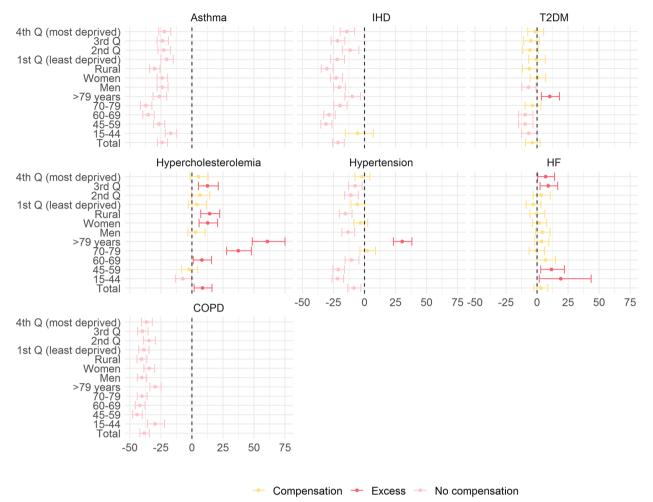


Fig. 3 Percentage of difference between observed and expected chronic diagnoses during the pandemic period in Catalonia. Total and by age groups, sex and socioeconomic status

present study. Finally, a Belgium study reported reductions of most chronic incidence rates during the first COVID-19 wave but a return to pre-pandemic levels at the end of 2020 and beginning of 2021, also without compensation as in the Spanish article[7].

The return to pre-pandemic levels of diagnosis for most of the chronic diseases analysed in our article points to a recovery of primary care activity. In addition, the compensation of the missing diagnoses for T2DM, hypercholesterolemia and HF, suggests a great effort of primary care professionals in order to reduce the harms of the backlogs that the first year of the COVID-19 pandemic caused in several non-COVID conditions. However, the compensation observed is still incomplete in some conditions, although it is possible that some diseases (such as hypertension) will achieve the expected values in the months to come, since the rates of diagnoses registered in 2021 and 2022 are significantly higher than those of the pre-pandemic threshold. In addition, the fact that two or three face-to-face visits are required for the diagnosis of hypertension (unlike hypercholesterolemia and diabetes, which only require a blood test, the request for and result of which can be telematic), may also explain the lower diagnostic recovery from hypertension, since many of the visits continued to be non-face-to-face.

The persisting low level of asthma and COPD diagnoses is very concerning as patients with undiagnosed conditions are unlikely to be receiving systematic monitoring and management, which could lead to increased morbidity and future negative health outcomes. Reduction in asthma exacerbations during COVID-19 was detected and described in other works [6]. Although the continuing low rates of asthma observed in our study could mark a true incidence drop, the most likely explanation for this low number of registered asthma and COPD diagnosis may be the disruptions of diagnostic procedures, enforced by pandemic guidelines that recommended postponing or reducing some procedures that might

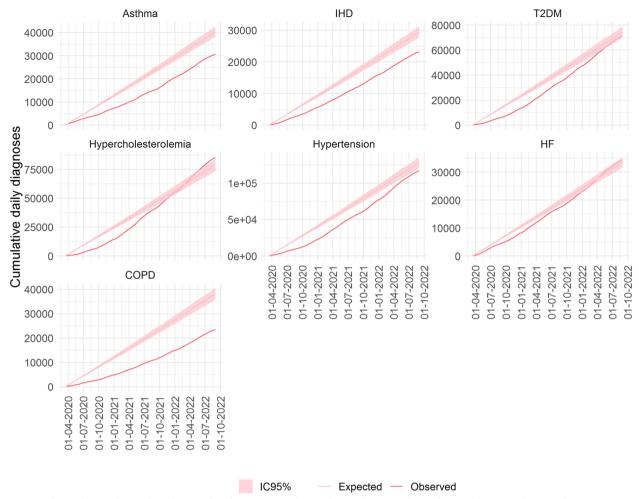


Fig. 4 Daily cumulative observed and expected (with 95%CI) new chronic disease diagnoses during the pandemic period (14 March 2020 to 31 August 2022) in Catalonia

increase respiratory transmission, such as spirometry [3, 18]. Further research should be performed to confirm these findings and to identify possible explanations; and appropriate actions should be taken to revert this situation. Regarding the low levels of IHD new diagnoses, some studies have observed reductions in admissions for stroke or heart attack treatments during the pandemic and therefore they suggest that part of the reduction in prevalence and incidence of some chronic diseases could be related to the harvesting effect due to the high impact of the first COVID-19 wave in terms of mortality [26]. However, a study performed in Catalonia in 2020 estimated a low impact of this effect [9]. Conversely, a UK study found a possible trend towards increased strokes after a year from the beginning of the COVID-19 pandemic [27]. It is crucial to establish the reasons behind these still remaining backlogs in future research.

The 8% excess of hypercholesterolemia diagnoses during the pandemic period should also be analysed in depth in future research. Some studies observed an increase of dyslipidemia and obesity during the pandemic, probably related to the decrease of physical activity during lockdowns, remote working or changes in dietary habits [6]. If the reason for this excess of hypercholesterolemia diagnoses is related to worsening population health, we also should expect excess in T2DM and other chronic conditions in the months to come. In this sense, then, it is possible that the compensation of T2DM diagnoses observed was actually a consequence of a greater real hidden incidence and therefore we would still be missing some diagnoses. It is crucial to unravel the causes associated with these increases in future research. However, as in asthma and COPD, it is unlikely that all the observed excess is merely a consequence of a real increment in the incidence of this condition, but rather a possible overdiagnosis that should be taken into consideration and confirmed. In addition, the most recent vascular risk guidelines favour a pharmacological treatment of dyslipidemia, by proposing very low LDL control targets, which is why the diagnosis of hypercholesterolemia is also favoured [28, 29].

Our study has some limitations. First, as our analysis is based on rates, major changes in the population pyramid could limit our findings. However, the population in Catalonia has remained stable in terms of age, sex and socioeconomic characteristics during the study period, as showed in the Results section. Second, the use of primary care EHR could imply a potential lack of hospital diagnoses and a potential diagnoses inaccuracy as rely on routinely collected data. However, Catalan primary care EHR has been previously validated for research, the chronic diseases chosen for the study are usually diagnosed in primary care and, in Catalonia, there have been some healthcare quality indicators calculated with this data for more than 15 years [21, 30, 31]. Third, the lack of more pre-pandemic years to compare could hide possible previous trends. Finally, some alterations in patients' healthcare seeking behaviour during the COVID19 pandemic could affect the observed trends, although this effect is unlikely to hold throughout 2022.

Despite the limitations, our study also has strengths. Several studies have used the Catalan primary care EHR data to perform useful research in real-world conditions [8, 11, 19, 23, 30-32]. Moreover, our study period lasted for more than two pandemic years and thus it stretches the time frame from the majority of the literature available to date. This long study period allows us to observe not only the decrease of non-COVID conditions but also the recovery and the remaining backlogs and areas to focus on during the following months. In addition, our study includes 7 common long-term conditions managed by primary care professionals that are also included in several quality of care indicators calculated since 2006 and used to monitor these chronic diseases with permanent feedback to GPs [21]. This ensures that in general the coding quality is high. Finally, as ICS manages about three in every four practices in Catalonia, our results may be generalizable and our methods could be introduced in other settings that also use EHR.

#### Conclusions

Our work included long-term data showing different trends of chronic disease, with dramatic reductions at the early stages of the pandemic for all 7 chronic diseases analysed here and subsequent recovery of some of them. While in some cases registered diagnoses had been recovered and compensated for the initial drops that took place in 2020 (showing that primary care quickly adapted and resumed pre-pandemic activity), there is still a shortfall in incidence rates of some conditions that should alert policy makers and public health authorities. Some interventions should be carried out to revert this situation, especially changes in COVID-19 guidelines that are no longer justified considering the current epidemiological situation. In addition, more resources are required in primary care to tackle observed and anticipated workload as part of disease recovery and compensation; and specific strategic planning at the level of primary care organisations may be required. Finally, periodic health data about incidence rates of chronic diseases is needed worldwide to track progress in the recovery of missed diagnoses by strengthening clinical information systems and using EHR to perform this continuing disease surveillance.

#### Abbreviations

95%CI	95% Confidence interval
COPD	Chronic obstructive pulmonary disease
GP	Primary care physician
EHR	Electronic health records
HF	Heart failure
IRR	Incidence rate ratio
ICS	Institut Català de la Salut
IHD	Ischemic heart disease
T2DM	Type 2 diabetes mellitus

#### **Supplementary Information**

The online version contains supplementary material available at https://doi. org/10.1186/s12875-022-01935-0.

Additional file 1: Table S1. ICD-10 CM codes used to identify chronic diseases in the Catalan primary care electronic health records. Table S2. Characteristics of the patients with chronic disease diagnoses by year. Figure S1. Age distribution of chronic diseases diagnoses during the study period. Table S3. Coefficients of the segmented regression model. Figure S2. Incidence rate ratios (IRR) by year. Relative to year 2019. Table S4. Observed and expected diagnoses during the pandemic period (from 14 March to 31 August 2022). Table S5. Date of compensation and excess of diagnoses for each chronic disease. Total and stratified by age groups, sex and socioeconomic status.

#### Acknowledgements

We would like to acknowledge the efforts of all members of the SISAP team. We would also like to thank all the primary care healthcare professionals in Catalonia involved in the management of patients in primary care during these challenging times. To Mireia Pijoan for their English style review of the manuscript.

#### Authors' contributions

All authors contributed to the design of the study, the interpretation of the results, and the review of the manuscript. Ermengol Coma, Roser Cantenys and Mència Benítez conducted bibliographic research. Ermengol Coma, Roser Cantenys, Francesc Fina, Leonardo Méndez-Boo, Eduardo Hermosilla and Núria Mora had access to data. Núria Mora performed the statistical analysis. Ermengol Coma, Núria Mora and Leonardo Méndez-Boo wrote the first draft of the manuscript. All authors critically revised the manuscript. The corresponding author attests that all listed authors meet authorship criteria and that no others meeting the criteria have been omitted. The author(s) read and approved the final manuscript.

#### Funding

The authors neither received, nor will receive, individual or group funding for their work.

#### Availability of data and materials

The datasets used during the current study are available upon reasonable request to the corresponding author.

#### Declarations

#### Ethics approval and consent to participate

This study is part of a project that analyses the impact of COVID-19 pandemic, related control measures and organisational changes on primary care. All analysis and methods of this study have been performed in accordance with the Declaration of Helsinki (last update, Fortaleza, Brazil 2013) and existing relevant guidelines and regulations in Spain. The project was also approved by the Clinical Research Ethics Committee of the IDIAPJGOI (project code: 20/172-PCV), including a waiver for the informed consent of patients taking part in the study. The data extracted from the EHR were fully anonymised. There was no patient or public involvement in this study.

#### **Consent for publication**

Not applicable.

#### **Competing interests**

The authors declare that they have no competing interests.

#### Author details

<sup>1</sup>Primary Care Services Information Systems (SISAP), Institut Català de la Salut (ICS), Gran Via de Les Corts Catalanes, 587, 08007 Barcelona, Spain. <sup>2</sup>Equip d'Atenció Primària de Gòtic, Institut Català de la Salut (ICS), Barcelona, Spain. <sup>3</sup>Institut Universitari d'Investigació en Atenció Primària Jordi Gol (IDIAPJGol), Barcelona, Spain. <sup>4</sup>Universitat de Barcelona, Barcelona, Spain. <sup>5</sup>Direcció Assistencial d'Atenció Primària i a la Comunitat, Institut Català de la Salut (ICS), Barcelona, Spain. <sup>6</sup>DAP\_Cat Research Group, Gerència Territorial Barcelona Ciutat, Institut Català de la Salut, Barcelona, Spain. <sup>7</sup>Universitat Autònoma de Barcelona, Barcelona, Spain. <sup>8</sup>CIBERDEM, ISCIII , Madrid, Spain.

# Received: 12 September 2022 Accepted: 1 December 2022 Published online: 14 January 2023

#### References

- Thornton J. Covid-19: A&E visits in England fall by 25% in week after lockdown. BMJ. 2020;369:m1401. Published 2020 Apr 6. doi:https://doi. org/10.1136/bmj.m1401
- Hacker KA, Briss PA, Richardson L, Wright J, Petersen R. COVID-19 and Chronic Disease: The Impact Now and in the Future. Prev Chronic Dis. 2021;18:E62. https://doi.org/10.5888/pcd18.210086. (Published 2021 Jun 17).
- Chang AY, Cullen MR, Harrington RA, Barry M. The impact of novel coronavirus COVID-19 on noncommunicable disease patients and health systems: a review. J Intern Med. 2021;289(4):450–62. https://doi.org/10. 1111/joim.13184.
- Carr A, Smith JA, Camaradou J, Prieto-Alhambra D. Growing backlog of planned surgery due to covid-19. BMJ. 2021;372:n339. https://doi.org/10. 1136/bmj.n339. (Published 2021 Feb 9).
- Amador M, Matias-Guiu X, Sancho-Pardo G, et al. Impact of the COVID-19 pandemic on the care of cancer patients in Spain. ESMO Open. 2021;6(3):100157. https://doi.org/10.1016/j.esmoop.2021.100157.
- Sabetkish N, Rahmani A. The overall impact of COVID-19 on healthcare during the pandemic: A multidisciplinary point of view. Health Sci Rep. 2021;4(4):e386. https://doi.org/10.1002/hsr2.386. (Published 2021 Oct 1).
- Van den Bulck S, Crèvecoeur J, Aertgeerts B, et al. The impact of the Covid-19 pandemic on the incidence of diseases and the provision of primary care: A registry-based study. PLoS One. 2022;17(7):e0271049. https://doi.org/10.1371/journal.pone.0271049. (Published 2022 Jul 6).
- Coma E, Mora N, Méndez L, et al. Primary care in the time of COVID-19: monitoring the effect of the pandemic and the lockdown measures on 34 quality of care indicators calculated for 288 primary care practices covering about 6 million people in Catalonia. BMC Fam Pract. 2020;21(1):208. https://doi.org/10.1186/s12875-020-01278-8. (Published 2020 Oct 10).
- 9. Pifarré I, Arolas H, Vidal-Alaball J, Gil J, López F, Nicodemo C, Saez M. Missing Diagnoses during the COVID-19 Pandemic: A Year in Review. Int J

Environ Res Public Health. 2021;18(10):5335. https://doi.org/10.3390/ijerp h18105335. (Published 2021 May 17).

- Chudasama YV, Gillies CL, Zaccardi F, et al. Impact of COVID-19 on routine care for chronic diseases: A global survey of views from healthcare professionals. Diabetes Metab Syndr. 2020;14(5):965–7. https://doi.org/10. 1016/j.dsx.2020.06.042.
- Coma E, Miró Q, Medina M, et al. Association between the reduction of face-to-face appointments and the control of patients with type 2 diabetes mellitus during the Covid-19 pandemic in Catalonia. Diabetes Res Clin Pract. 2021;182:109127. https://doi.org/10.1016/j.diabres.2021.109127.
- Lear-Claveras A, Oliván-Blázquez B, Clavería A, Couso-Viana S, Botaya RM. Analysis of Clinical Parameters, Drug Consumption and Use of Health Resources in a Southern European Population with Diabetes That Did Not Contract COVID-19: A Longitudinal Big Data Study. Int J Environ Res Public Health. 2022;19(11):6835. https://doi.org/10.3390/ijerph19116835. (Published 2022 Jun 2).
- Kim Y, Gordon A, Rowerdink K, Herrera Scott L, Chi W. The Impact of the COVID-19 Pandemic on Health Care Utilization Among Insured Individuals With Common Chronic Conditions [published online ahead of print, 2022 Jul 22]. Med Care. 2022;https://doi.org/10.1097/MLR.000000000 001747. doi:https://doi.org/10.1097/MLR.00000000001747
- Chen B, Wang M, Huang X, et al. Changes in Incidence of Notifiable Infectious Diseases in China Under the Prevention and Control Measures of COVID-19. Front Public Health. 2021;9:728768. https://doi.org/10.3389/ fpubh.2021.728768. (Published 2021 Oct 15).
- Kelsie Cassell, Casey M Zipfel, Shweta Bansal, Daniel M. Weinberger. Trends in non-COVID-19 hospitalizations prior to and during the COVID-19 pandemic period, United States, 2017 – 202. medRxiv 2022.04.26.22274301; doi: https://doi.org/10.1101/2022.04.26.22274301
- Williams R, Jenkins DA, Ashcroft DM, et al. Diagnosis of physical and mental health conditions in primary care during the COVID-19 pandemic: a retrospective cohort study. Lancet Public Health. 2020;5(10):e543–50. https://doi.org/10.1016/S2468-2667(20)30201-2.
- Sud A, Torr B, Jones ME, Broggio J, Scott S, Loveday Ch, et al. Effect of delays in the 2-week-wait cancer referral pathway during the COVID-19 pandemic on cancer survival in the UK: a modelling study. The Lancet Oncol. 2020;21(8):1035–44.
- Del Cura-González I, Polentinos-Castro E, Fontán-Vela M, López-Rodríguez JA, Martín-Fernández J. ¿Qué hemos dejado de atender por la COVID-19? Diagnósticos perdidos y seguimientos demorados. Informe SESPAS 2022 [What have we missed because of COVID-19? Missed diagnoses and delayed follow-ups. SESPAS Report 2022]. Gac Sanit. 2022;36 Suppl 1:S36-S43. doi:https://doi.org/10.1016/j.gaceta.2022.03.003
- Mora N, Guiriguet C, Cantenys R, et al. Cancer diagnosis in primary care after second pandemic year in Catalonia: a time-series analysis of primary care electronic health records covering about 5 million people [published online ahead of print, 2022 Jul 21]. Fam Pract. 2022;cmac083.
- Bolíbar B, Fina Avilés F, Morros R, et al. Base de datos SIDIAP: la historia clínica informatizada de Atención Primaria como fuente de información para la investigación epidemiológica [SIDIAP database: electronic clinical records in primary care as a source of information for epidemiologic research]. Med Clin (Barc). 2012;138(14):617–21. https://doi.org/10.1016/j. medcli.2012.01.020.
- Coma E, Ferran M, Méndez L, Iglesias B, Fina F, Medina M. Creation of a synthetic indicator of quality of care as a clinical management standard in primary care. Springerplus. 2013;2(1):51. https://doi.org/10.1186/ 2193-1801-2-51.
- 22. Real Decreto 463/2020, de 14 de marzo, por el que se declara el estado de alarma para la gestión de la situación de crisis sanitaria ocasionada por el COVID-19. Disponible en: https://www.boe.es/eli/es/rd/2020/03/ 14/463
- Garcia-Gil M, Elorza JM, Banque M, et al. Linking of primary care records to census data to study the association between socioeconomic status and cancer incidence in Southern Europe: a nation-wide ecological study. PLoS One. 2014;9(10):e109706 (Published 2014 Oct 20).
- 24. R Core Team. R software: Version 3.5.1. R Found Stat Comput Published Online First: 2018. doi:https://doi.org/10.1007/978-3-540-74686-7
- 25. Carr MJ, Wright AK, Leelarathna L, et al. Impact of COVID-19 restrictions on diabetes health checks and prescribing for people with type 2 diabetes: a UK-wide cohort study involving 618 161 people in

primary care. BMJ Qual Saf. 2022;31(7):503–14. https://doi.org/10.1136/ bmjgs-2021-013613.

- Palmer K, Monaco A, Kivipelto M, et al. The potential long-term impact of the COVID-19 outbreak on patients with non-communicable diseases in Europe: consequences for healthy ageing. Aging Clin Exp Res. 2020;32(7):1189–94. https://doi.org/10.1007/s40520-020-01601-4.
- 27 Reschen ME, Bowen J, Novak A, et al. Impact of the COVID-19 pandemic on emergency department attendances and acute medical admissions. BMC Emerg Med. 2021;21(1):143. https://doi.org/10.1186/s12873-021-00529-w. (Published 2021 Nov 20).
- Mach F, Baigent C, Catapano AL, et al. 2019 ESC/EAS Guidelines for the management of dyslipidaemias: lipid modification to reduce cardiovascular risk [published correction appears in Eur Heart J. 2020 Nov 21;41(44):4255]. Eur Heart J. 2020;41(1):111–188. doi:https://doi.org/10. 1093/eurheartj/ehz455
- Grundy SM, Stone NJ, Bailey AL, et al. 2018 AHA/ACC/AACVPR/AAPA/ ABC/ACPM/ADA/AGS/APhA/ASPC/NLA/PCNA Guideline on the Management of Blood Cholesterol: A Report of the American College of Cardiology/American Heart Association Task Force on Clinical Practice Guidelines [published correction appears in Circulation. 2019 Jun 18;139(25):e1182-e1186]. Circulation. 2019;139(25):e1082-e1143. doi:https://doi.org/10.1161/CIR.00000000000625
- Ramos R, Balló E, Marrugat J, et al. Validity for use in research on vascular diseases of the SIDIAP (Information System for the Development of Research in Primary Care): the EMMA study. Rev Esp Cardiol (Engl Ed). 2012;65(1):29–37. https://doi.org/10.1016/j.recesp.2011.07.017.
- 31 Recalde M, Manzano-Salgado CB, Díaz Y, et al. Validation Of Cancer Diagnoses In Electronic Health Records: Results From The Information System For Research In Primary Care (SIDIAP) In Northeast Spain. Clin Epidemiol. 2019;11:1015–24. https://doi.org/10.2147/CLEP.S225568. (Published 2019 Dec 3).
- 32. Prieto-Alhambra D, Balló E, Coma E, et al. Filling the gaps in the characterization of the clinical management of COVID-19: 30-day hospital admission and fatality rates in a cohort of 118 150 cases diagnosed in outpatient settings in Spain. Int J Epidemiol. 2021;49(6):1930–9.

#### **Publisher's Note**

Springer Nature remains neutral with regard to jurisdictional claims in published maps and institutional affiliations.

#### Ready to submit your research? Choose BMC and benefit from:

- fast, convenient online submission
- thorough peer review by experienced researchers in your field
- rapid publication on acceptance
- support for research data, including large and complex data types
- gold Open Access which fosters wider collaboration and increased citations
- maximum visibility for your research: over 100M website views per year

#### At BMC, research is always in progress.

Learn more biomedcentral.com/submissions

